Postgraduate Certificate Data Mining and Extraction Techniques in Genomic Oncology

> tecn global university

WERE KIT



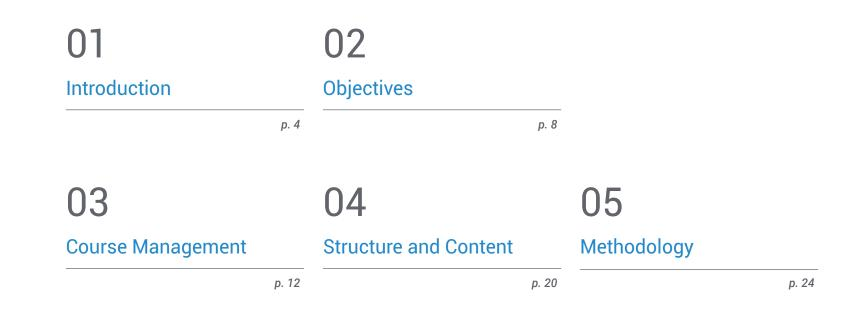
Postgraduate Certificate

Data Mining and Extraction Techniques in Genomic Oncology

- » Modality: online
- » Duration: 12 weeks
- » Certificate: TECH Global University
- » Credits: 13 ECTS
- » Schedule: at your own pace
- » Exams: online

Website: www.techtitute.com/us/medicine/postgraduate-certificate/data-mining-extraction-techniques-genomic-oncology

Index



06

Certificate

р. 32

01 Introduction

The concept of Genomic or Precision Oncology is not entirely new, physicians have been using blood types to tailor transfusions for over a century. What is different today is the rapid growth of genomic data that can be collected quickly and cheaply from the patient, and from the community at large, and the potential to gain insights from sharing that data. Thanks to this Postgraduate Certificate, professionals will be introduced to the study of data-mining and data extraction techniques in genomic oncology.



Continue your studies with us and you will specialize in data-mining and extraction techniques in genomic oncology. You will notice how you advance your career dramatically"

tech 06 | Introduction

The main objective of the program is to familiarize students and disseminate IT expertise, which is already applied in other areas of knowledge, but has a minimal implementation in the medical world, despite the fact that for genomic medicine to become a reality, it is necessary to accurately interpret the huge volume of clinical information currently available and associate it with the biological data generated after a bioinformatics analysis.

While this is a difficult challenge, it will allow the effects of genetic variation and potential therapies to be explored quickly, inexpensively and with greater precision than is currently possible.

Humans are not naturally equipped to perceive and interpret genomic sequences, to understand all the mechanisms, pathways and interactions that take place within a living cell, nor to make medical decisions with tens or hundreds of variables. To move forward, a system with superhuman analytical capabilities is required to simplify the work environment and show the relationships and proximities between variables.

In genomics and biology, it is now recognized that it is better to spend resources on new computational techniques than on pure data collection, something that is possibly the same in medicine and, of course, in oncology.

We have millions of data or publications, but when they are analyzed by physicians or biologists, the conclusions are totally subjective and relative to the available publications or data, which are prioritized arbitrarily. This generates partial knowledge, which is increasingly distanced from the genetic and biological knowledge available and supported by computation, so a giant step in the implementation of precision medicine is to reduce this gap through the massive analysis of available medical and pharmacological information. This **Postgraduate Certificate in Mining and Data Extraction Techniques in Genomic Oncology** contains the most complete and up-to-date scientific program on the market. The most important features include:

- Dozens of case studies presented by experts in Mining and Data Extraction Techniques in Genomic Oncology
- Its graphic, schematic and practical contents are designed to provide scientific and useful information on those disciplines that are essential for professional practice
- Developments in Data Mining and Extraction Techniques in Genomic Oncology
- Practical exercises where self-assessment can be used to improve learning
- An algorithm-based interactive learning system for decision-making in the clinical situations presented throughout the course
- A special emphasis on evidence-based medicine and research methodologies in Mining and Extraction Techniques in Genomic Oncology
- Theoretical lessons, questions to the expert, debate forums on controversial topics, and individual reflection assignments
- Content that is accessible from any fixed or portable device with an internet connection



Update your knowledge through the program in Mining and Data Extraction Techniques in Genomic Oncology"

Introduction | 07 tech

66

This Postgraduate Certificate may be the best investment you can make when selecting a refresher program, for two reasons: in addition to updating your knowledge in Mining and Extraction Techniques in Genomic Oncology, you will obtain a qualification from TECH Global University"

Its teaching staff includes professionals belonging to the field of Mining and Data Extraction Techniques in Genomic Oncology, who bring to this program the experience of their work, as well as recognized specialists belonging to reference societies and universities.

The multimedia content, developed with the latest educational technology, will provide the professional with situated and contextual learning, i.e., a simulated environment that will provide an immersive program designed to learn in real situations.

This program is designed around Problem-Based Learning, whereby the physician must try to solve the different situations that arise during the Postgraduate Certificate. For this, the doctor will be assisted by a novel interactive video system developed by recognized experts in Mining and Extraction Techniques in Genomic Oncology with extensive teaching experience.

Increase your confidence in decision-making by updating your knowledge through this program.

Take the opportunity to learn about the latest advances in Data Mining and Data Extraction Techniques in Genomic Oncology and improve the care of your patients.

02 **Objectives**

The Postgraduate Certificate in Mining and Data Extraction Techniques in Genomic Oncology is aimed at facilitating the performance of the physician dedicated to the treatment of oncological pathology, in which it is necessary to accurately interpret the huge volume of clinical information currently available and associate it with the biological data generated after a bioinformatics analysis.

10

This program will provide you with the skills to carry out your medical praxis with confidence and will help you to grow both personally and professionally"

tech 10 | Objectives



• Be able to accurately interpret the volume of clinical information currently available and associated with the biological data generated after a bioinformatic analysis



"Make the most of this opportunity to learn about the latest advances in this subject to apply it to your daily practice"



Objectives | 11 tech





Specific Objectives

- Learn how data-mining allows us to find patterns and regularities in databases
- Learn to apply the principles of data mining to the analysis of large complex datasets (Big Data), including those in very large databases or on web pages
- Explore, analyze and leverage data and convert it into useful and valuable information for clinical practice
- Understand how most scientific data appear in documents such as web pages and PDF files that are difficult to process for further analysis, however, using scraping techniques they can be used to
- Access to many data sources through the web for the implementation of precision medicine by allowing massive extraction of information

03 Course Management

The program's teaching staff includes leading specialists in Mining and Extraction Techniques in Genomic Oncology and other related fields, who bring their years of professional experience to this program. Additionally, other recognized specialists participate in its design and preparation, which means that the program is developed in an interdisciplinary manner.

GG Le la

Learn from leading professionals, the latest advances in procedures in the field of Data Mining and Extraction Techniques in Genomic Oncology"

tech 14 | Course Management


Management



Dr. Oruezábal Moreno, Mauro Javier

- Head of the medical Oncology Service at La Paz University Hospital since 2017
- Research Visitors at University of Southampton
- Master's Degree in Bioinformatics and Biostatistics UOC-UB
- Master's Degree in Bioinformatics Analysis, Pablo de Olavide University
- Doctor of Medicine from the Complutense University of Madrid. Outstanding Cum Laude Qualification
- Member of the Spanish Society of Medical Oncology and GECP Group (Spanish Group of Lung Cancer)
- Specialist in Medical Oncology, University Hospital San Carlos of Madrid
- Degree in Medicine and Surgery, Navarra University

Course Management | 15 tech



Dr. Krallinger, Martin

- Head of the text mining unit at the Spanish National Cancer Research Center (CNIO)
- He has completed the selection process for the position of head of the text mining unit at the Barcelona Supercomputing Center (BSC)
- Expert in the field of biomedical and clinical text mining and linguistic technologies.
- Expert in specific text mining applications for drug safety, molecular systems biology and oncology
- Participated in the implementation and evaluation of biomedical named entity recognition components, information extraction systems, semantic indexing of large datasets of heterogeneous document types.
- Participated in the development of the first biomedical text annotation meta-server (biocreative metaserver BCMS) and the BeCalm metaserver
- Organizer of BioCreative community evaluation challenges for the evaluation of natural language processing tools and has participated in the organization of biomedical text mining tasks in various international community challenges, including lberEval and CLEF

tech 16 | Course Management

Professors

D. Alberich Martí, Ricardo

- Full university professor of Mathematics, Sciences and Computing (Director)
- Computer Science and Artificial Intelligence University of the Balearic Islands

Ms. Álvarez Cubero, María Jesús

• Professor of the Department of Biochemistry III and Immunology, University of Granada

D. Andrés León, Eduardo

- Head of the Bioinformatics Unit at the Institute of Parasitology and Biomedicine "Lopez-Neyra" - CSIC
- Degree in Biology and Molecular Biology, Universidad Autónoma de Madrid

Ms. Astudillo González, Aurora

- Anatomic Pathology Service
- Associate Professor at the University of Oviedo linked to the Central University Hospital of Asturias. Scientific Director of the Principality of Asturias Biobank

Ms. Burón Fernández, María del Rosario

• Internal Medicine Department, Infanta Cristina University Hospital

Mr. Carmona Bayonas, Alberto

Medical Oncology Service, Morales Meseguer General University Hospital

Ms. Ciruelos, Eva Maria

- MD, PhD. D. Medical Oncology Service, 12 de Octubre University Hospital, Madrid
- HM CIOCC, Madrid

Mr Galiana, Enrique de Andrés

Mathematics Department, University of Oviedo

Mr. De la Haba Rodríguez, Juan

 Medical Oncology Department, University of Cordoba, Reina Sofia University Hospital, University of Cordoba

Mr. Fernández Martínez, Juan Luis

• Director of the Inverse Problems, Optimization and Machine Learning Group, Department of Mathematics. University of Oviedo

Ms. Figueroa, Angelica

- Institute of Biomedical Research A Coruña (INIBIC)
- Research Group Leader, Epithelial Plasticity and Metástasis

Ms. García Casado, Zaida

• Laboratory of Molecular Biology Valencian Institute of Oncology Foundation

Mr. GarcíaFoncillas, Jesús

• Jiménez Diaz, Foundation Medical Oncology Service

Mr. Gomila Salas, Juan Gabriel

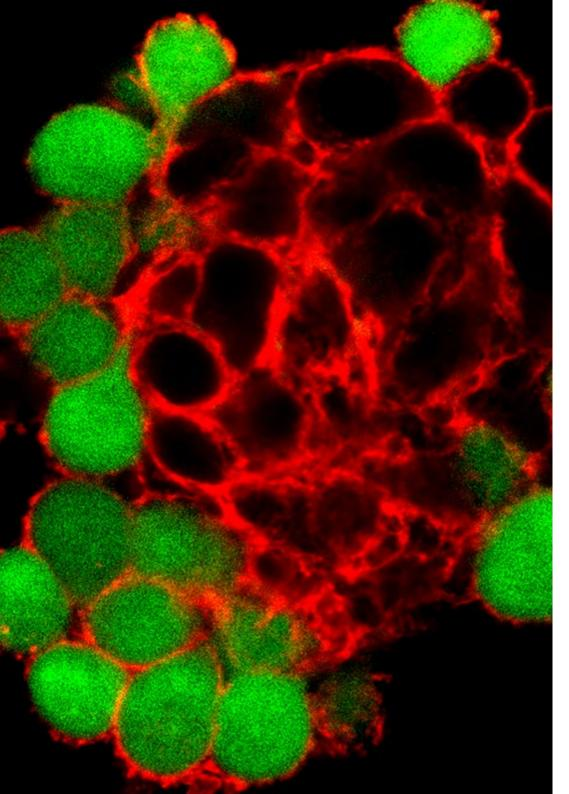
• University Professor Mathematical Sciences and Computer Science and Artificial Intelligence, University of the Balearic Islands

Mr. González Gomáriz, José

IdiSNA (Institute for Health Research of Navarra) Researcher in Training

Mr. Hoyos Simón, Sergio

Medical Oncology Service at Rey Juan Carlos University Hospital



Course Management | 17 tech

Mr. Intxaurrondo, Ander

- Life Sciences-Text Mining
- Barcelona Supercomputing Center

Ms. Jiménez-Fonseca, Paula

 Coordinator of the Digestive and Endocrine Tumors Section Medical Oncology. Asturias Central University Hospital

Ms. Lage Alfranca, Yolanda

• Jiménez Diaz, Foundation Medical Oncology Service

Mr. López Guerrero, José Antonio

• Medical Oncology Service, Valencian Institute of Oncology

Mr. López López, Rafael

- Head of the Medical Oncology Department
- Santiago de Compostela University Hospital Complex
- Translational Medical Oncology Group Health Research Institute

Mr. Martínez González, Luis Javier

- According to the precepts laid down by Camper Genomics Unit
- Pfizer center University of Granada Andalucía Government Center for Genomics and Oncology Research
- Pfizer University of Granada Andalucía Government Centre for Genomics and Oncological Research (GENYO)

tech 18 | Course Management

Ms. Martínez Iglesias, Olaia

- Institute of Biomedical Research A Coruña (INIBIC)
- Research Group Leader, Epithelial Plasticity and Metástasis

Mr. Paramio Gonzalez, Jesús María

- CIEMAT Molecular Oncology Unit
- 12 de Octubre Research Institute of Madrid

Mr. Pascual Martínez, Tomás

- Barcelona Clinical Hospital
- Translational Genomics and Targeted Therapeutics in Solid Tumours Lab (IDIBAPS)

Ms. Pérez Gutiérrez, Ana María

- Student on the Master's Degree in the Clinical Bioinformatics Department of the Progress and Health Foundation, FPS, Virgen del Rocío Hospital, Seville
- PhD student in Biomedicine, UGR

Ms. Ribalta, Teresa

- MD, PhD. Chief, Anatomic Pathology Service, Hospital Sant Joan de Déu, Biobank
- Consultor, Anatomic Pathology Service, Hospital Clínic
- Professor of Pathology, Universitat de Barcelona

Mr. Sánchez Rubio, Javier

Pharmacy Department, Getafe University Hospital



Course Management | 19 tech

Mr. Olivas Varela, José Ángel

 Deputy Director, Department of Information Technologies and Systems, Higher School of Computer Science

Torres, Arnau Mir

• Full university Professor of Mathematical Sciences and Computer Science and Artificial Intelligence , University of the Balearic Islands

Soares, Felipe

- Artificial Intelligence and Machine Learning Engineer at Apple
- Text Mining Research Engineer at the National Supercomputing Center in Barcelona

Mr. Rueda Fernández, Daniel

• Research Unit of the 12 de Octubre University Hospital, Madrid

Segura Ruiz, Víctor

CIMA University of Navarra (Bioinformatics Platform) Unit Director

Vázquez García, Miguel

- Genome Informatics Group Leader
- Barcelona Supercomputing Center

Mr. Velastegui Ordoñez, Alejandro

Medical Oncology Department,

04 Structure and Content

4/0.1

The structure of the contents has been designed by a team of professionals from the best hospitals and universities in the country, who are aware of the relevance of up-to-date specialization to be able to intervene in the diagnosis and treatment of oncological pathologies, and are committed to quality teaching through new educational technologies.

GG This Extra

This Postgraduate Certificate in Mining and Extraction Techniques in Genomic Oncology contains the most complete and up-to-date scientific program on the market"

tech 22 | Structure and Content

Module 1. Data Mining Applied to Genomics

- 1.1. Introduction
- 1.2. Initiation to Variables
- 1.3. Text Cleaning and Conditioning
- 1.4. Generating the Word Matrix
 - 1.4.1. Creating the TDM Word Matrix
 - 1.4.2. Visualizations on the TDM Word Matrix
- 1.5. Description of the Word Matrix
 - 1.5.1. Graphic Representation of the Frequencies
 - 1.5.2. Creating a Word Cloud
- 1.6. Creating a Data Frame for K-NN
- 1.7. Creating a Classification Model
- 1.8. Validating a Classification Model
- 1.9. Guided Practical Exercise on Data Mining in Cancer Genomics

Module 2. Techniques for Extracting Genomic Data

- 2.1. Introduction to "Scraping Data"
- 2.2. Importing Spreadsheet Data Files Stored Online
- 2.3. Scraping HTML Text
- 2.4. Scraping Data from an HTML Table
- 2.5. Using APIs for Data Scraping
- 2.6. Extracting Relevant Information
- 2.7. Using the Rvest Package of R
- 2.8. Obtaining Data Distributed Over Multiple Pages
- 2.9. Extracting Genomic Data from the "My Cancer Genome" Platform
- 2.10. Extracting Information on Genes from the HGNC HUGO Gene Nomenclature Committee Database
- 2.11. Extracting Pharmacological Data from the "OncoKG" (Precision Oncology Knowledge Base) Database





Structure and Content | 23 tech

66

Take the opportunity and take the step to get up to date on the latest developments in Data Mining and Data Extraction Techniques in Genomic Oncology"

05 **Methodology**

This academic program offers students a different way of learning. Our methodology uses a cyclical learning approach: **Relearning.**

This teaching system is used, for example, in the most prestigious medical schools in the world, and major publications such as the **New England Journal of Medicine** have considered it to be one of the most effective.



Discover Relearning, a system that abandons conventional linear learning, to take you through cyclical teaching systems: a way of learning that has proven to be extremely effective, especially in subjects that require memorization"

tech 26 | Methodology

At TECH we use the Case Method

What should a professional do in a given situation? Throughout the program, students will face multiple simulated clinical cases, based on real patients, in which they will have to do research, establish hypotheses, and ultimately resolve the situation. There is an abundance of scientific evidence on the effectiveness of the method. Specialists learn better, faster, and more sustainably over time.

With TECH you will experience a way of learning that is shaking the foundations of traditional universities around the world.



According to Dr. Gérvas, the clinical case is the annotated presentation of a patient, or group of patients, which becomes a "case", an example or model that illustrates some peculiar clinical component, either because of its teaching power or because of its uniqueness or rarity. It is essential that the case is based on current professional life, trying to recreate the real conditions in the physician's professional practice.

Did you know that this method was developed in 1912, at Harvard, for law students? The case method consisted of presenting students with real-life, complex situations for them to make decisions and justify their decisions on how to solve them. In 1924, Harvard adopted it as a standard teaching method"

The effectiveness of the method is justified by four fundamental achievements:

1. Students who follow this method not only achieve the assimilation of concepts, but also a development of their mental capacity, through exercises that evaluate real situations and the application of knowledge.

2. Learning is solidly translated into practical skills that allow the student to better integrate into the real world.

- 3. Ideas and concepts are understood more efficiently, given that the example situations are based on real-life.
- 4. Students like to feel that the effort they put into their studies is worthwhile. This then translates into a greater interest in learning and more time dedicated to working on the course.



tech 28 | Methodology

Relearning Methodology

At TECH we enhance the case method with the best 100% online teaching methodology available: Relearning.

This university is the first in the world to combine the study of clinical cases with a 100% online learning system based on repetition, combining a minimum of 8 different elements in each lesson, a real revolution with respect to the mere study and analysis of cases.

Professionals will learn through real cases and by resolving complex situations in simulated learning environments. These simulations are developed using state-of-the-art software to facilitate immersive learning.



Methodology | 29 tech

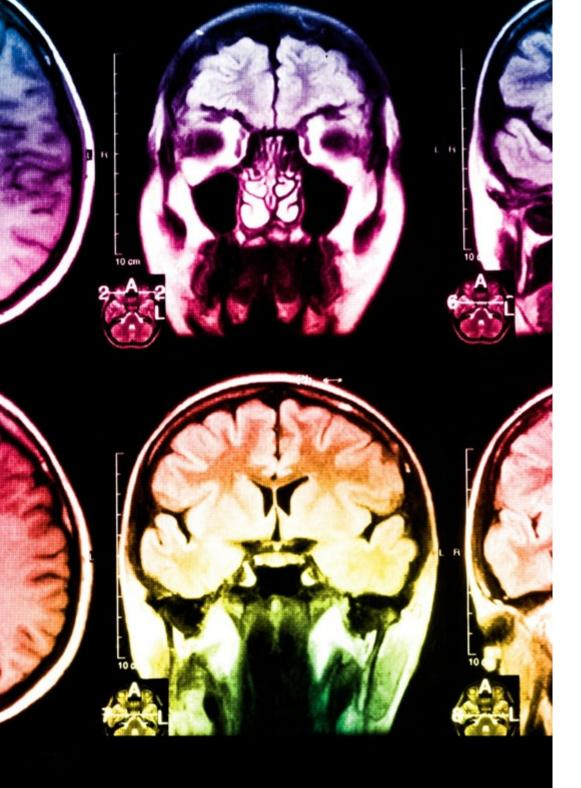
At the forefront of world teaching, the Relearning method has managed to improve the overall satisfaction levels of professionals who complete their studies, with respect to the quality indicators of the best online university (Columbia University).

With this methodology, more than 250,000 physicians have been trained with unprecedented success in all clinical specialties regardless of surgical load. Our pedagogical methodology is developed in a highly competitive environment, with a university student body with a strong socioeconomic profile and an average age of 43.5 years old.

Relearning will allow you to learn with less effort and better performance, involving you more in your specialization, developing a critical mindset, defending arguments, and contrasting opinions: a direct equation to success.

In our program, learning is not a linear process, but rather a spiral (learn, unlearn, forget, and re-learn). Therefore, we combine each of these elements concentrically.

The overall score obtained by TECH's learning system is 8.01, according to the highest international standards.



tech 30 | Methodology

This program offers the best educational material, prepared with professionals in mind:



Study Material

All teaching material is produced by the specialists who teach the course, specifically for the course, so that the teaching content is highly specific and precise.

20%

15%

3%

15%

These contents are then applied to the audiovisual format, to create the TECH online working method. All this, with the latest techniques that offer high quality pieces in each and every one of the materials that are made available to the student.



Surgical Techniques and Procedures on Video

TECH introduces students to the latest techniques, the latest educational advances and to the forefront of current medical techniques. All of this in direct contact with students and explained in detail so as to aid their assimilation and understanding. And best of all, you can watch the videos as many times as you like.



Interactive Summaries

The TECH team presents the contents attractively and dynamically in multimedia lessons that include audio, videos, images, diagrams, and concept maps in order to reinforce knowledge.

This exclusive educational system for presenting multimedia content was awarded by Microsoft as a "European Success Story".



Additional Reading

Recent articles, consensus documents and international guidelines, among others. In TECH's virtual library, students will have access to everything they need to complete their course.

Methodology | 31 tech



Expert-Led Case Studies and Case Analysis

Effective learning ought to be contextual. Therefore, TECH presents real cases in which the expert will guide students, focusing on and solving the different situations: a clear and direct way to achieve the highest degree of understanding.

20%

7%

3%

17%



Testing & Retesting

We periodically evaluate and re-evaluate students' knowledge throughout the program, through assessment and self-assessment activities and exercises, so that they can see how they are achieving their goals.



Classes

There is scientific evidence on the usefulness of learning by observing experts. The system known as Learning from an Expert strengthens knowledge and memory, and generates confidence in future difficult decisions.



Quick Action Guides

TECH offers the most relevant contents of the course in the form of worksheets or quick action guides. A synthetic, practical, and effective way to help students progress in their learning.

06 **Certificate**

The Postgraduate Certificate in Mining and Data Extraction Techniques in Genomic Oncology guarantees you, in addition to the most rigorous and up-to-date training, access to a Postgraduate Certificate issued by TECH Global University.



Successfully complete this program and receive your university degree without travel or laborious paperwork"

tech 34 | Certificate

This program will allow you to obtain your **Postgraduate Certificate in Data Mining and Extraction Techniques in Genomic Oncology** endorsed by **TECH Global University**, the world's largest online university.

TECH Global University is an official European University publicly recognized by the Government of Andorra (*official bulletin*). Andorra is part of the European Higher Education Area (EHEA) since 2003. The EHEA is an initiative promoted by the European Union that aims to organize the international training framework and harmonize the higher education systems of the member countries of this space. The project promotes common values, the implementation of collaborative tools and strengthening its quality assurance mechanisms to enhance collaboration and mobility among students, researchers and academics.

This **TECH Global University** title is a European program of continuing education and professional updating that guarantees the acquisition of competencies in its area of knowledge, providing a high curricular value to the student who completes the program.

Title: Postgraduate Certificate in Data Mining and Extraction Techniques in Genomic Oncology Modality: online Duration: 12 weeks Accreditation: 13 ECTS



tecn global university Postgraduate Certificate Data Mining and **Extraction Techniques** in Genomic Oncology » Modality: online » Duration: 12 weeks » Certificate: TECH Global University » Credits: 13 ECTS » Schedule: at your own pace » Exams: online

Postgraduate Certificate Data Mining and Extraction Techniques in Genomic Oncology

