



Postgraduate Certificate

Cancer Screening and the Management of Abnormal HPV Results

Course Modality: Online

Duration: 2 months

Certificate: TECH Technological University

8 ECTS Credits

Teaching Hours: 200 hours

Website: www.techtitute.com/medicine/postgraduate-certificate/cancer-screening-management-abnormal-hpv-results

Index

p. 28





tech 06 | Introduction

During this comprehensive Postgraduate Certificate, the student will have the opportunity to acquire the necessary basic knowledge to face situations that arise in patients suspected of having contracted HPV. From the moment of diagnosis and the development of the guidelines that the specialist must follow, to the information on procedures or attitudes to eradicate in this medical practice, the student will learn to integrate new techniques and the most advanced procedures in this discipline into their work.

What distinguishes this course from others, is its eminent practical vision. This approach has been implemented in all the teaching materials that the student will use during their training. Our goal: to enable you to start applying what you have learned immediately in your work.

66

With a practice-focused vision, this innovative training program with allow you to update your knowledge in the latest screening techniques in the HPV pathology setting"

This Postgraduate Certificate in Cancer Screening and the Management of Abnormal HPV Results offers you the characteristics of a high-level scientific, teaching, and technological course. These are some of its most notable features:

- Latest technology in online teaching software.
- A highly visual teaching system, supported by graphic and schematic contents that are easy to assimilate and understand.
- Practical cases presented by practising experts.
- State-of-the-art interactive video systems.
- Teaching supported by telepractice.
- · Continuous updating and recycling systems.
- · Self-regulating learning: full compatibility with other occupations.
- Practical exercises for self-evaluation and learning verification.
- Support groups and educational synergies: questions to the expert, debate and knowledge forums.
- Communication with the teacher and individual reflection work.
- Availability of content from any device, fixed or portable, with Internet connection.
- Banks of complementary documentation permanently available, even after the course.



Incorporate the best strategies for the management of side effects caused by HPV through a highly-efficient online learning course" The most practical, useful and efficient way to update your knowledge on this subject"

Our teaching staff is composed of medical professionals and practising specialists. In this way, we ensure that we provide you with the training update we are aiming for. A multidisciplinary team of professors with training and experience in different environments, who will develop the theoretical knowledge in an efficient way, but, above all, will bring their practical knowledge derived from their own experience to the course: one of the differential qualities of this course.

This mastery of the subject is complemented by the effectiveness of the methodology used in the design of this course. Developed by a multidisciplinary team of e-learning experts, it integrates the latest advances in educational technology. This way, you will be able to study with a range of comfortable and versatile multimedia tools that will give you the operability you need in your training.

The design of this program is based on Problem-Based Learning: an approach that conceives learning as a highly practical process. To achieve this remotely, we will use telepractice: with the help of an innovative interactive video system, and learning from an expert, you will be able to acquire the knowledge as if you were actually dealing with the scenario you are learning about. A concept that will allow you to integrate and fix learning in a more realistic and permanent way.

The most outstanding aspect of our educational formula is the possibility of hands-on learning, even while learning remotely: a challenge that we have achieved and that provides our students with the best results.

Observing the expert, while performing the task, triggers brain mechanisms similar to those activated when performing the same activity: this is the principle of the high efficiency of our "learning from an expert"





tech 10 | Objectives

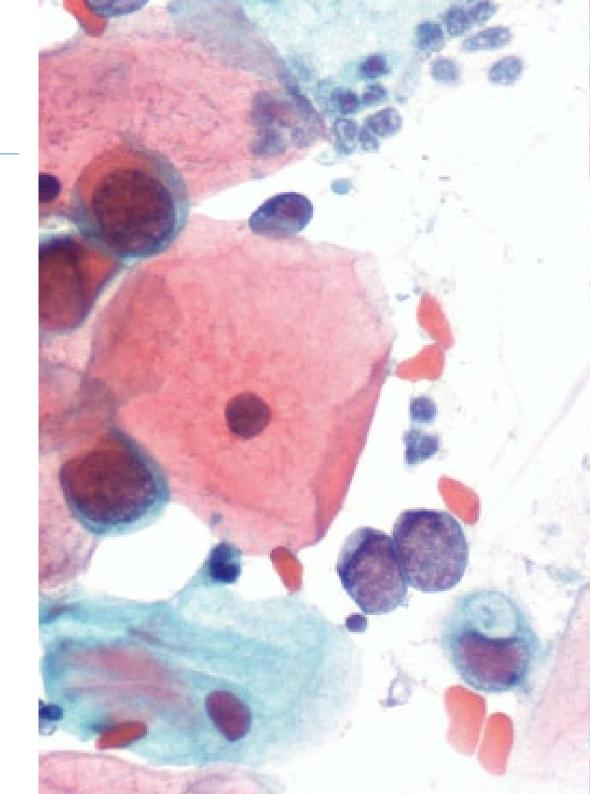


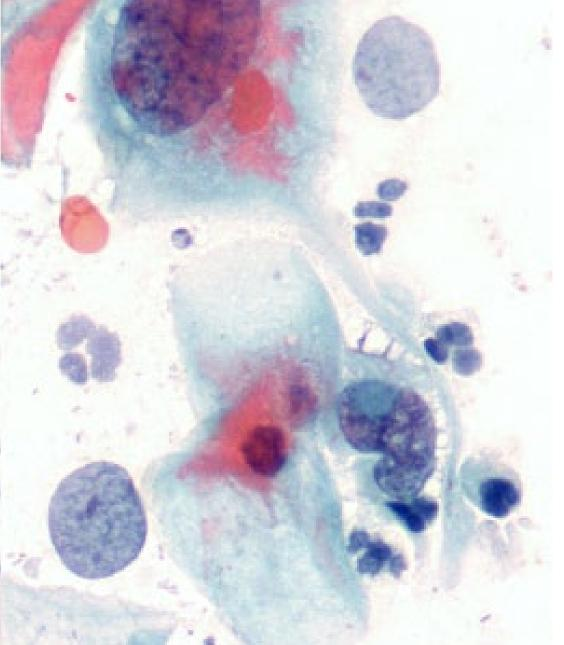
General Objective

Perform a correct evaluation of the screening, diagnosis and management
of lesions caused by HPV, as well as learning how to identify them through a
colposcopy.



Advance your clinical practice and add to your CV the knowledge and prestige of a high quality course from the world's largest online university"







Specific Objectives

Module 1. Dealing with Abnormal Screening Results

- Analyze the management of abnormal screening results and their integration into daily clinical practice.
- Know the diagnostic techniques available for designing a plan of action in the case of abnormal results.
- Take an comprehensive view between pathology management and the interaction between the bacterial environment of the vagina and HPV.
- Analyze the different existing therapies in the treatment of cervical lesions.
- Have a practical vision in order to gain in-depth knowledge of how to handle the guidelines and protocols published by our scientific societies.

Module 2. Dealing with Abnormal Screening Results

- Analyze the management of abnormal screening results and their integration into daily clinical practice.
- Know the natural history of the disease and the diagnostic techniques available to us in order to define a conservative or interventional approach.
- Master the management of the pathology and the interaction between the bacterial environment of the vagina and HPV.
- Analyze the different existing therapies in the treatment of cervical lesions.
- Have a practical vision in order to gain in-depth knowledge of how to handle the guidelines and protocols published by our scientific societies.





International Guest Director

Distinguished twice by Phoenix Magazine with the Top Doctor award in 2021 and 2022, Dr. Dana Meredith Chase has become an international reference in the field of Gynecologic Oncology. These awards are the result of her great clinical work in healthcare spaces such as the Arizona Center for Cancer Care and St. Joseph's Hospital and Medical Center.

As a specialist, she has dedicated her career to the diagnosis and treatment of Gynecologic Cancer and has performed more than 1,500 robotic surgeries. Therefore, as a surgeon in this area, she has become an expert in the use of techniques and tools for Minimally Invasive Gynecological Surgery Dr. Chase also stands out in the field of Medical Research having participated in several clinical trials. Specifically, she has a special interest in chemotherapy for Ovarian, Cervical and/or Uterine Cancers, so she has focused her studies on the search for new formulas to deal with resistant and recurrent Cancer.

Dana Chase is also an associate professor in the School of Medicine at UCL and teaches Gynecologic Oncology at Valleywise Medical Center. Her passion for high-level teaching has marked much of her career, as she has also been part of the School of Medicine at Creighton University and the Department of Obstetrics and Gynecology at the University of Arizona. Not surprisingly, she is a recipient of the Teacher of the Year Award for Obstetrics and Gynecology given by St. Joseph's Hospital (2016).

As a leading specialist in her field, she has published a multitude of articles and has participated as a reviewer in different scientific publications, all of them specialized in Gynecologic Oncology. In addition, she is frequently present at national and international congresses where she participates both as a speaker and attendee.



Dra. Chase, Dana Meredith

- Researcher at the Women's Health Clinical Research Unit at UCLA
- Professor of Gynecologic Oncology at Valleywise Medical Center
- Associate Professor in the Division of Gynecologic Oncology, David Geffen School of Medicine at UCLA
 - Medical Degree from the University of California
- Fellow in Obstetrics and Gynecology, University of California, California
- Reviewer of scientific publications specialized in Gynecologic Oncology
- Revisora de publicaciones científicas especializadas en Ginecología Oncológica
- Teacher of the Year Award for Obstetrics and Gynecology, St. Joseph's Hospital (2016)
- Top Doctor Award, Phoenix Magazine (2021 and 2022)
- Honor Health Physician Recognition Award for Patient Experience (2022)
- Member of: NRG Oncology, Society of Gynecologic Oncology, GOG Foundation, Inc., International Gynecolog ical Cancer Society, American Congress of Obstetricians and Gynecologists y American Society of Clinical Oncology



Management



Pluvio Coronado, Martín

- Director of the José Botella Llusiá Women's Health Clinic of San Carlos Clinical Hospital in Madrid.
- Associate Professor at the Faculty of Medicine of the Complutense University of Madrid.
- Academic Correspondent of the Royal Academy of Medicine of Spain.



Serrano Cogollor, Luis

• HM Gabinete Velázquez. HM Hospitals.








tech 20 | Structure and Content

Module 1. Cervical Cancer Screening

- 1.1. Screening.
 - 1.1.1. Concept.
 - 1.1.2. Need, Benefits and Limitations.
 - 1.1.3. Population Screening.
 - 1.1.4. Opportunist Screening.
 - 1.1.5. Health Care Screening.
- 1.2. Cytology in Screening.
 - 1.2.1. Conventional Cytology.
 - 1.2.2. Liquid-Based Cytology.
 - 1.2.3. Automatic Cytology.
 - 1.2.4. Sensitivity and Specificity.
- 1.3. HPV Test.
 - 1.3.1. Evidence on the Use of HPV in Screening.
 - 1.3.2. HPV as a Screening Test.
 - 1.3.2.1. Efficacy as a Primary Test.
 - 1.3.2.2. Efficacy as a Secondary Test.
 - 1.3.2.3. Most Efficient Screening Model with HPV.
 - 1.3.3. HPV Test Selection for Screening.
- 1.4. Screening Strategies.
 - 1.4.1. Starting Age.
 - 1.4.2. Finishing Age.
 - 1.4.3. Screening Women Under 35.
 - 1.4.4. Screening Women Over 35.
 - 1.4.5. Special Population Screening.
 - 1.4.5.1. Immunosuppressed.
 - 1.4.5.2. Screening in the Era of Vaccination.
 - 1.4.6. Population Screening in Spain. Recommendations.
- 1.5. Other Complementary Techniques.
 - 1.5.1. Use of Viral Genotyping.
 - 1.5.2. Use of Biomarkers.
- 1.6. Established Screening Systems and theriir Differences.
 - 1.6.1. Cytology as a Primary Strategy.
 - 1.6.2. HPV Test as a Primary Strategy.
 - 1.6.3. Biomarkers



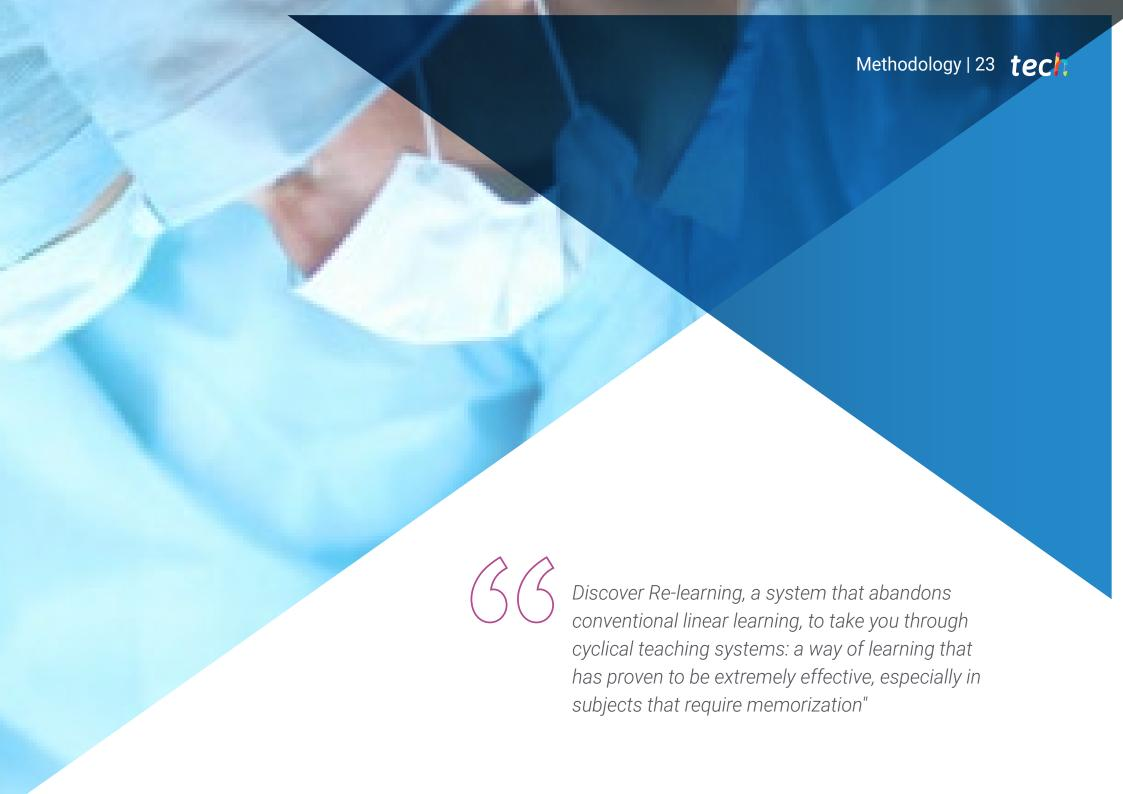


Structure and Content | 21 tech

Module 2. Dealing with Abnormal Screening Results

- 2.1. Action Protocols in the Event of an Abnormal Screening.
 - 2.1.1. Positive HPV Test.
 - 2.1.2. Altered Cytology.
 - 2.1.3. Non Satisfactory.
 - 2.1.3.1. ASCUS.
 - 2.1.3.2. ASC-H.
 - 2.1.3.3. LSIL.
 - 2.1.3.4. HSIL.
 - 2.1.3.5. Atypical Cylindrical/Clandular Cells (AGS)
- 2.2. How to Perform a Correct Diagnosis.
 - 2.2.1. The Importance of Using Up-to-Date Nomenclature.
 - 2.2.2. Use of Biomarkers as Characterization of Questionable Results.
- 2.3. Management of Vaginal Microbiota in Treatment.
 - 2.3.1. Impact of Microbiota in Lesional Evolution.
 - 2.3.2. Use of Probiotics in the Follow-up Monitoring Period.
- 2.4. When to Treat and When to Continue. Management of Histological Results.
 - 2.4.1. LSIL.
 - 2.4.2. HSIL.
 - 2.4.3. The CIN 2 Enigma.
 - 2.4.4. Monitoring of HSIL in Special Circumstances.
- 2.5. Treatment of Cervical Lesions.
 - 2.5.1. Preference for Excisional Methods.
 - 2.5.2. Destructive Methods: Indications.
- 2.6. Post-Treatment Monitoring.
 - 2.6.1. Determination of Post-Treatment HPV.
 - 2.6.2. Frequency of Monitoring.





tech 24 | Methodology

At TECH we use the Case Method

In a given situation, what would you do? Throughout the program, you will be presented with multiple simulated clinical cases based on real patients, where you will have to investigate, establish hypotheses and, finally, resolve the situation. There is abundant scientific evidence on the effectiveness of the method. Specialists learn better, faster, and more sustainably over time.

With TECH you can experience a way of learning that is shaking the foundations of traditional universities around the world.



According to Dr. Gérvas, the clinical case is the annotated presentation of a patient, or group of patients, which becomes a "case", an example or model that illustrates some peculiar clinical component, either because of its teaching potential or because of its uniqueness or rarity. It is essential that the case is based on current professional life, trying to recreate the real conditions in professional medical practice.



Did you know that this method was developed in 1912 at Harvard for law students? The case method consisted of presenting students with real-life, complex situations for them to make decisions and justify their decisions on how to solve them. In 1924, Harvard adopted it as a standard teaching method"

The effectiveness of the method is justified by four fundamental achievements:

- Students who follow this method not only grasp concepts, but also develop their mental capacity by evaluating real situations and applying their knowledge.
- 2. The learning process has a clear focus on practical skills that allow the student to better integrate into the real world.
- 3. Ideas and concepts are understood more efficiently, given that the example situations are based on real-life.
- Students like to feel that the effort they put into their studies is worthwhile.
 This then translates into a greater interest in learning and more time dedicated to working on the course.





Re-Learning Methodology

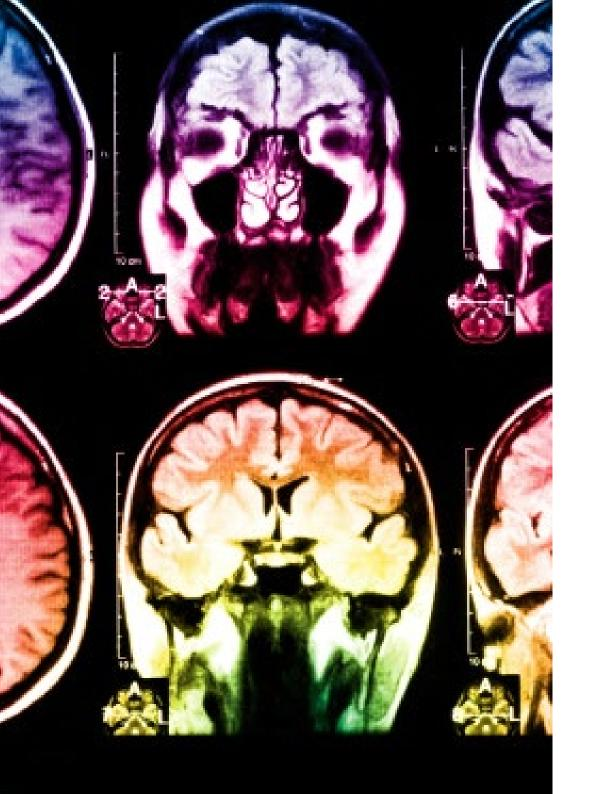
At TECH we enhance the Harvard case method with the best 100% online teaching methodology available: Re-learning.

Our University is the first in the world to combine the study of clinical cases with a 100% online learning system based on repetition, combining a minimum of 8 different elements in each lesson, which represent a real revolution with respect to simply studying and analyzing cases.

The physician will learn through real cases and by solving complex situations in simulated learning environments.

These simulations are developed using state-of-the-art software to facilitate immersive learning.





Metodology | 27 tech

At the forefront of world teaching, the Re-learning method has managed to improve the overall satisfaction levels of professionals who complete their studies, with respect to the quality indicators of the best Spanish-speaking online university (Columbia University).

With this methodology we have trained more than 250,000 physicians with unprecedented success, in all clinical specialties regardless of the surgical load. All this in a highly demanding environment, where the students have a strong socio-economic profile and an average age of 43.5 years.

Re-learning will allow you to learn with less effort and better performance, involving you more in your specialization, developing a critical mindset, defending arguments, and contrasting opinions: a direct equation to success.

In our program, learning is not a linear process, but rather a spiral (we learn, unlearn, forget, and re-learn). Therefore, we combine each of these elements concentrically.

The overall score obtained by our learning system is 8.01, according to the highest international standards.

In this program you will have access to the best educational material, prepared with you in mind:



Study Material

All the teaching materials are specifically created for the course by specialists who teach on the course so that the teaching content is highly specific and precise.

This content is then adapted in an audiovisual format that will create our way of working online, with the latest techniques that allow us to offer you high quality in all of the material that we provide you with.



Latest Techniques and Procedures on Video

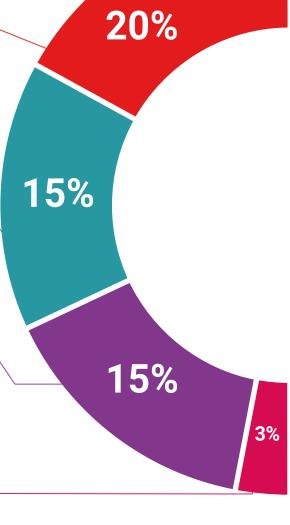
We introduce you to the latest techniques, to the latest educational advances, to the forefront of current medical techniques. All this, in first person, with the maximum rigor, explained and detailed for your assimilation and understanding. And best of all, you can watch them as many times as you want.



Interactive Summaries

We present the contents attractively and dynamically in multimedia lessons that include audio, videos, images, diagrams, and concept maps in order to reinforce knowledge.

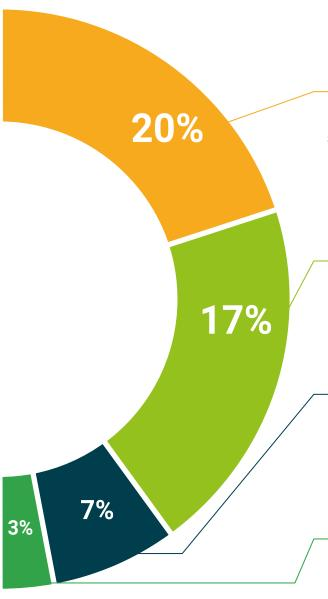
This unique multimedia content presentation training system was awarded by Microsoft as a "European Success Story".





Additional Reading

Recent articles, consensus documents, international guides. in our virtual library you will have access to everything you need to complete your training.



Expert-Led Case Studies and Case Analysis

Effective learning ought to be contextual. Therefore, we will present you with real case developments in which the expert will guide you through focusing on and solving the different situations: a clear and direct way to achieve the highest degree of understanding.



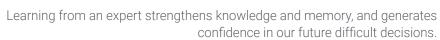
Testing & Re-Testing

We periodically evaluate and re-evaluate your knowledge throughout the program, through assessment and self-assessment activities and exercises: so that you can see how you are achieving your goals.



Classes

There is scientific evidence suggesting that observing third-party experts can be useful.





Quick Action Guides

We offer you the most relevant contents of the course in the form of worksheets or quick action guides. A synthetic, practical, and effective way to help you progress in your learning.







tech 32 | Certificate

This Postgraduate Certificate in Cancer Screening and the Management of Abnormal HPV Results contains the most complete and up-to-date scientific program on the market.

After the student has passed the evaluations, they will receive their corresponding University Course Certificate issued by **TECH Technological University** by tracked mail.

The diploma issued by **TECH Technological University** will express the qualification obtained in the course, and meets the requirements commonly demanded by labor exchanges, competitive examinations and professional career evaluation committees.

Title: Postgraduate Certificate Cancer Screening and the Management of Abnormal HPV Results

ECTS: 8

Official Number of Hours: 200



POSTGRADUATE CERTIFICATE

in

Cancer Screening and the Management of Abnormal HPV Results

This is a qualification awarded by this University, with 8 ECTS credits and equivalent to 200 hours, with a start date of dd/mm/yyyy and an end date of dd/mm/yyyy.

TECH is a Private Institution of Higher Education recognized by the Ministry of Public Education as of June 28, 2018.

June 17, 2020

Tere Guevara Navarro
Dean

alification must always be accompanied by the university degree issued by the competent authority to practice professionally in each coun

Unique TECH Code: AFWORD23S techtitute.com/certifica

health

future
health

information
guarantee
technological
university

Postgraduate Certificate

Cancer Screening and the Management of Abnormal HPV Results

Course Modality: Online

Duration: 2 months

Certificate: TECH Technological University

8 ECTS Credits

Teaching Hours: 200 hours

