



Advances in Prenatal and Neonatal Neurology

» Modality: online

» Duration: 6 weeks

» Certificate: TECH Technological University

» Dedication: 16h/week

» Schedule: at your own pace

» Exams: online

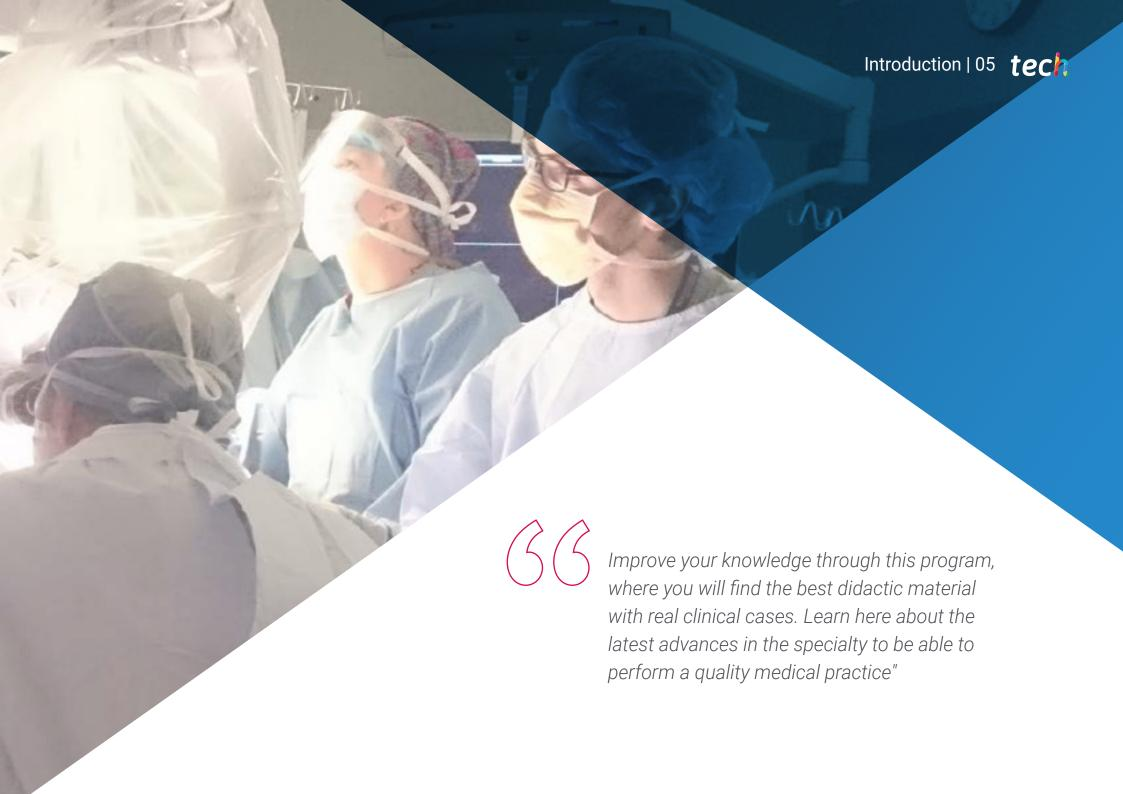
Website www.techtitute.com/pk/medicine/postgraduate-certificate/advances-prenatal-neonatal-neurology

# Index

> 06 Certificate

> > p. 28





# tech 06 | Presentation

In recent years we have witnessed a considerable increase in the demand for neuropediatric care, which can be justified for several reasons.

On the one hand, the continuous advances in neurosciences have led to the discovery and diagnosis of previously unknown neurological diseases. This has led to the death of children or the development of severe sequelae.

On the other hand, the appearance of social changes and advances have led to new care demands that had been previously underdeveloped. The rise of assisted reproduction and the improvement of neonatal care techniques lead to a higher rate of multiple and premature births with increased survival rates. This leads to increased morbidity and the need for more specialized care at both the health and educational levels.

General pediatricians cannot encompass the complexity of all pediatric subspecialties. As they progress in their development, each one of them acquires a specific body and entity to become its own specialty. In addition, the particularities of child development and its variability according to age and other factors do not allow neurologists for adults to cope with the existing demand.

All this, together with the great diversity and complexity of neurological pathology. In childhood, there is a growing need for more and more neuropediatric units and an increasing demand for professionals intensively trained in this area.

This **Postgraduate Certificate in Advances in Prenatal and Neonatal Neurology** is the most comprehensive and up-to-date educational program on the market. The most important features of the program include:

- Clinical cases presented by experts in pediatric neurology. The graphic, schematic, and eminently practical contents with which they are created provide scientific and practical information on the disciplines that are essential for professional practice.
- Diagnostic and therapeutic novelties on pediatric neurology performance..
- Algorithm-based interactive learning system for decision-making in the presented clinical situations.
- With a special emphasis on evidence-based medicine and research methodologies in Prenatal and Neonatal Neurology.
- All of this will be complemented by theoretical lessons, questions to the expert, debate forums on controversial topics, and individual reflection assignments.
- Content that is accessible from any fixed or portable device with an Internet connection.



Update your knowledge through the Postgraduate Certificate in Advances in Prenatal and Neonatal Neurology in a practical way and adapted to your needs"

# Introduction | 07 tech



This Postgraduate may be the best investment you can make in the selection of a refresher program for two reasons: in addition to updating your knowledge in Advances in Prenatal and Neonatal Neurology you will obtain a certificate issued TECH Technological University"

Forming part of the teaching staff is a group of professionals in the world of Prenatal and Neonatal Neurology, who bring to this course their work experience, as well as a group of renowned specialists, recognised by esteemed scientific communities.

The multimedia content developed with the latest educational technology will provide the professional with situated and contextual learning, i.e., a simulated environment that will provide immersive training program to train in real situations.

This program is designed around Problem Based Learning, whereby the physician must try to solve the different professional practice situations that arise during the course. This will be done with the help of an innovative interactive video system developed by renowned experts in the field of neurology and Neonatal Neurology with extensive teaching experience.

The Postgraduate Certificate includes real clinical cases and exercises to bring the development of the Postgraduate Certificate closer to the Clinical Doctor's practice.







# tech 10 | Objectives



### **General Objectives**

- Update the specialist's knowledge in the different syndromic disorders of this discipline, through evidence-based medicine.
- Promote work strategies based on a comprehensive approach and multidisciplinary care in the patient's social environment that become a reference model for achieving excellence in care.
- Encourage the acquisition of technical skills and abilities, through a powerful audio-visual system, and the possibility of development through online simulation workshops and/or specific training.
- Encourage professional stimulus through continuing education and research.



### **Specific Objectives**

- Explain the causes of neurological involvement when related to congenital viral infections.
- Describe congenital bacterial infections that can cause neurological and neurodevelopmental involvement.
- Identify congenital parasite infections with neurological repercussions.
- Describe the main central nervous system anomalies.
- Explain the relationship of perinatal neurological trauma to subsequent neurological impairment.
- Perform a correct anamnesis in pediatric neurology.
- Explain the procedure for neurological examination of newborns and infants.
- Define the correct neuropsychological examination for school children.
- Apply neurological assessment scales.
- Explain how to perform psychomotor developmental assessment in a thorough and rigorous manner.
- Identify warning signs in the evaluation of psychomotor development.
- Define the complementary explorations to be applied in prenatal diagnosis.
- Explain the usefulness of genetic studies and biochemical studies.
- Describe the application of diagnostic imaging in neurodevelopmental assessment and neuropathology.







Make the most of this opportunity and take the step to get up-todate on the latest developments in Advances in Antibiotic Therapy and Antibiotic Resistance"





# tech 14 | Course Management

### Management



### Dr. Fernández Fernández, Manuel Antonio

- Degree in Medicine.
- Specialist in Child Neurology.
- Director of the Andalusian Institute of Pediatric Neurology. Seville
- MIR Pediatrics Specialist at the Virgen del Rocío University Hospital in Seville.
- Accreditation in Neuropediatrics by the Spanish Society of Pediatric Neurology (SENEP)...
- Master's Degree in Healthcare Services Management and Planning. CTO Business School.
- · Master's Degree in Entrepreneurship. GADE Business School.
- · Master in Leadership and Management Skills. GADE Business School.
- Master's Degree in Clinical Trials. University of Seville.
- Master's Degree in Attention Deficit and/or Hyperactivity Disorder. University Pablo de Olavide.
- Master in Autism Spectrum Disorders. University of La Rioja.
- Expert in Attention Deficit and/or Hyperactivity Disorder throughout life. Alcalá de Henares University.
- Advisor to the Institute for Professional Excellence.
- European Cum Laude Forum Advisor.
- IACAPAP Child and Adolescent Mental Health Manual Reviewer.
- Coordinator of the ADHD group of the SEMA (Spanish Society of Adolescent Medicine).
- External Expert Evaluator of the Andalusian Health Quality Agency (ACSA).
- Expert Evaluator of research projects of the Andalusian Ministry of Health.
- Expert in evaluation and research programs of the European Commission.



### Dr. Fernández Jaén, Alberto

- Degree in Medicine.
- Specialist in Child Neurology.
- CADE Medical Director.
- Head of the Child Neurology Department. Quiron University Hospital, Madrid.

### Professors

### Dr. Ballesteros, Virginia

Pediatric Neurologist

### Dr. Beledo, Ana

Pediatric Neurologist

### Dr. Gómez Fornell, Rubén

Pediatric Neurologist

### Dr. Téllez, Montserrat

- Pediatric Neurologist
- La Fe University Hospital Valencia





# tech 18 | Structure and Content

#### Module 1. Advances in Prenatal and Neonatal Neurology

- 1.1. Prenatal Central Nervous System Infections.
  - 1.1.1. Introduction.
  - 1.1.2. General Pathogenic Aspects.
  - 1.1.3. Congenital Viral Infections.
    - 1.1.3.1. Cytomegalovirus.
    - 1.1.3.2. Rubella.
    - 1.1.3.3. Herpes.
  - 1.1.4. Bacterial Congenital Infections.
    - 1.1.4.1. Syphilis.
    - 1.1.4.2. Listeria.
    - 1.1.4.3. Lyme Disease.
  - 1.1.5. Congenital Infections due to Parasites.
    - 1.1.5.1. Toxoplasma.
  - 1.1.6. Other Infections.
- 1.2. Malformations.
  - 121 Introduction
  - 1.2.2. The Embryonic Process and its Disorders.
  - 1 2 3 Main CNS Abnormalities
    - 1.2.3.1. Dorsal Induction Abnormalities.
    - 1.2.3.2. Ventral Induction Abnormalities.
    - 1233 Midline Alterations
    - 1.2.3.4. Cell Proliferation-Differentiation Abnormalities.
    - 1.2.3.5. Neuronal Migration Abnormalities.
    - 1.2.3.6. Abnormalities of the Posterior Fossa Structure.
  - 1.2.4. Embryopathies and Fetopathies.

- 1.3. Perinatal Trauma.
  - 1.3.1. Perinatal Neurological Trauma.
  - 1.3.2. Hypoxic-Ischemic Encephalopathy.
    - 1.3.2.1. Concept, Classification and Pathophysiology.
    - 1.3.2.2. Detection, Management and Prognosis.
    - 1.3.2.3. Newborn Intracranial Hemorrhage.
    - 1.3.2.4. Germinal Matrix Hemorrhage-Intraventricular Hemorrhage.
    - 1.3.2.5. Periventricular Hemorrhagic Infarction.
    - 1.3.2.6. Cerebellar Hemorrhage.
    - 1.3.2.7. Supratentorial Hemorrhagic.
- 1.4. Neonatal Metabolic Disorders with Neurological Effects.
  - 1.4.1. Introduction.
  - 1.4.2. Neonatal Screening for Inborn Errors of Metabolism.
  - 1.4.3. Diagnosis of Metabolic Disease in the Neonatal Period.
  - 1.4.4. Neonatal Metabolic Disease with Seizures.
  - 1.4.5. Neonatal Metabolic Disease with Neurological Deterioration.
  - 1.4.6. Neonatal Metabolic Disease with Hypotonia.
  - 1.4.7. Neonatal Metabolic Disease with Dysmorphias.
  - 1.4.8. Neonatal Metabolic Disease with Heart Disease.
  - 1.4.9. Neonatal Metabolic Disease with Hepatic Symptoms.
- 1.5. Neonatal Seizures.
  - 1.5.1. Introduction to Neonatal Crises.
  - 1.5.2. Etiology and Physiopathology.
  - 1.5.3. Definition and Characteristics of Neonatal Crises.
  - 1.5.4. Classification of Neonatal Crises.
  - 1.5.5. Clinical Manifestations
  - 1.5.6. Diagnosis of Neonatal Crises.
  - 1.5.7. Treatment of Neonatal Crises.
  - 1.5.8. Prognosis of Neonatal Crises.



# Structure and Content | 19 tech

- 1.6. Neonatal Intracranial Infections.
  - 1.6.1. Meningitis.
  - 1.6.2. Encephalitis.
  - 1.6.3. Etiology.
  - 1.6.4. Epidemiology.
  - 1.6.5. Classification.
  - 1.6.6. Clinical Manifestations
  - 1.6.7. Diagnosis.
  - 1.6.8. Treatment.
- 1.7. Newborns at High Neurological Risk.
  - 1.7.1. Concept.
  - 1.7.2. Causes.
  - 1.7.3. Detection.
  - 1.7.4. Follow up



A unique, key, and decisive training experience to boost your professional development"



This training program provides you with a different way of learning. Our methodology is developed through a cyclical learning mode: *Relearning*.

This teaching system is used in the most prestigious medical schools in the world, and major publications such as the **New England Journal of Medicine** have considered it to be one of the most effective.



# tech 22 | Methodology

#### At TECH we use the Case Method

In a given situation, what would you do? Throughout the trained program you will be presented with multiple simulated clinical cases based on real patients, where you will have to investigate, establish hypotheses and, finally, resolve the situation. There is abundant scientific evidence on the effectiveness of the method. Specialists learn better, faster, and more sustainably over time.

With TECH you can experience a way of learning that is shaking the foundations of traditional universities around the world.



According to Dr. Gérvas, the clinical case is the annotated presentation of a patient, or group of patients, which becomes a "case", an example or model that illustrates some peculiar clinical component, either because of its teaching potential or because of its uniqueness or rarity. It is essential that the case is based on current professional life, trying to recreate the real conditions in professional medical practice.



Did you know that this method was developed in 1912 at Harvard for law students? The case method consisted of presenting students with real-life, complex situations for them to make decisions and justify their decisions on how to solve them. In 1924, Harvard adopted it as a standard teaching method"

#### The effectiveness of the method is justified by four fundamental achievements:

- Students who follow this method not only grasp concepts, but also develop their mental capacity by evaluating real situations and applying their knowledge.
- 2. The learning process has a clear focus on practical skills that allow the student to better integrate into the real world.
- 3. Ideas and concepts are understood more efficiently, given that the example situations are based on real-life.
- Students like to feel that the effort they put into their studies is worthwhile.
   This then translates into a greater interest in learning and more time dedicated to working on the course.



# tech 24 | Methodology

### Re-Learning Methodology

At TECH we enhance the Harvard case method with the best 100% online teaching methodology available: Re-learning.

Our University is the first in the world to combine the study of clinical cases with a 100% online learning system based on repetition, combining a minimum of 8 different elements in each lesson, which represent a real revolution with respect to simply studying and analyzing cases.

The physician will learn through real cases and by solving complex situations in simulated learning environments.

These simulations are developed using state-of-the-art software to facilitate immersive learning.





## Methodology | 25 tech

At the forefront of world teaching, the Re-learning method has managed to improve the overall satisfaction levels of professionals who complete their studies, with respect to the quality indicators of the best Spanish-speaking online university (Columbia University).

With this methodology we have trained more than 250,000 physicians with unprecedented success, in all clinical specialties regardless of the surgical load. All this in a highly demanding environment, where the students have a strong socio-economic profile and an average age of 43.5 years.

Re-learning will allow you to learn with less effort and better performance, involving you more in your specialization, developing a critical mindset, defending arguments, and contrasting opinions: a direct equation to success.

In our program, learning is not a linear process, but rather a spiral (we learn, unlearn, forget, and re-learn). Therefore, we combine each of these elements concentrically.

The overall score obtained by our learning system is 8.01, according to the highest international standards.

# tech 26 | Methodology

In this program you will have access to the best educational material, prepared with you in mind:



#### **Study Material**

All teaching material is produced by the specialists who teach the course, specifically for the course, so that the teaching content is highly specific and precise.

This content is then adapted in an audiovisual format that will create our way of working online, with the latest techniques that allow us to offer you high quality in all of the material that we provide you with.



### **Latest Techniques and Procedures on Video**

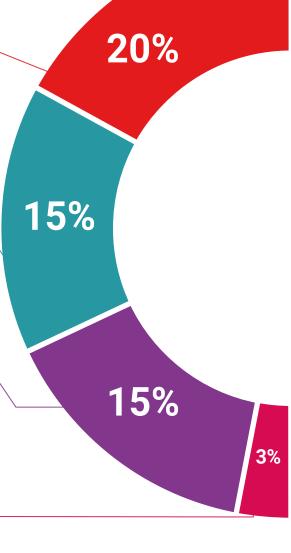
We introduce you to the latest techniques, to the latest educational advances, to the forefront of current medical techniques. All this, in first person, with the maximum rigor, explained and detailed for your assimilation and understanding. And best of all, you can watch them as many times as you want.



#### **Interactive Summaries**

We present the contents attractively and dynamically in multimedia lessons that include audio, videos, images, diagrams, and concept maps in order to reinforce knowledge.

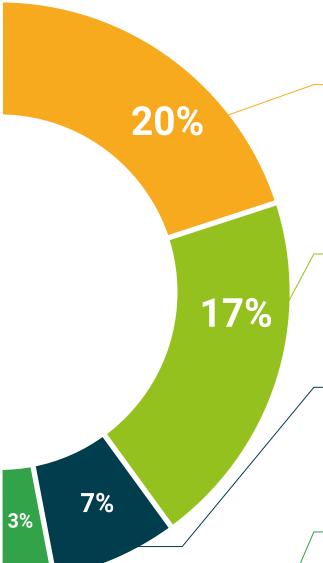
This unique multimedia content presentation training system was awarded by Microsoft as a "European Success Story".





#### **Additional Reading**

Recent articles, consensus documents, international guides. in our virtual library you will have access to everything you need to complete your training.



### **Expert-Led Case Studies and Case Analysis**

Effective learning ought to be contextual. Therefore, we will present you with real case developments in which the expert will guide you through focusing on and solving the different situations: a clear and direct way to achieve the highest degree of understanding.



#### **Testing & Re-testing**

We periodically evaluate and re-evaluate your knowledge throughout the program, through assessment and self-assessment activities and exercises: so that you can see how you are achieving your goals.



#### Classes

There is scientific evidence suggesting that observing third-party experts can be useful.

Learning from an expert strengthens knowledge and memory, and generates confidence in our future difficult decisions.



#### **Quick Action Guides**

We offer you the most relevant contents of the course in the form of worksheets or quick action guides. A synthetic, practical, and effective way to help you progress in your learning.







# tech 30 | Certificate

This **Postgraduate Certificate in Advances in Prenatal and Neonatal Neurology** contains the most comprehensive and up-to-date educational program on the market.

Once the student had passed the evaluations, they will receive their corresponding Postgraduate Certificate issued by **TECH Technological Univeristy** via tracked delivery.

The certificate issued by **TECH Technological University** will express the qualification obtained in the course, and meets the requirements commonly demanded by labor exchanges, competitive examinations and professional career evaluation committees.

Title: Postgraduate Certificate in Advances in Prenatal and Neonatal Neurology
Official Number of Hours: 150 hours.



<sup>\*</sup>Apostille Convention. In the event that the student wishes to have their paper certificate issued with an apostille, TECH EDUCATION will make the necessary arrangements to obtain it, at an additional cost.

technological university



# Postgraduate Certificate Advances in Prenatal and Neonatal Neurology

- » Modality: online
- » Duration: 6 weeks
- » Certificate: TECH Technological University
- » Dedication: 16h/week
- » Schedule: at your own pace
- » Exams: online

