Postgraduate Certificate Advances in the Diagnosis, Treatment and Monitoring of Testicular Cancer



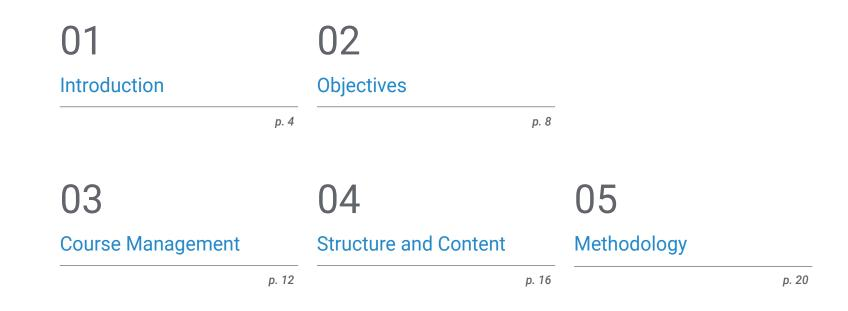


**Postgraduate Certificate** Advances in the Diagnosis, Treatment and Monitoring of Testicular Cancer

- » Modality: online
- » Duration: 6 weeks
- » Certificate: TECH Technological University
- » Dedication: 8h/week
- » Schedule: at your own pace
- » Exams: online

Website: www.techtitute.com/pk/medicine/postgraduate-certificate/advances-diagnosis-treatment-monitoring-testicular-cancer

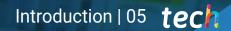
## Index



06 Certificate

## 01 Introduction

The evolution of scientific knowledge in the field of oncology in general, and urological oncology in particular, allows us to offer systemic treatments directed at the same time to specific therapeutic targets. This reality is, if possible, even more evident in the field of Uro-Oncology. As a result of this current situation, the specialties of Urology and Oncology have been coming together such that there are many fields in which the boundaries between the two are not defined, mainly because they no longer exist.



Improve your knowledge through this program, where you will find the best didactic material with real clinical cases. Learn here about the latest advances in the specialty to be able to perform a quality medical practice"

## tech 06 | Introduction

Modern medicine leads its professionals to an ever-increasing and demanding superspecialization, which translates into the well-known oncology or multidisciplinary committees. We are convinced that the present challenges and those in the immediate future in the field of Uro-Oncology require a specific training that is only partially covered by the separate specializations, requiring an Expert of these characteristics to cover a real and growing need in modern Medicine.

The existence now of new molecules in the treatment of prostate cancer opens up a completely new scenario for our patients. Any professional who wants to treat these patients properly, urgently needs to acquire new knowledge in an easy and effective way, as the advent of so much new information will unequivocally overwhelm us. Only those physicians adequately specialized in uro-oncology will have the capacity to properly care for their patients, thus enabling them to continue aboard this already unstoppable train.

The **Postgraduate Certificate in Advances in the Diagnosis, Treatment and Monitoring of Testicular Cancer** contains the most complete and up-to-date scientific program on the market. The most important features of the course are:

- Clinical cases presented by experts in Urologic Oncology. The graphic, schematic, and eminently practical contents with which they are created provide scientific and practical information on the disciplines that are essential for professional practice.
- Diagnostic and therapeutic novelties in testicular cancer.
- Algorithm-based interactive learning system for decision-making in the presented clinical situations.
- Special emphasis on test-based medicine and research methodologies in urooncology.
- All of this will be complemented by theoretical lessons, questions to the expert, debate forums on controversial topics, and individual reflection assignments.
- Content that is accessible from any fixed or portable device with an Internet connection.

Get the training you need with the Postgraduate Certificate in Advances in the Diagnosis, Treatment and Monitoring of Testicular Cancer"

### Introduction | 07 tech

# 66

This Postgraduate Certificate may be the best investment you can make in the selection of a refresher program for two reasons: in addition to updating your knowledge of the advances in the diagnosis, treatment and monitoring of testicular cancer, you will obtain a university degree from TECH Technological University"

Forming part of the teaching staff is a group of professionals in the field of urology and oncology, who bring to this course their work experience, as well as a group of renowned specialists, recognised by esteemed scientific communities.

The multimedia content developed with the latest educational technology will provide the professional with situated and contextual learning, i.e., a simulated environment that will provide immersive training program to train in real situations.

Problem-Based Learning underpins this program design, and the Doctor must use it to try and solve the different professional practice situations that arise throughout the Postgraduate Certificate. For this reason, you will be assisted by an innovative, interactive video system created by renowned and experienced experts in the field of urology and oncology who also have extensive teaching experience. This Course provides training in simulated environments, which includes immersive learning designed to train professionals for real situations.

It includes clinical cases to bring the program's degree as close as possible to the reality of care in medicine.

## 02 **Objectives**

The main objective of the program is the development of theoretical and practical learning, so that the doctor can rigorously and practically master the advances in the diagnosis, treatment and monitoring of testicular cancer.



This refresher program will generate a sense of confidence in the doctor, which will help them grow both personally and professionally"

## tech 10 | Objectives



### **General Objectives**

- Provide students with a comprehensive view of urologic oncology that goes beyond their own specialty.
- Provide students with the necessary tools to lead multidisciplinary uro-oncology groups.
- Provide sufficient knowledge of the molecular basis of oncogenesis to be able to incorporate new molecules directed to specific targets already available, as well as to be able to collaborate on research projects and in clinical trials of new molecules that are about to arrive in the short and medium term.





- Know the most appropriate tumor staging methods.
- Acquire a thorough understanding of the different tumor markers and their applications.
- Acquire a thorough knowledge of histology as well as of at-risk groups.
- Know the available treatment options depending on the stage and acquire the appropriate criteria to propose the best treatment.
- Perform adequate follow-up of patients and learn about systemic and surgical salvage treatment options for retroperitoneal recurrence and residual retroperitoneal mass.

Make the most of the opportunity and take the step to get up to date on the latest developments in Advances in the Diagnosis, Treatment and Monitoring of Testicular Cancer.

## 03 Course Management

This program includes highly regarded health professionals in the field of uro-oncology in its teaching staff, who bring the experience of their work to this training.

Also involved in designing and preparing the program are renowned specialists who are members of prestigious national and international scientific communities.

GG

Learn from leading professionals the latest advances in Diagnosis, Treatment and Monitoring of Testicular Cancer"

## tech 14 | Course Management

### **Director Invitado Internacional**

Kai Tsao, M.D., is the Medical Director of the Ruttenberg Treatment Center at the Tisch Cancer Institute at Mount Sinai Hospital. His mission in this position is to lead the multidisciplinary treatment center to provide the highest quality of patient-centered care for those affected by cancer and blood disorders.

He is an Associate Professor of Medicine, Hematology and Medical Oncology at the Icahn School of Medicine at Mount Sinai and is on staff at the Tisch Cancer Institute at Mount Sinai Hospital and the Mount Sinai Queens Infusion Center.

Dr. Tsao is board certified in Internal Medicine, Hematology and Medical Oncology. He is actively involved in research on the development of new therapies in the treatment of genitourinary cancers. He has received several merit awards from the American Society of Clinical Oncology. **His main objective is to define the clinical and molecular phenotype of prostate, kidney and bladder cancers, as well as new therapies in these disease states**. He is principal investigator in several ongoing clinical trials and has authored more than 40 peer-reviewed publications.



## Dr. Tsao, Kai

- Medical Director Ruttenberg Treatment Center Tisch Cancer Institute Mount Sinai Hospital Mount Sinai New York
- Medical Director of the Ruttenberg Treatment Center
- Principal investigator in several clinical trials
- Participant in research on the development of new therapies for the treatment of genitourinary cancers
- Lecturer at the Mount Sinai Icahn School of Medicine
- Author of more than 40 scientific publications
- Recipient of several merit awards given by the American Society of Clinical Oncology
- Member of: American Society of Clinical Oncology, American Association for Cancer Research, American Society of Hematology

**GGG** Thanks to TECH you will be able to learn with the best professionals in the world"

## 04 Structure and Content

The structure of the contents has been designed by a team of professionals knowledgeable about the implications of training in the daily medical practice pertaining to the diagnosis, treatment and monitoring of testicular cancer, aware of the current relevance of specialization to able to act before a patient with uro-oncological pathology, and committed to quality teaching through new educational technologies.

The Postgraduate Certificate in Advances in the Diagnosis, Treatment and Monitoring of Testicular Cancer contains the most complete and up-to-date scientific program on the market"

## tech 18 | Structure and Content

- 1.1. Epidemiology and Staging.
- 1.2. Diagnosis and Clinical Staging.
  - 1.2.1. Physical Examination.
  - 1.2.2. Doppler Ultrasound.
  - 1.2.3. Tumor Markers.
  - 1.2.4. CAT and MRI.
  - 1.2.5. FDG-PET-CAT.
  - 1.2.6. TNM.
- 1.3. Staging.
  - 1.3.1. Risk Groups.
  - 1.3.2. Risk Factors/Prognosis.
- 1.4. Orchiectomy.
  - 1.4.1. Indications.
  - 1.4.2. Role of Deferred Surgery.
  - 1.4.3. Conservative Surgery.
  - 1.4.4. Contralateral Biopsy.
- 1.5. Pathological Anatomy.
  - 1.5.1. Role of the Pathologist in the Diagnosis of Testicular Neoplasms.
  - 1.5.2. WHO 2016 Classification of Germinal Neoplasms.
  - 1.5.3. Diagnostic Algorithm for Non-Germinal Neoplasms.
  - 1.5.4. Statification.





### Structure and Content | 19 tech


- 1.6. Stage I Treatment: Seminoma.
  - 1.6.1. Monitoring.
  - 1.6.2. Radiotherapy.
  - 1.6.3. Adjuvant Chemotherapy.
  - 1.6.4. Retroperitoneal Lymph Node Dissection.
  - 1.6.5. Risk-Adapted Treatment.
- 1.7. Stage I Treatment: Non-Seminoma.
  - 1.7.1. Monitoring.
  - 1.7.2. Adjuvant Chemotherapy.
  - 1.7.3. Retroperitoneal Lymph Node Dissection.
  - 1.7.4. Risk-Adapted Treatment.
- 1.8. Treatment of Metastatic Germ Cell Tumors.
- 1.9. Residual Tumor Mass.
- 1.10. Systemic Treatment of Tumor Relapse.
- 1.11. Monitoring.
- 1.12. Testicular Stromal Tumors: Diagnosis, Treatment and Monitoring.

6 6 A unique, key, and decisive training experience to boost your professional development"

## 05 **Methodology**

This training program provides you with a different way of learning. Our methodology uses a cyclical learning approach: **Re-learning**.

This teaching system is used in the most prestigious medical schools in the world, and major publications such as the **New England Journal of Medicine** have considered it to be one of the most effective.



GG

Discover Re-learning, a system that abandons conventional linear learning, to take you through cyclical teaching systems: a way of learning that has proven to be extremely effective, especially in subjects that require memorization"

### tech 22 | Methodology

#### At TECH we use the Case Method

In a given situation, what would you do? Throughout the program, you will be presented with multiple simulated clinical cases based on real patients, where you will have to investigate, establish hypotheses and, finally, resolve the situation. There is abundant scientific evidence on the effectiveness of the method. Specialists learn better, faster, and more sustainably over time.

> With TECH you can experience a way of learning that is shaking the foundations of traditional universities around the world.



According to Dr. Gérvas, the clinical case is the annotated presentation of a patient, or group of patients, which becomes a "case", an example or model that illustrates some peculiar clinical component, either because of its teaching potential or because of its uniqueness or rarity. It is essential that the case is based on current professional life, trying to recreate the real conditions in professional medical practice.

Did you know that this method was developed in 1912 at Harvard for law students? The case method consisted of presenting students with real-life, complex situations for them to make decisions and justify their decisions on how to solve them. In 1924, Harvard adopted it as a standard teaching method"

The effectiveness of the method is justified by four fundamental achievements:

1. Students who follow this method not only grasp concepts, but also develop their mental capacity by evaluating real situations and applying their knowledge.

2. The learning process has a clear focus on practical skills that allow the student to better integrate into the real world.

3. Ideas and concepts are understood more efficiently, given that the example situations are based on real-life.

 Students like to feel that the effort they put into their studies is worthwhile. This then translates into a greater interest in learning and more time dedicated to working on the course.




## tech 24 | Methodology

### **Re-Learning Methodology**

At TECH we enhance the Harvard case method with the best 100% online teaching methodology available: Re-learning.

Our University is the first in the world to combine the study of clinical cases with a 100% online learning system based on repetition, combining a minimum of 8 different elements in each lesson, which represent a real revolution with respect to simply studying and analyzing cases.

The physician will learn through real cases and by solving complex situations in simulated learning environments. These simulations are developed using state-of-the-art software to facilitate immersive learning.



### Methodology | 25 tech

At the forefront of world teaching, the Re-learning method has managed to improve the overall satisfaction levels of professionals who complete their studies, with respect to the quality indicators of the best Spanish-speaking online university (Columbia University).

With this methodology we have trained more than 250,000 physicians with unprecedented success, in all clinical specialties regardless of the surgical load. All this in a highly demanding environment, where the students have a strong socioeconomic profile and an average age of 43.5 years.

Re-learning will allow you to learn with less effort and better performance, involving you more in your specialization, developing a critical mindset, defending arguments, and contrasting opinions: a direct equation to success.

In our program, learning is not a linear process, but rather a spiral (we learn, unlearn, forget, and re-learn). Therefore, we combine each of these elements concentrically.

The overall score obtained by our learning system is 8.01, according to the highest international standards.



## tech 26 | Methodology

In this program you will have access to the best educational material, prepared with you in mind:



#### **Study Material**

All teaching material is produced by the specialists who teach the course, specifically for the course, so that the teaching content is highly specific and precise.

20%

15%

3%

15%

This content is then adapted in an audiovisual format that will create our way of working online, with the latest techniques that allow us to offer you high quality in all of the material that we provide you with.



#### Latest Techniques and Procedures on Video

We introduce you to the latest techniques, to the latest educational advances, to the forefront of current medical techniques. All this, in first person, with the maximum rigor, explained and detailed for your assimilation and understanding. And best of all, you can watch them as many times as you want.



#### **Interactive Summaries**

We present the contents attractively and dynamically in multimedia lessons that include audio, videos, images, diagrams, and concept maps in order to reinforce knowledge.

This unique multimedia content presentation training system was awarded by Microsoft as a "European Success Story".



#### Additional Reading

Recent articles, consensus documents, international guides. in our virtual library you will have access to everything you need to complete your training.

### Methodology | 27 tech



#### **Expert-Led Case Studies and Case Analysis**

Effective learning ought to be contextual. Therefore, we will present you with real case developments in which the expert will guide you through focusing on and solving the different situations: a clear and direct way to achieve the highest degree of understanding.

20%

7%

3%

17%



#### **Testing & Re-testing**

We periodically evaluate and re-evaluate your knowledge throughout the program, through assessment and self-assessment activities and exercises: so that you can see how you are achieving your goals.



#### Classes

There is scientific evidence suggesting that observing third-party experts can be useful.

Learning from an expert strengthens knowledge and memory, and generates confidence in our future difficult decisions.



#### **Quick Action Guides**

We offer you the most relevant contents of the course in the form of worksheets or quick action guides. A synthetic, practical, and effective way to help you progress in your learning.

## 06 **Certificate**

The **Postgraduate Certificate in Advances in the Diagnosis, Treatment and Monitoring of Testicular Cancer** guarantees, in addition to the most rigorous and up-to-date training, access to a university degree issued by **TECH Technological University**.





Successfully complete this training and receive your diploma without the hassle of travel or paperwork"

## tech 30 | Certificate

The **Postgraduate Certificate in Advances in the Diagnosis, Treatment and Monitoring of Testicular Cancer** contains the most complete and up-to-date scientific program on the market.

After students have passed the assessments, they will receive by certified mail their **Postgraduate Certificate degree** issued by **TECH Technological University**.

The certificate issued by **TECH Technological University** will specify the qualification obtained in the Postgraduate Certificate, and meets the requirements commonly demanded by labor exchanges, competitive examinations, and professional career evaluation committees.

Title: Postgraduate Certificate in Advances in the Diagnosis, Treatment and Monitoring of Testicular Cancer

ECTS: 8

Nº Hours: 200 h.



\*Apostille Convention. In the event that the student wishes to have their paper diploma issued with an apostille, TECH EDUCATION will make the necessary arrangements to obtain it, at an additional cost

technological university Postgraduate Certificate Advances in the Diagnosis, Treatment and Monitoring of Testicular Cancer » Modality: online » Duration: 6 weeks » Certificate: TECH Technological University » Dedication: 8h/week » Schedule: at your own pace » Exams: online

Postgraduate Certificate Advances in the Diagnosis, Treatment and Monitoring of Testicular Cancer

