



Postgraduate Certificate

Advances in Common Dermatological Lesions

» Modality: online

» Duration: 12 weeks

» Certificate: TECH Global University

» Credits: 12 ECTS

» Schedule: at your own pace

» Exams: online

Website: www.techtitute.com/us/medicine/postgraduate-certificate/advances-common-dermatological-lesions

Index

 $\begin{array}{c|c} 01 & 02 \\ \hline & & \\ \hline 03 & 04 & 05 \\ \hline & & \\ \hline$

p. 28

Certificate





tech 06 | Introduction

The technological development in recent decades has allowed us to achieve important advances in the diagnosis of different benign and malignant diseases in dermatology. In fact, there are currently various diagnostic techniques which allow us to observe the structures and quantify and study the functions and characteristics of normal skin as well as providing us with relevant information which allows us to objectively assess the changes in skin in different diseases.

This Postgraduate Certificate in Advances in Common Dermatological Lesions aims to describe the latest advances in dermatological diagnoses and their application in basic skin lesions such as nail pathology, oral mucosa or in vascular malformations and hemangiomas.

Throughout this course, the specialist will gain up-to-date knowledge in the approach to the most common dermatological pathologies, which will, without a doubt, help them in making decisions that will improve the care and the prognosis off the patients.

This **Postgraduate Certificate in Advances in Common Dermatological Lesions** contains the most complete and up-to-date scientific program on the market. The most important features of the Postgraduate Certificate are:

- Clinical cases presented by experts in the different specialties. The graphic, schematic, and eminently practical contents with which they are created contain clinical information that is indispensable for professional practice.
- Diagnostic and therapeutic innovations in common skin lesions, such as nail pathology, oral mucosa or vascular hemangiomas.
- Algorithm-based interactive learning system for decision-making in the presented clinical situations
- Special emphasis on test-based medicine and research methodologies in dermatology.
- All of this will be complemented by theoretical lessons, questions to the expert, debate forums on controversial topics, and individual reflection assignments.
- Content that is accessible from any fixed or portable device with an Internet connection.



Update your knowledge through the Postgraduate Certificate in Advances in Common Dermatological Lesions, in a practical way and adapted to your needs"

Introduction | 07 tech



This Postgraduate Certificate may be the best investment you can make when choosing a refresher program for two reasons: in addition to updating your knowledge in the approach for common skin lesions, you will obtain a Postgraduate Certificate certificate from TECH Global University"

Forming part of the teaching staff is a group of professionals in the world of dermatology, who bring to this course their work experience, as well as a group of renowned specialists, recognised by esteemed scientific communities.

The multimedia content developed with the latest educational technology will provide the professional with situated and contextual learning, i-e, a simulated environment that will provide an immersive training program to train in real situations.

This program is designed around Problem Based Learning, whereby the physician must try to solve the different professional practice situations that arise during the course. For this reason, you will be assisted by an innovative, interactive video system created by renowned and experienced experts in the field of dermatology with extensive teaching experience.

The Postgraduate Certificate allows training in simulated environments, which provide immersive learning programmed to train in real situations.

It includes clinical cases to bring the program's degree as close as possible to the reality of medical care.



02 Objectives

The main objective of this program is to help the medic so that, in a simple way, they can update their knowledge of the identification and management of the most common skin lesions. This is to ensure that the specialist's knowledge is kept up-to-date so that they can perform appropriate diagnosis and choose the best treatment, allowing them to carry out their professional practice with confidence.



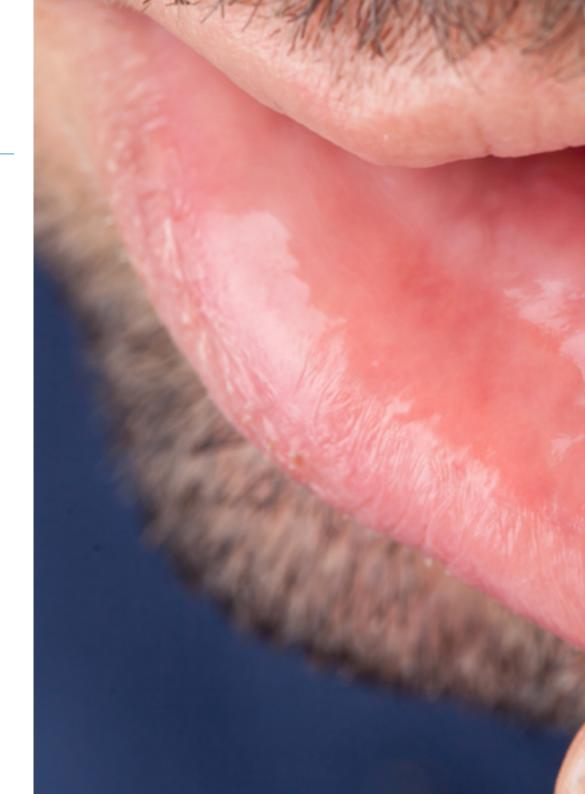
tech 10 | Objectives



General Objective

 Provide the specialist with up-to-date knowledge of the approach to the most common dermatological lesions and describe the applications of the most advanced diagnostic and therapeutic techniques.

Make the most of the opportunity and take the step to get up to date on the latest developments in the identification and management of the most common dermatological issues.







Specific Objectives

- Incorporate the latest advances in the structure and function of the skin.
- Establish the differences between primary and secondary skin lesions.
- Lay the foundations of dermatopathology and its clinicopathological correlation with inflammatory dermatological diseases.
- Gain up-to-date knowledge of the course of action in dermatological emergencies.
- Gain up-to-date knowledge of the course of action in photodermatology to assess the effects of ultraviolet rays and visible light on the skin.
- Describe the main physiological alterations and congenital or acquired diseases that can be observed in the nail apparatus and establish the most up-to-date medical care procedures.
- Develop knowledge of the most important aspects of those lesions most commonly found in the oral mucosa.
- Define vascular malformations and hemangiomas in light of the latest therapeutic advances.







International Guest Director

Dr. Alok Vij is a leading international expert in Dermatology, recognized for his extensive experience and significant contributions to the field. He has served as the Director of the Dermatology Residency Program at the prestigious Cleveland Clinic, located on its main campus. As such, his leadership at this leading health care institution reflects his commitment to academic and clinical excellence.

Likewise, his clinical expertise extends to a wide range of dermatological treatments and services, from laser skin surgery to excisions and fillers for facial rejuvenation. In addition, his Specialization in Dermatologic Diseases and Conditions, such as melanoma, skin cancer and varicose veins underscores his deep commitment to comprehensive patient care. In addition, he has extensive experience in the administration of various dermatologic treatments, including Mohs Micrographic Surgery, Laser Surgery and Cosmetic Injectables, including toxins and fillers.

Dr. Vij is also recognized for his research work and his numerous publications in internationally renowned scientific journals. Indeed, his dedication to research and his involvement in collaborations with the pharmaceutical industry demonstrate his commitment to the advancement of medical knowledge and the development of new therapies to benefit patients worldwide. In this way, his patient-centered approach and constant pursuit of excellence position him as a leading figure in the field of Dermatology internationally.



Dr. Alok, Vij

- Director of the Dermatology Residency Program, Cleveland Clinic, U.S.A.
- Dermatologist at the Cleveland Clinic
- Melanoma Specialist
- Non-Melanoma Skin Cancer Specialist
- Specialist in Dermatologic Micrographic Surgery
- Specialist in Dermatology
- Doctor of Medicine from Baylor College of Medicine, Texas Medical Center
- Medical Degree from Northwestern University







tech 18 | Structure and Content

Module 1. General Aspects

- 1.1. Structure and Function of the Skin.
- 1.2. Morphology of Primary and Secondary Skin Lesions.
- 1.3. Diagnostic Techniques.
- 1.4. Dermatopathology.

Module 2. Other Areas of Interest in Dermatology

- 2.1. Nail Pathology
- 2.2. Dermatological Emergencies.
- 2.3. Pathologies of the Oral Mucosa.
- 2.4. Photodermatology.
- 2.5. Vascular Malformations and Hemangiomas.
- 2.6. Urticaria and Angioedema.
- 2.7. Magistral Formulas.









A unique, key, and decisive training experience to boos training experience to boost your professional development"





tech 22 | Methodology

At TECH we use the Case Method

In a given situation, what would you do? Throughout the program, you will be presented with multiple simulated clinical cases based on real patients, where you will have to investigate, establish hypotheses and, finally, resolve the situation. There is abundant scientific evidence on the effectiveness of the method. Specialists learn better, faster, and more sustainably over time.

With TECH you can experience a way of learning that is shaking the foundations of traditional universities around the world.



According to Dr. Gérvas, the clinical case is the annotated presentation of a patient, or group of patients, which becomes a "case", an example or model that illustrates some peculiar clinical component, either because of its teaching potential or because of its uniqueness or rarity. It is essential that the case is based on current professional life, trying to recreate the real conditions in professional medical practice.



Did you know that this method was developed in 1912 at Harvard for law students? The case method consisted of presenting students with real-life, complex situations for them to make decisions and justify their decisions on how to solve them. In 1924, Harvard adopted it as a standard teaching method"

The effectiveness of the method is justified by four fundamental achievements:

- Students who follow this method not only grasp concepts, but also develop their mental capacity by evaluating real situations and applying their knowledge.
- 2. The learning process has a clear focus on practical skills that allow the student to better integrate into the real world.
- 3. Ideas and concepts are understood more efficiently, given that the example situations are based on real-life.
- Students like to feel that the effort they put into their studies is worthwhile.
 This then translates into a greater interest in learning and more time dedicated to working on the course.






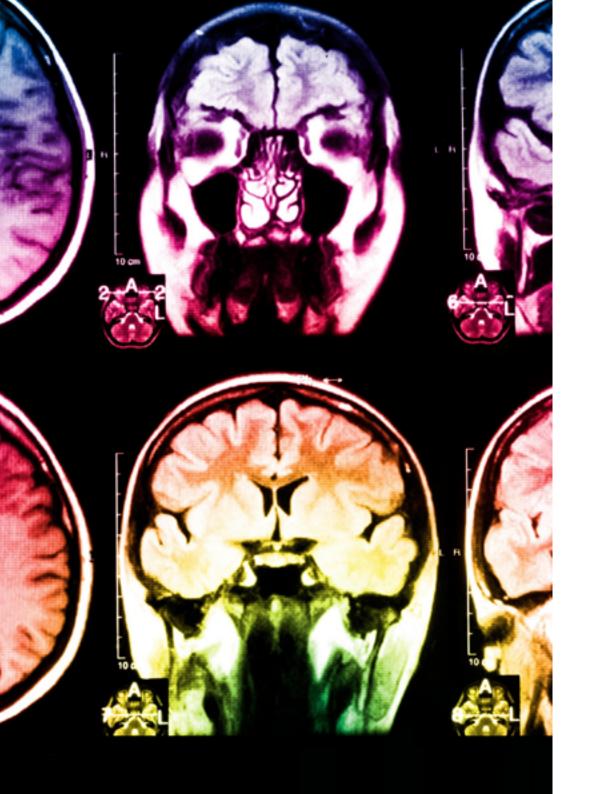
Re-Learning Methodology

At TECH we enhance the Harvard case method with the best 100% online teaching methodology available: Re-learning.

Our University is the first in the world to combine the study of clinical cases with a 100% online learning system based on repetition, combining a minimum of 8 different elements in each lesson, which represent a real revolution with respect to simply studying and analyzing cases.

The physician will learn through real cases and by solving complex situations in simulated learning environments. These simulations are developed using state-of-the-art software to facilitate immersive learning.





Methodology | 25 tech

At the forefront of world teaching, the Re-learning method has managed to improve the overall satisfaction levels of professionals who complete their studies, with respect to the quality indicators of the best Spanish-speaking online university (Columbia University).

With this methodology we have trained more than 250,000 physicians with unprecedented success, in all clinical specialties regardless of the surgical load. All this in a highly demanding environment, where the students have a strong socio-economic profile and an average age of 43.5 years.

Re-learning will allow you to learn with less effort and better performance, involving you more in your specialization, developing a critical mindset, defending arguments, and contrasting opinions: a direct equation to success.

In our program, learning is not a linear process, but rather a spiral (we learn, unlearn, forget, and re-learn). Therefore, we combine each of these elements concentrically.

The overall score obtained by our learning system is 8.01, according to the highest international standards.

tech 26 | Methodology

In this program you will have access to the best educational material, prepared with you in mind:



Study Material

All the teaching materials are specifically created for the course, by specialists who teach on the course, so that the teaching content is highly specific and precise.

This content is then adapted in an audiovisual format that will create our way of working online, with the latest techniques that allow us to offer you high quality in all of the material that we provide you with.



Latest Techniques and Procedures on Video

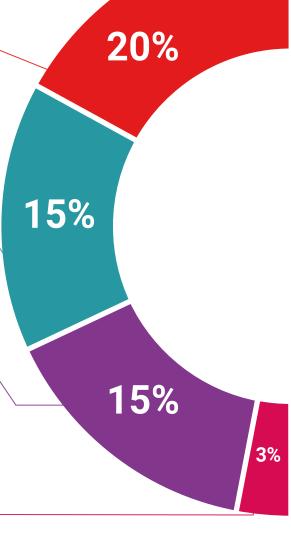
We introduce you to the latest techniques, to the latest educational advances, to the forefront of current medical techniques. All this, in first person, with the maximum rigor, explained and detailed for your assimilation and understanding. And best of all, you can watch them as many times as you want.



Interactive Summaries

We present the contents attractively and dynamically in multimedia lessons that include audio, videos, images, diagrams, and concept maps in order to reinforce knowledge.

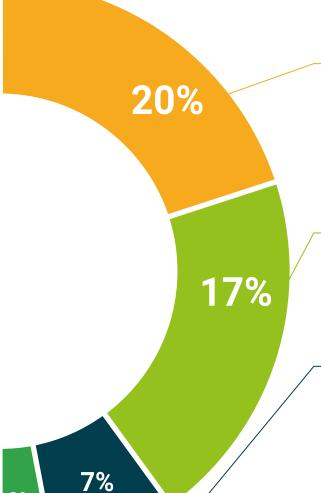
This unique multimedia content presentation training system was awarded by Microsoft as a "European Success Story".





Additional Reading

Recent articles, consensus documents, international guides. in our virtual library you will have access to everything you need to complete your training.



Expert-Led Case Studies and Case Analysis

Effective learning ought to be contextual. Therefore, we will present you with real case developments in which the expert will guide you through focusing on and solving the different situations: a clear and direct way to achieve the highest degree of understanding.



Testing & Re-Testing

We periodically evaluate and re-evaluate your knowledge throughout the program, through assessment and self-assessment activities and exercises: so that you can see how you are achieving your goals.



Classes

There is scientific evidence suggesting that observing third-party experts can be useful.



Learning from an expert strengthens knowledge and memory and generates confidence in our future difficult decisions.

Quick Action Guides



We offer you the most relevant contents of the course in the form of worksheets or quick action guides. A synthetic, practical, and effective way to help you progress in your learning.





tech 32 | Certificate

This program will allow you to obtain your **Postgraduate Certificate in Advances in Common Dermatological Lesions** endorsed by **TECH Global University**, the world's largest online university.

TECH Global University is an official European University publicly recognized by the Government of Andorra (*official bulletin*). Andorra is part of the European Higher Education Area (EHEA) since 2003. The EHEA is an initiative promoted by the European Union that aims to organize the international training framework and harmonize the higher education systems of the member countries of this space. The project promotes common values, the implementation of collaborative tools and strengthening its quality assurance mechanisms to enhance collaboration and mobility among students, researchers and academics.

This **TECH Global University** title is a European program of continuing education and professional updating that guarantees the acquisition of competencies in its area of knowledge, providing a high curricular value to the student who completes the program.

Title: Postgraduate Certificate in Advances in Common Dermatological Lesions

Modality: online

Duration: 12 weeks

Accreditation: 12 ECTS



POSTGRADUATE CERTIFICATE

in

Advances in Common Dermatological Lesions

This is a qualification awarded by this University, with 11 ECTS credits and equivalent to 275 hours, with a start date of dd/mm/yyyy and an end date of dd/mm/yyyy.

TECH is a Private Institution of Higher Education recognized by the Ministry of Public Education as of June 28, 2018.

June 17, 2020

Tere Guevara Navarro

nis qualification must always be accompanied by the university degree issued by the competent authority to practice professionally in each countries.

re TECH Code: AFWORD23S techtitute.com/certificat

^{*}Apostille Convention. In the event that the student wishes to have their paper diploma issued with an apostille, TECH Global University will make the necessary arrangements to obtain it, at an additional cost.

tech global university



Postgraduate Certificate

Advances in Common Dermatological Lesions

- » Modality: online
- » Duration: 12 weeks
- » Certificate: TECH Global University
- » Credits: 12 ECTS
- » Schedule: at your own pace
- » Exams: online

