



Postgraduate Certificate

Advanced Life Support

» Modality: online

» Duration: 6 weeks

» Certificate: TECH Global University

» Credits: 4 ECTS

» Schedule: at your own pace

» Exams: online

Website: www.techtitute.com/us/medicine/postgraduate-certificate/advanced-life-support

Index

02 Objectives Introduction p. 8 p. 4 03 05 Course Management Methodology **Structure and Content** p. 12 p. 12 p. 16 06

Certificate

p. 24



This Postgraduate Certificate is aimed at updating the medical professional's knowledge of the latest advances in the procedures to be performed in order to be able to confidently face a situation of cardiorespiratory arrest in adult and pediatric patients.

This is done according to the latest recommendations of the main international scientific institutions in advanced life support, in a practical way and adapted to their needs.



tech 06 | Introduction

There is sufficient evidence to demonstrate that early recognition of cardiorespiratory arrest, activation and adequate response of emergency systems, early initiation of CPR maneuvers and defibrillation can reduce mortality and its sequelae.

Survival from sudden cardiac arrest is determined by the quality of the scientific evidence supported by international guidelines or recommendations, and by the quality of the scientific evidence that supports them. Given that in October 2015, the International Consensus document on the Science of Cardiopulmonary Resuscitation and Cardiovascular Emergency Care with Treatment Recommendations (CoSTR) 2015 was made public through the ILCOR Committee (The International Liasion Committee on Resuscitation), it seemed necessary to develop this Postgraduate Certificate in Advanced Life Support. The aim of this course is to update professionals' knowledge in Advanced Life Support based on certain quality and safety standards, and it is oriented to the specific training for medical professionals who wish to get up to date in this field.

This **Postgraduate Certificate in Advanced Life Support** contains the most complete and up-to-date scientific program on the market. The most important features include:

- Clinical cases presented by experts in cardiopulmonary resuscitation
- The graphic, schematic, and practical contents with which they are created, provide scientific and practical information on the disciplines that are essential for professional practice
- Diagnostic and therapeutic innovations on acting before cardiovascular emergencies
- An algorithm-based interactive learning system for decision-making in the different clinical situations presented throughout the course
- It also includes advanced life support maneuvers, according to the latest recommendations of the main international organizations (ILCOR and AHA)
- All of this will be complemented by theoretical lessons, questions to the expert, debate forums on controversial topics, and individual reflection assignments.
- Content that is accessible from any fixed or portable device with an Internet connection



Update your knowledge through the Postgraduate Certificate in Advanced Life Support in a practical way and adapted to your needs"

Introduction | 07 tech



This Postgraduate Certificate is the best investment you can make when selecting a refresher program, for two reasons: in addition to updating your knowledge in Advanced Life Support, you will obtain a qualification from TECH Global University"


Forming part of the teaching staff is a group of professionals from the field of emergencies, who contribute the experience of their work to this training, as well as a group of renowned specialists, recognized by esteemed scientific communities.

The multimedia content developed with the latest educational technology will provide the professional with situated and contextual learning, i.e., a simulated environment that will provide an immersive academic program to train in real situations.

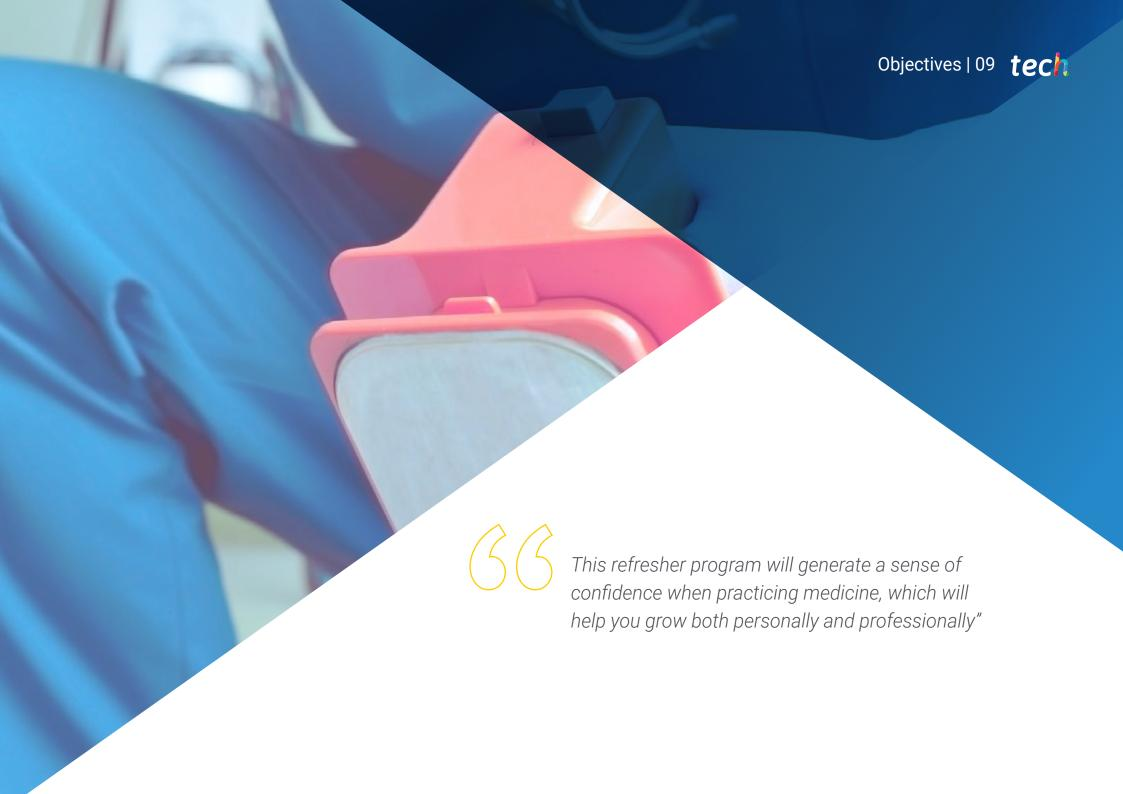
The design of this program is based on problem-based learning, through which the physician must try to solve the different professional practice situations that arise throughout the course. For this purpose, the they will have the help of an innovative interactive video system made by leading experts in the field of emergencies who have extensive teaching experience.

This online methodology allows you to practice in a simulated environment through clinical cases.

Make the most of the opportunity to update your knowledge in advanced life support of patients.







tech 10 | Objectives



General Objective

• Update the knowledge and skills required to maintain advanced life support to be able to face a situation of cardiorespiratory arrest with guarantees






Specific Objectives

- Develop advanced life support techniques according to new international guidelines and recommendations
- Differentiate between the concepts of accidents, emergencies and disasters
- Identify the fundamentals of emergency health care
- Apply clinical and non-clinical professional skills in emergency and disaster medicine
- Use medical records in the emergency department and understand the most relevant legal and ethical aspects of health care in emergencies
- Prioritize, organize and manage patient care in the most efficient way through triage
- Understand the basic workings of an emergency coordination center
- Identify the equipment and the communication systems in an EMS
- Describe the concept of continuity of care and hospital transfer
- Apply up-to-date basic and advanced CPR techniques for all ages
- Correctly use an automatic external defibrillator
- Describe and apply the procedures for neonatal resuscitation
- * Handle drugs frequently used in emergency medicine



Make the most of the opportunity and take the step to get up to date on the latest developments of Advanced Life Support"






International Guest Director

Dr. Fadi Salah Issa has become one of the world's leading experts in the field of **Emergency Medicine.** For more than 20 years he has developed a tireless work in this subspecialty of **Urgencies and Emergencies.**

A work that starts from his performance as an emergency physician at the **King Faisal Specialist Hospital & Research Centre,** where he implemented a new system and rapid care facility that reduced waiting times for patients. This allowed him to improve care and more efficiently handle complex cases of oncology, transplant patients and congenital diseases. Thanks to his deep interest in providing the best healthcare response to disaster situations, Salah Issa has turned his efforts to academia and research, promoting specialized and continuous education for medical professionals.

In this regard, he is the **Director of Education for the Disaster Medicine Fellowship** at the BIMC Medical Havard Medical School. A role that joins the co-supervision of the European Disaster Medicine Thesis Board at the University of Eastern Piedmont. His impact in this area has been positive, contributing to the better preparation of health workers. In addition, his concern for humanitarian work has led him to become involved in the **World Association of Disaster and Emergency Medicine (WADEM)**, where he serves as chairman of the special interest group against terrorism.

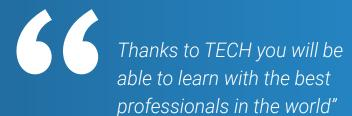
In this line, his scientific studies also include his analysis of **attacks on educational institutions,** the prevention of post-traumatic stress and the promotion of the resilience of healthcare personnel in the face of COVID-19, **anti-terrorist medicine** and the analysis of variability in the training of expatriate pre-hospital providers in Bahrain



Dr. Salah Issa, Fadi

- · Emergency Physician specialized in Emergency Medicine
- Co-supervisor of the European Disaster Medicine Thesis Board at the University of Eastern Piedmont
- Director of Education for the BIMC Disaster Medicine Fellowship at Harvard Medical School BIMC Physicians
- Director of Disaster Preparedness Education Initiatives at Harvard Medical School BIDMC Physicians
- · Research Fellowship in Disaster Medicine at Harvard Medical School
- · Emergency Physician at King Faisal Especialist Hospital & Research Centre
- Team Leader and Emergency Physician at Armed Forces Hospitals-Southern Region, Khamis Mushayt, KSA
- Bachelor of Medicine and Surgery, University of Medicine and Pharmacology, Cariova, Romania

- Disaster Medicine and Emergency Management from Harvard Medical School Medical Doctors in BIDMC
- Master's Degree in Disaster Medicine from the University of Piemonte Orientale, Italy
- Chairman of the Counterterrorism Special Interest Group of the World Association of Disaster and Emergency Medicine (WADEM)
- · Fellow of the Academy of Harvard Medical School



tech 16 | Course Management

Management



Dr. Vicente Francisco Roig D´Cunha-Kamath

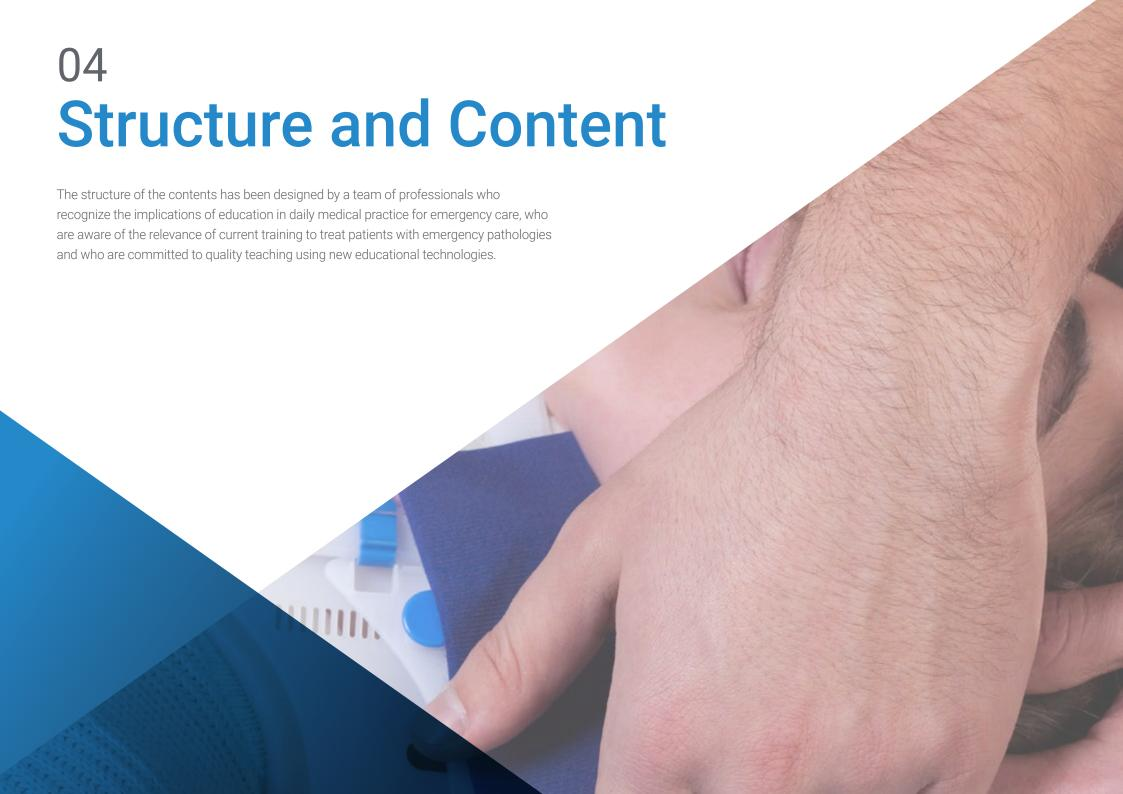
- · Degree in Medicine from the University of Valencia
- Specialist via MIR in Family and Community Medicine
- Assistant Physician of the Emergency Medicine Department at the Clinical University Hospital of Valencia
- Professor of Human Anatomy at the European University of Valencia.
- Physician at the Valencia Health and Community Foundation.
- · Doctor for the ASCIRES group

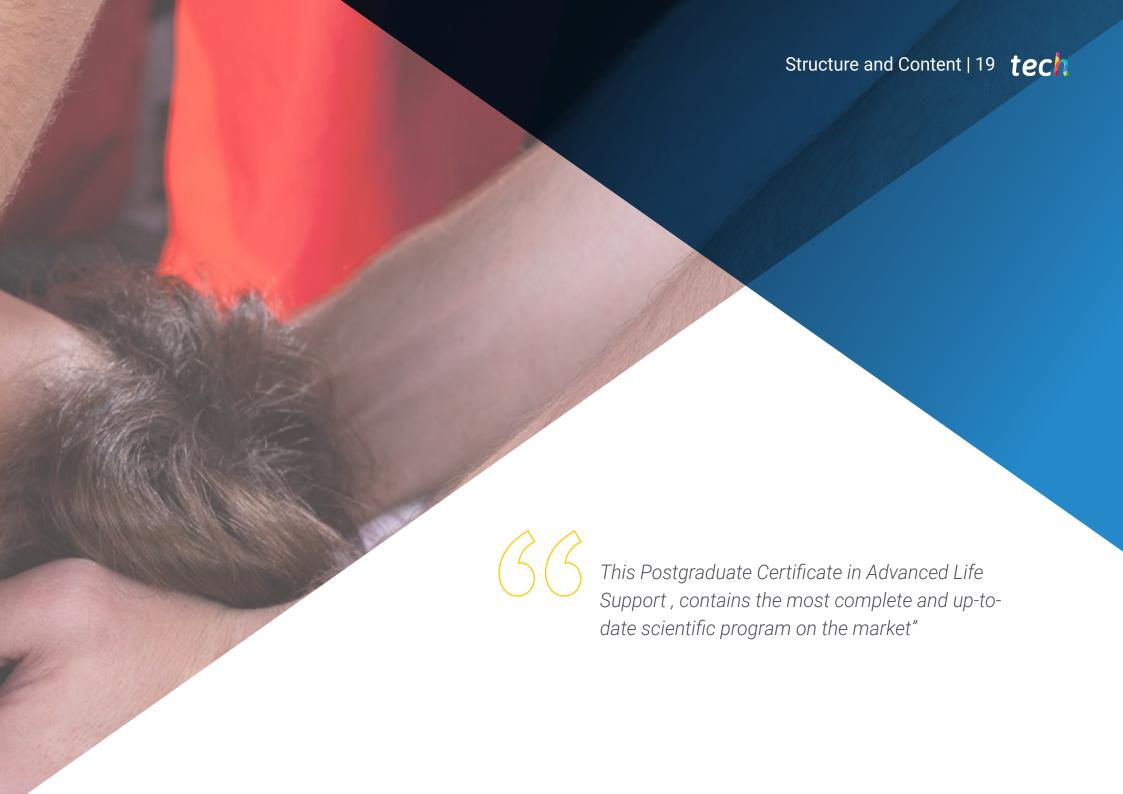
Professors

Dr. Brasó Aznar, José Vicente

- Hospital Emergency Physician
- Associate Professor of Emergency Medicine at the Faculty of Medicine of the University of Valencia.
- Head of Department Emergency Medicine. Ribera University Hospital







tech 20 | Structure and Content

Module 1. General Aspects

- 1.1. Definitions and Concepts
- 1.2. Comprehensive Study of Health Emergencies
- 1.3. Bioethics in Emergencies and Disasters
 - 1.3.1. Bioethics
 - 1.3.2. Legislation

Module 2. Advanced Cardiovascular Support

- 2.1. Basic Life Support in Adults
 - 2.1.1. Basic Life Support with Automatic External Defibrillator
 - 2.1.2. Foreign Object Airway Obstruction
- 2.2. Action in Response to Bradyarrhythmias
- 2.3. Action in Response to Tachyarrhythmias
- 2.4. Advanced Life Support in Adults
 - 2.4.1. Advanced Airway Management
 - 2.4.2. Arrhythmia Treatment
 - 2.4.3. Infusion Routes and Drugs
 - 2.4.4. Rapid Intubation Sequence
- 2.5. Advanced Pediatric and Neonatal Life Support
 - 2.5.1. Basic Life Support and AED in Children
 - 2.5.2. Airway and Ventilation in Pediatrics
 - 2.5.3. Infusion Routes and Drugs, Diagnosis and Treatment of Arrhythmias
 - 2.5.4. Neonatal Resuscitation
- 2.6. Advanced Life Support in Serious Trauma Patients.
- 2.7. Advanced Life Support in Special Cases.





A unique, key, and decisive training experience to boost your professional development"







tech 24 | Methodology

At TECH we use the Case Method

What should a professional do in a given situation? Throughout the program, students will face multiple simulated clinical cases, based on real patients, in which they will have to do research, establish hypotheses, and ultimately resolve the situation. There is an abundance of scientific evidence on the effectiveness of the method. Specialists learn better, faster, and more sustainably over time.

With TECH you will experience a way of learning that is shaking the foundations of traditional universities around the world.



According to Dr. Gérvas, the clinical case is the annotated presentation of a patient, or group of patients, which becomes a "case", an example or model that illustrates some peculiar clinical component, either because of its teaching power or because of its uniqueness or rarity. It is essential that the case is based on current professional life, trying to recreate the real conditions in the physician's professional practice.



Did you know that this method was developed in 1912, at Harvard, for law students? The case method consisted of presenting students with real-life, complex situations for them to make decisions and justify their decisions on how to solve them. In 1924, Harvard adopted it as a standard teaching method"

The effectiveness of the method is justified by four fundamental achievements:

- Students who follow this method not only achieve the assimilation of concepts, but also a development of their mental capacity, through exercises that evaluate real situations and the application of knowledge.
- 2. Learning is solidly translated into practical skills that allow the student to better integrate into the real world.
- 3. Ideas and concepts are understood more efficiently, given that the example situations are based on real-life.
- 4. Students like to feel that the effort they put into their studies is worthwhile. This then translates into a greater interest in learning and more time dedicated to working on the course.





Relearning Methodology

At TECH we enhance the case method with the best 100% online teaching methodology available: Relearning.

This university is the first in the world to combine the study of clinical cases with a 100% online learning system based on repetition, combining a minimum of 8 different elements in each lesson, a real revolution with respect to the mere study and analysis of cases.

Professionals will learn through real cases and by resolving complex situations in simulated learning environments. These simulations are developed using state-of-the-art software to facilitate immersive learning.



Methodology | 27 tech

At the forefront of world teaching, the Relearning method has managed to improve the overall satisfaction levels of professionals who complete their studies, with respect to the quality indicators of the best online university (Columbia University).

With this methodology, more than 250,000 physicians have been trained with unprecedented success in all clinical specialties regardless of surgical load. Our pedagogical methodology is developed in a highly competitive environment, with a university student body with a strong socioeconomic profile and an average age of 43.5 years old.

Relearning will allow you to learn with less effort and better performance, involving you more in your specialization, developing a critical mindset, defending arguments, and contrasting opinions: a direct equation to success.

In our program, learning is not a linear process, but rather a spiral (learn, unlearn, forget, and re-learn). Therefore, we combine each of these elements concentrically.

The overall score obtained by TECH's learning system is 8.01, according to the highest international standards.

tech 28 | Methodology

This program offers the best educational material, prepared with professionals in mind:



Study Material

All teaching material is produced by the specialists who teach the course, specifically for the course, so that the teaching content is highly specific and precise.

These contents are then applied to the audiovisual format, to create the TECH online working method. All this, with the latest techniques that offer high quality pieces in each and every one of the materials that are made available to the student.



Surgical Techniques and Procedures on Video

TECH introduces students to the latest techniques, the latest educational advances and to the forefront of current medical techniques. All of this in direct contact with students and explained in detail so as to aid their assimilation and understanding. And best of all, you can watch the videos as many times as you like.



Interactive Summaries

The TECH team presents the contents attractively and dynamically in multimedia lessons that include audio, videos, images, diagrams, and concept maps in order to reinforce knowledge.

This exclusive educational system for presenting multimedia content was awarded by Microsoft as a "European Success Story".





Additional Reading

Recent articles, consensus documents and international guidelines, among others. In TECH's virtual library, students will have access to everything they need to complete their course.

Expert-Led Case Studies and Case Analysis

Effective learning ought to be contextual. Therefore, TECH presents real cases in which the expert will guide students, focusing on and solving the different situations: a clear and direct way to achieve the highest degree of understanding.



Testing & Retesting

We periodically evaluate and re-evaluate students' knowledge throughout the program, through assessment and self-assessment activities and exercises, so that they can see how they are achieving their goals.



Classes

There is scientific evidence on the usefulness of learning by observing experts.

The system known as Learning from an Expert strengthens knowledge and memory, and generates confidence in future difficult decisions.



Quick Action Guides

TECH offers the most relevant contents of the course in the form of worksheets or quick action guides. A synthetic, practical, and effective way to help students progress in their learning.









tech 26 | Certificate

This program will allow you to obtain your **Postgraduate Certificate in Advanced Life Support** endorsed by **TECH Global University**, the world's largest online university.

TECH Global University is an official European University publicly recognized by the Government of Andorra (*official bulletin*). Andorra is part of the European Higher Education Area (EHEA) since 2003. The EHEA is an initiative promoted by the European Union that aims to organize the international training framework and harmonize the higher education systems of the member countries of this space. The project promotes common values, the implementation of collaborative tools and strengthening its quality assurance mechanisms to enhance collaboration and mobility among students, researchers and academics.

This **TECH Global University** title is a European program of continuing education and professional updating that guarantees the acquisition of competencies in its area of knowledge, providing a high curricular value to the student who completes the program.

Title: Postgraduate Certificate in Advanced Life Support

Modality: online

Duration: 6 weeks

Accreditation: 4 ECTS



Mr./Ms. _____, with identification document _____ has successfully passed and obtained the title of:

Postgraduate Certificate in Advanced Life Support

This is a program of 120 hours of duration equivalent to 4 ECTS, with a start date of dd/mm/yyyy and an end date of dd/mm/yyyy.

TECH Global University is a university officially recognized by the Government of Andorra on the 31st of January of 2024, which belongs to the European Higher Education Area (EHEA).

In Andorra la Vella, on the 28th of February of 2024



use TECH Code: AEWORD23S techtitute com/certificates

tech global university

Postgraduate Certificate Advanced Life Support

- » Modality: online
- » Duration: 6 weeks
- » Certificate: TECH Global University
- » Credits: 4 ECTS
- » Schedule: at your own pace
- » Exams: online

