





Postgraduate Certificate

Acquired Brain Injury Evaluation for Rehabilitation Physicians

Course Modality: Online

Duration: 6 weeks

Certificate: TECH Technological University

Official No of hours: 100 h.

Website: www.techtitute.com/medicine/postgraduate-certificate/acquired-brain-injury-evaluation-rehabilitation-physicians

Index

 $\begin{array}{c|c} 01 & 02 \\ \hline & & \\ \hline 03 & 04 & 05 \\ \hline & & \\ \hline & & \\ \hline \end{array}$

p. 28



tech 06 | Introduction

Stroke is currently the leading cause of disability This, coupled with the public's awareness of the need for specialized professionals, is leading to an increase in the demand for physiotherapists who are able to understand how the nervous system works after an injury and how to get the most out of it to minimize the after-effects of the injury.

In addition, we are living in an era of great advances in the field of Neuroscience, as well as Physiotherapy as a science, which forces us to have to update our knowledge both about the functioning of the nervous system, as well as how to evaluate and therapeutically approach a person with ACD, since each injury is different and will manifest itself in a different way in each patient.

This program is intended to be a compendium of the most up-to-date evidence and scientific knowledge about the nervous system and its rehabilitation when it is injured in a traumatic way. As a result, it is a Program capable of specializing the rehabilitation physician who has never dealt with people with ABI and, nevertheless, is interested in having his or her professional future related to this type of patient.

Likewise, the professional who is already a Rehabilitation Physician, whether or not dealing with ACD, will find a space to update their knowledge and become highly specialized in this group of patients.

On the other hand, by understanding so much information about Neuroscience and functionality, it can be a useful tool for the Rehabilitation Physician who needs to know the ins and outs of the nervous system to better understand and address the injury or therapeutic need in a general way.

This Postgraduate Certificate in Acquired Brain Injury Evaluation for Rehabilitation Physicians contains the most complete and up-to-date scientific program on the market. The most important features of the program include:

- Development of case studies presented by experts in Acquired Brain Injury Evaluation for Rehabilitation Physicians
- The graphic, schematic, and practical contents with which they are created provide scientific and practical information on the disciplines that are essential for professional practice
- New developments on Acquired Brain Injury Evaluation for Rehabilitation Physicians
- It contains practical exercises where the self-evaluation process can be carried out to improve learning
- With special emphasis on innovative methodologies in Acquired Brain Injury Evaluation for Rehabilitation Physicians
- All of this will be complemented by theoretical lessons, questions to the expert, debate forums on controversial topics, and individual reflection assignments
- Content that is accessible from any fixed or portable device with an Internet connection



Up to date knowledge through the Postgraduate Certificate in Acquired Brain Injury Evaluation for Rehabilitation Physicians"

Introduction | 07 tech



This program is the best investment you can make for two reasons: in addition to updating your knowledge in Acquired Brain Injury Evaluation for Rehabilitation Physicians, you will obtain a Postgraduate Certificate from TECH Technological University"

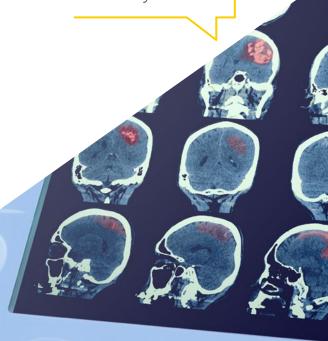
It includes in its teaching staff professionals belonging to the field of Acquired Brain Injury Evaluation for Rehabilitation Physicians, who contribute to this education the experience of their work, as well as leading specialists belonging to prestigious societies and universities.

Thanks to its multimedia content developed with the latest educational technology, they will allow the professional a situated and contextual learning, that is to say, a simulated environment that will provide an immersive learning programmed to train in real situations.

The design of this program is based on Problem-Based Learning, by means of which the student must try to solve the different professional practice situations that arise throughout the program. To do so, the student will be assisted by an innovative interactive video system created by recognized experts in the field of Acquired Brain Injury Evaluation for Rehabilitation Physicians with extensive teaching experience.

Increase your decision-making confidence by updating your knowledge through this Postgraduate Certificate.

Take the opportunity to learn about the latest advances in Acquired Brain Injury Evaluation for Rehabilitation Physicians.








tech 10 | Objectives



General Objectives

- Learn to locate the different anatomical structures of the region
- Identify the pathologies for a correct treatment of ultrasound-guided rehabilitation medicine
- Define the limits of ultrasound
- Learning the use of ultrasound in the context of the competences of the Rehabilitation Physician








Specific Objectives

- Interpret the radiological findings in a CAT scan
- Interpret the radiological findings in MRI
- Learn examination techniques for the differential diagnosis of the different neurological signs and symptoms
- Know the pathological reflexes and identify them
- Conduct a review of assessment scales and tests
- Learn to write physiotherapy reports
- Learn to interpret medical reports or reports from other specialists in order to extract the relevant information

Update your knowledge through this Postgraduate Program in Acquired Brain Injury Evaluation for Rehabilitation Physicians.







tech 14 | Course Management

Management



Ms. De Andrés Garrido, Berta

- Neurophysiotherapist at the Neurological Rehabilitation Center in Neurointegra
- Diploma in Physiotherapy
- Master's Degree in Neurological Physiotherapy of Adults and Children
- Master's Degree in Neurological Physiotherapy

Professors

Mr. Mariño Estelrrich, Ignacio

- Physiotherapist in Sant Joan de Deú de Martorell Hospital (Barcelona)
- Degree in Physiotherapy
- Master's Degree in Neurophysiotherapy
- Master's Degree in Management, Administration and Entrepreneurship of Health Care Centers and Social Services

Ms. Bacardit Riu, Laura

- · Physiotherapist. MIT
- Diploma in Physiotherapy
- Master's Degree in Neurorehabilitation in the Guttmann Institute (UAB)
- Specialist in Neurosciences, Aquatic Therapu and Therapeutic Exercise

Ms. Ferreiro Pardo, Tatiana

- Physiotherapist in the Teresa Herrera Mother and Child Hospital in A Coruña
- Degree in Physiotherapy
- Master's Degree in Neuroscience with a major in Medical Neurobiology
- Specialist in the evaluation and treatment of adult neurological patients
- Specialist in the treatment and evaluation of pediatric patients with neurological alterations and collaboration with the virtual reality development programs for physical rehabilitation



Course Management | 15 tech

Dr. Lerma Lara, Sergio

- Professor and Researcher at La Salle University Center
- Dean of the Faculty of Health Sciences. La Salle Higher Center for University Studies. UAM
- Researcher in the Biomedical Research Foundation of the Niño Jesús Children's University Hospital
- Diploma in Physiotherapy
- PhD in Physiotherapy

Mr. Díez, Óscar

- Clinical Manager in Neurem Functional Recovery SCP
- Physiotherapist

Mr. Ignacio Lafuente, Ignacio

Self-Employed Physiotherapist

Dr. Vázquez Sánchez, Fernando

• Neurologist. Burgos University Hospital

Mr. Entrena, Álvaro

- Uner Rehabilitation Clinic
- Physiotherapist

Ms. Moral Saiz, Beatriz

- La Salle Functional Rehabilitation Institute
- Physiotherapist. MSc

Ms. Piñel Cabas, Inmaculada

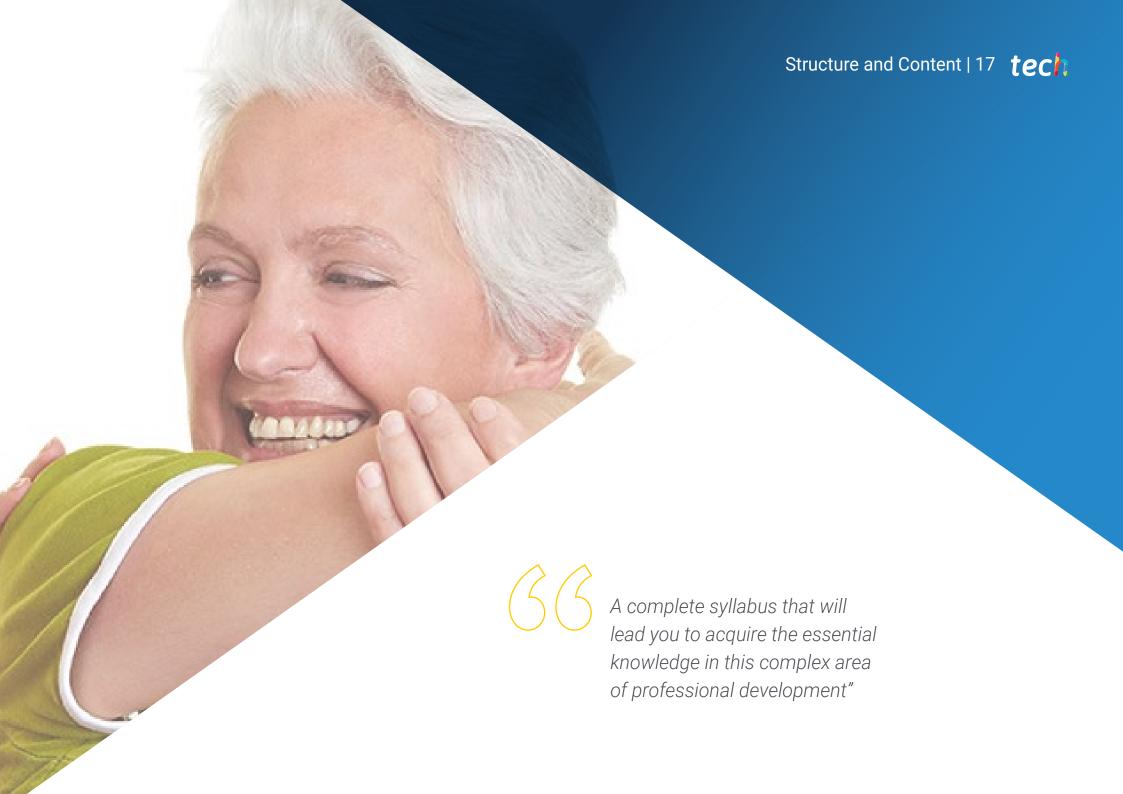
- Occupational Neurotherapist
- Neurointegra

Ms. Campos, Julia

Neurophysiotherapist in Neurodem Clinic

Structure and Content





tech 18 | Structure and Content

Module 1. Assessment of a Patient with ABI

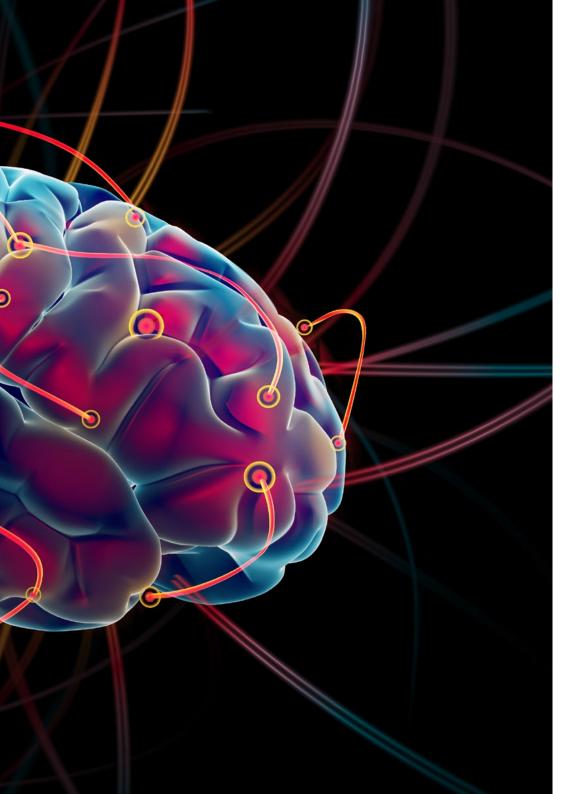
- 1.1. Medical History
- 1.2. Neuroimaging
 - 1.2.1. Structural
 - 1.2.2. Functional Criteria
- 1.3. Neurological Examination
 - 1.3.1. Cranial Nerves
 - 1.3.2. Pathological Reflexes
 - 1.3.3. Muscular
 - 1.3.3.1. Osteotendinous Reflexes
 - 1.3.3.2. Tone
 - 1.3.3.3. Strength
 - 1.3.4. Sensitivity.
 - 1.3.4.1. Sensitivity.
 - 1.3.4.2. Gnosias
 - 1.3.5. Coordination
 - 1.3.6. Balance
 - 1.3.7. March
 - 1.3.8. Manipulation
- 1.4. Neurological Assessment Scales
- 1.5. Writing the Report
 - 1.5.1. Writing a Physiotherapy Report
 - 1.5.2. Interpretation of Medical Information















tech 22 | Methodology

At TECH we use the Case Method

What should a professional do in a given situation? Throughout the program, students will face multiple simulated clinical cases, based on real patients, in which they will have to do research, establish hypotheses, and ultimately resolve the situation. There is an abundance of scientific evidence on the effectiveness of the method. Specialists learn better, faster, and more sustainably over time.

With TECH you will experience a way of learning that is shaking the foundations of traditional universities around the world.



According to Dr. Gérvas, the clinical case is the annotated presentation of a patient, or group of patients, which becomes a "case", an example or model that illustrates some peculiar clinical component, either because of its teaching power or because of its uniqueness or rarity. It is essential that the case is based on current professional life, trying to recreate the real conditions in the physician's professional practice.



Did you know that this method was developed in 1912, at Harvard, for law students? The case method consisted of presenting students with real-life, complex situations for them to make decisions and justify their decisions on how to solve them. In 1924, Harvard adopted it as a standard teaching method"

The effectiveness of the method is justified by four fundamental achievements:

- Students who follow this method not only achieve the assimilation of concepts, but also a development of their mental capacity, through exercises that evaluate real situations and the application of knowledge.
- 2. Learning is solidly translated into practical skills that allow the student to better integrate into the real world.
- 3. Ideas and concepts are understood more efficiently, given that the example situations are based on real-life.
- 4. Students like to feel that the effort they put into their studies is worthwhile. This then translates into a greater interest in learning and more time dedicated to working on the course.





Relearning Methodology

At TECH we enhance the case method with the best 100% online teaching methodology available: Relearning.

This university is the first in the world to combine the study of clinical cases with a 100% online learning system based on repetition, combining a minimum of 8 different elements in each lesson, a real revolution with respect to the mere study and analysis of cases.

Professionals will learn through real cases and by resolving complex situations in simulated learning environments. These simulations are developed using state-of-the-art software to facilitate immersive learning.



Methodology | 25 tech

At the forefront of world teaching, the Relearning method has managed to improve the overall satisfaction levels of professionals who complete their studies, with respect to the quality indicators of the best online university (Columbia University).

With this methodology, more than 250,000 physicians have been trained with unprecedented success in all clinical specialties regardless of surgical load. Our pedagogical methodology is developed in a highly competitive environment, with a university student body with a strong socioeconomic profile and an average age of 43.5 years old.

Relearning will allow you to learn with less effort and better performance, involving you more in your specialization, developing a critical mindset, defending arguments, and contrasting opinions: a direct equation to success.

In our program, learning is not a linear process, but rather a spiral (learn, unlearn, forget, and re-learn). Therefore, we combine each of these elements concentrically.

The overall score obtained by TECH's learning system is 8.01, according to the highest international standards.

tech 26 | Methodology

This program offers the best educational material, prepared with professionals in mind:



Study Material

All teaching material is produced by the specialists who teach the course, specifically for the course, so that the teaching content is highly specific and precise.

These contents are then applied to the audiovisual format, to create the TECH online working method. All this, with the latest techniques that offer high quality pieces in each and every one of the materials that are made available to the student.



Surgical Techniques and Procedures on Video

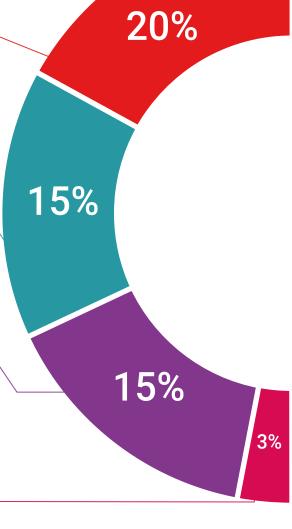
TECH introduces students to the latest techniques, the latest educational advances and to the forefront of current medical techniques. All of this in direct contact with students and explained in detail so as to aid their assimilation and understanding. And best of all, you can watch the videos as many times as you like.



Interactive Summaries

The TECH team presents the contents attractively and dynamically in multimedia lessons that include audio, videos, images, diagrams, and concept maps in order to reinforce knowledge.

This exclusive educational system for presenting multimedia content was awarded by Microsoft as a "European Success Story".





Additional Reading

Recent articles, consensus documents and international guidelines, among others. In TECH's virtual library, students will have access to everything they need to complete their course.

Expert-Led Case Studies and Case Analysis

Effective learning ought to be contextual. Therefore, TECH presents real cases in which the expert will guide students, focusing on and solving the different situations: a clear and direct way to achieve the highest degree of understanding.



Testing & Retesting

We periodically evaluate and re-evaluate students' knowledge throughout the program, through assessment and self-assessment activities and exercises, so that they can see how they are achieving their goals.



Classes

There is scientific evidence on the usefulness of learning by observing experts.

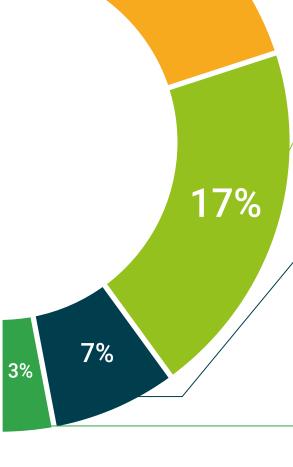
The system known as Learning from an Expert strengthens knowledge and memory, and generates confidence in future difficult decisions.



Quick Action Guides

TECH offers the most relevant contents of the course in the form of worksheets or quick action guides. A synthetic, practical, and effective way to help students progress in their learning.









tech 30 | Certificate

This Postgraduate Certificate in Acquired Brain Injury Evaluation for Rehabilitation Physicians contains the most complete and up-to-date scientific program on the market.

After student has passed the assessments, they will receive their corresponding **Postgraduate Certificate** issued by **TECH Technological University** via tracked delivery*.

The certificate issued by **TECH Technological University** will reflect the qualification obtained in the **Postgraduate Certificate**, and meets the requirements commonly demanded by labor exchanges, competitive examinations, and professional career evaluation committees.

Title: Postgraduate Certificate in Acquired Brain Injury Evaluation for Rehabilitation Physicians

Official No of Hours: 100 h.



^{*}Apostille Convention. In the event that the student wishes to have their paper certificate issued with an apostille, TECH EDUCATION will make the necessary arrangements to obtain it, at an additional cost.



Postgraduate Certificate

Acquired Brain Injury **Evaluation for Rehabilitation** Physicians

Course Modality: Online

Duration: 6 weeks

Certificate: TECH Technological University

Official No of hours: 100 h.

