



Postgraduate Certificate

Rendering, Lighting and Posing of 3D Models

» Modality: online

» Duration: 6 weeks

» Certificate: TECH Technological University

» Dedication: 16h/week

» Schedule: at your own pace

» Exams: online

Website: www.techtitute.com/in/information-technology/postgraduate-certificate/rendering-lighting-posing-3d-models

Index

 $\begin{array}{c|c} 01 & 02 \\ \hline & & Objectives \\ \hline 03 & 04 & 05 \\ \hline & & Course Management & Structure and Content \\ \hline & & & p. 12 & p. 16 & Methodology \\ \hline \end{array}$

06

Certificate

p. 28





tech 06 | Introduction

Lighting, rendering and posing of 3D models is fundamental in the industry not only to improve the quality and realism of the final result, but also to know how to structure a better presentation of all professional work. Many computer scientists do not have all the important skills in this area, so they are also unable to develop a quality portfolio that will attract potential clients or high-level studios.

The Postgraduate Certificate offers a complete training and specialization in Rendering, Lighting and 3D Model Posing. At the same time, it also delves into the rendering process itself, in order to save the student's work time and thus improve their daily methodology. You will learn to use the most commonly used tools such as Zbrush, Maya o Mixamo, so that you will be able to adapt to any work environment.

The degree, moreover, is taught completely online. This means that the student can download all the didactic material from the first day of the program, being able to access it on any device with an internet connection. This is a great advantage and convenience for students seeking to combine their personal responsibilities with high-level training.

This **Postgraduate Certificate in Rendering, Lighting and Posing of 3D Models** contains the most complete and up-to-date educational program on the market. The most important features include:

- The development of case studies presented by experts in Rendering,
 Lighting and Posing of 3D Models
- The graphic, schematic, and eminently practical contents with which they are created, provide practical information on the disciplines that are essential for professional practice
- Practical exercises where self-assessment can be used to improve learning
- Its special emphasis on innovative methodologies
- Theoretical lessons, questions to the expert, debate forums on controversial topics, and individual reflection assignments
- Content that is accessible from any fixed or portable device with an Internet connection



In the dizzying technological revolution we live in, studying for a Postgraduate Certificate is a differentiating factor that will make you more competitive"



You will get your Postgraduate Certificate in Rendering, Lighting and Posing of 3D Models directly without the need to do a final work"

The program's teaching staff includes professionals from the sector who contribute their work experience to this training program, as well as renowned specialists from leading societies and prestigious universities.

The multimedia content, developed with the latest educational technology, will provide the professional with situated and contextual learning, i.e., a simulated environment that will provide immersive training programmed to train in real situations.

This program is designed around Problem-Based Learning, whereby the professional must try to solve the different professional practice situations that arise during the academic year. For this purpose, the student will be assisted by an innovative interactive video system created by renowned and experienced experts.

This program will address your concerns and aspirations, receiving the best support and advice in 3D modeling that you can ask for.

Design the 3D models of video games that you love to make with the help of the best professionals.







tech 10 | Objectives



General Objectives

- Expand knowledge of human and animal anatomy in order to develop hyper-realistic creatures
- Master retopology, UVs and texturing to perfect the models created
- Create an optimal and dynamic workflow to work more efficiently with 3D modeling
- Have the skills and knowledge most in demand in the 3D industry to be able to apply for the best jobs









Specific Objectives

- Discover advanced lighting and photography concepts to sell models more efficiently
- Develop the learning of model posing by means of different techniques
- Delve into the development of a rig in Maya for the subsequent possible animation of the model
- Observe the control and use of the rendering of the model, bringing out all its details



Develop the skills you need to be successful in the field of organic 3D model posing"





tech 14 | Course Management

Management

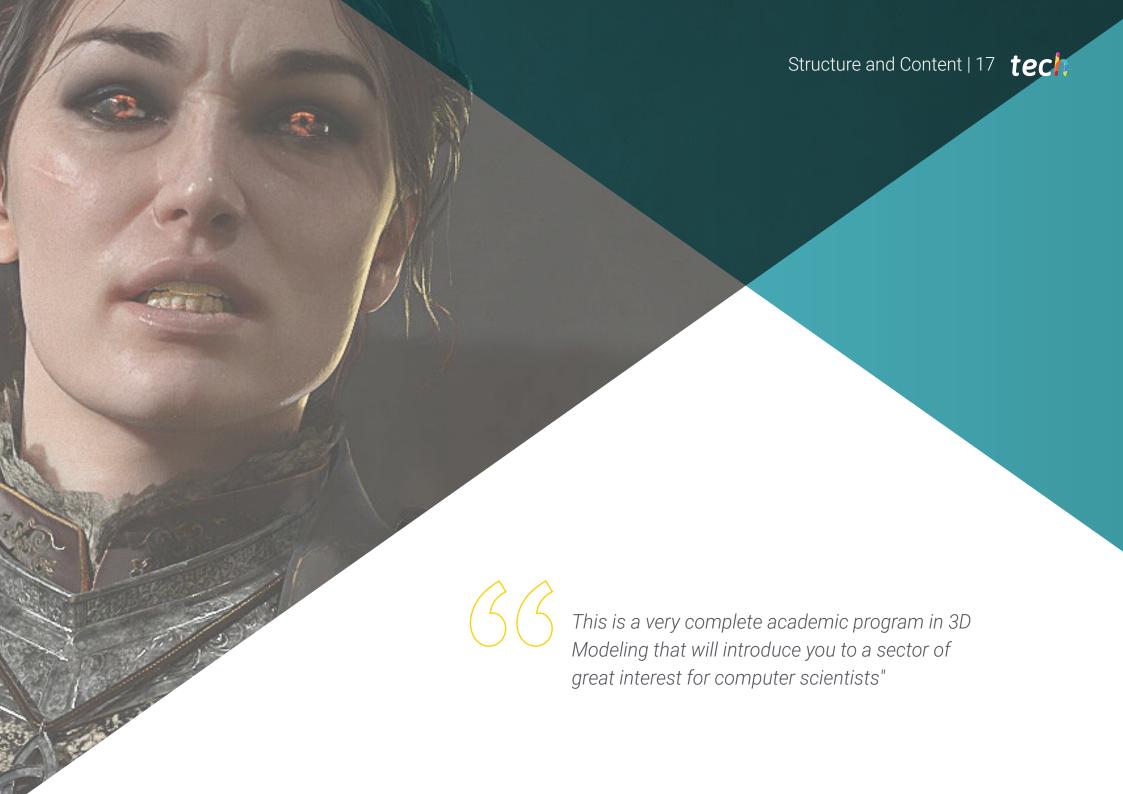


Ms. Gómez Sanz, Carla

- · 3D Generalist at Blue Pixel 3D
- Concept Artist, 3D Modeler Shading in Timeless Games Inc
- Collaboration with multinational consulting firm for the design of vignettes and animation for commercial proposals
- Advanced Technician in 3D Animation, video games and interactive environments at CEV School of Communication, Image and Sound
- Master's Degree and Bachelor Degree in 3D Art, Animation and Visual Effects for videogames and cinema at CEV School of Communication, Image and Sound







tech 18 | Structure and Content

Module 1. Rendering, Lighting and Posing of Models

- 1.1. Characters Posing in ZBrush
 - 1.1.1. Rig in ZBrush with ZSpheres
 - 1.1.2. Transpose Master
 - 1.1.3. Professional Finish
- 1.2. Rigging and Weighting of our Own Skeleton in Maya
 - 1.2.1. Rig in Maya
 - 1.2.2. Rigging Tools with Advanced Skeleton
 - 1.2.3. Rig Weighting
- 1.3. Blend Shapes to Give Life to Your Character's Face
 - 1.3.1. Facial Expressions
 - 1.3.2. Blend Shapes of Maya
 - 1.3.3. Animation with Maya
- 1.4. Mixamo, a Quick Way to Present Our Model
 - 1.4.1. Mixamo
 - 1.4.2. Mixamo Rigs
 - 1.4.3. Animations
- 1.5. Lighting Concepts
 - 1.5.1. Lighting Techniques
 - 1.5.2. Light and Color
 - 1.5.3. Shades
- 1.6. Arnold Renderer Lights and Parameters
 - 1.6.1. Lights with Arnold and Maya
 - 1.6.2. Lighting Control and Parameters
 - 1.6.3. Arnold Parameters and Configuration





Structure and Content | 19 tech

- Lighting of our Models in Maya with Arnold Renderer
 - 1.7.1. Lighting Set Up
 - 1.7.2. Model Lighting
 - 1.7.3. Mixing Light and Color
- Going Deeper in Arnold: Denoising and the Different AOV's
 - 1.8.1. AOV's
 - 1.8.2. Advanced Noise Treatment
 - 1.8.3. Denoiser
- Real-Time Rendering in Marmoset Toolbag
 - 1.9.1. Real-time vs Ray Tracing
 - 1.9.2. Advanced Marmoset Toolbag
 - 1.9.3. Professional Presentation
- 1.10. Post-Production Rendering in Photoshop
 - 1.10.1. Image Processing
 - 1.10.2. Photoshop: Levels and Contrasts
 - 1.10.3. Layers: Characteristics and their Effects



Don't miss the opportunity to rise as a leading computer scientist in the world of 3D modeling"





tech 22 | Methodology

At TECH we use the Case Method

Our program offers a revolutionary method of skills and knowledge development. Our goal is to strengthen skills in a changing, competitive, and highly demanding environment.



At TECH, you will experience a way of learning that is shaking the foundations of traditional universities around the world"



We are the first online university to combine Harvard Business School case studies with a 100% online learning system based on repetition.



The student will learn, through collaborative activities and real cases, how to solve complex situations in real business environments.

A learning method that is different and innovative.

This intensive Information Technology program at TECH Technological University prepares you to face all the challenges in this field, both nationally and internationally. We are committed to promoting your personal and professional growth, the best way to strive for success, that is why at TECH Technological University you will use Harvard case studies, with which we have a strategic agreement that allows us, to offer you material from the best university in the world.



Our program prepares you to face new challenges in uncertain environments and achieve success in your career"

The case method has been the most widely used learning system among the world's leading Information Technology schools for as long as they have existed. The case method was developed in 1912 so that law students would not only learn the law based on theoretical content. It consisted of presenting students with real-life, complex situations for them to make informed decisions and value judgments on how to resolve them. In 1924, Harvard adopted it as a standard teaching method.

What should a professional do in a given situation? This is the question that you are presented with in the case method, an action-oriented learning method. Throughout the course, students will be presented with multiple real cases. They will have to combine all their knowledge and research, and argue and defend their ideas and decisions.



Relearning Methodology

Our university is the first in the world to combine Harvard University *case studies* with a 100%-online learning system based on repetition, which combines different teaching elements in each lesson.

We enhance Harvard case studies with the best 100% online teaching method: Relearning.

In 2019, we obtained the best learning results of all online universities in the world.

At TECH you will learn using a cutting-edge methodology designed to train the executives of the future. This method, at the forefront of international teaching, is called Relearning.

Our university is the only university in the world authorized to employ this successful method. In 2019, we managed to improve our students' overall satisfaction levels (teaching quality, quality of materials, course structure, objectives...) based on the best online university indicators.



Methodology | 25 tech

In our program, learning is not a linear process, but rather a spiral (learn, unlearn, forget, and re-learn). Therefore, we combine each of these elements concentrically. This methodology has trained more than 650.000 university graduates with unprecedented success in fields as diverse as biochemistry, genetics, surgery, international law, management skills, sports science, philosophy, law, engineering, journalism, history, and financial markets and instruments. All this in a highly demanding environment, where the students have a strong socio-economic profile and an average age of 43.5 years.

Relearning will allow you to learn with less effort and better performance, involving you more in your training, developing a critical mindset, defending arguments, and contrasting opinions: a direct equation for success.

From the latest scientific evidence in the field of neuroscience, not only do we know how to organize information, ideas, images and memories, but we know that the place and context where we have learned something is fundamental for us to be able to remember it and store it in the hippocampus, to retain it in our long-term memory.

In this way, and in what is called neurocognitive context-dependent e-learning, the different elements in our program are connected to the context where the individual carries out their professional activity.

This program offers the best educational material, prepared with professionals in mind:



Study Material

All teaching material is produced by the specialists who teach the course, specifically for the course, so that the teaching content is highly specific and precise.

These contents are then applied to the audiovisual format, to create the TECH online working method. All this, with the latest techniques that offer high quality pieces in each and every one of the materials that are made available to the student.



Classes

There is scientific evidence suggesting that observing third-party experts can be useful.

Learning from an Expert strengthens knowledge and memory, and generates confidence in future difficult decisions.



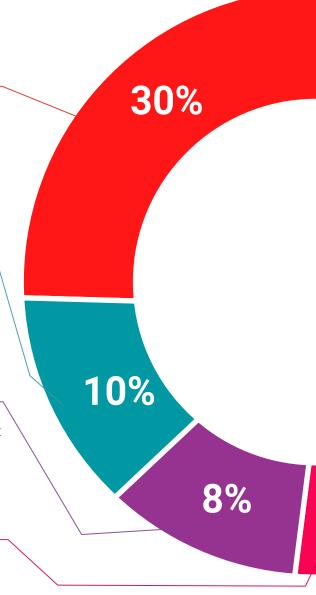
Practising Skills and Abilities

They will carry out activities to develop specific competencies and skills in each thematic area. Exercises and activities to acquire and develop the skills and abilities that a specialist needs to develop in the context of the globalization we live in.



Additional Reading

Recent articles, consensus documents and international guidelines, among others. In TECH's virtual library, students will have access to everything they need to complete their course.





Case Studies

They will complete a selection of the best case studies in the field used at Harvard. Cases that are presented, analyzed, and supervised by the best senior management specialists in the world.



Interactive Summaries

The TECH team presents the contents attractively and dynamically in multimedia lessons that include audio, videos, images, diagrams, and concept maps in order to reinforce knowledge.

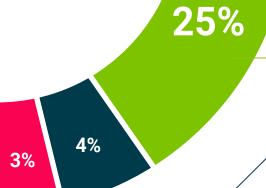


This exclusive multimedia content presentation training Exclusive system was awarded by Microsoft as a "European Success Story".



Testing & Retesting

We periodically evaluate and re-evaluate students' knowledge throughout the program, through assessment and self-assessment activities and exercises: so that they can see how they are achieving your goals.







tech 30 | Certificate

This Postgraduate Certificate in Rendering, Lighting and Posing of 3D Models contains the most complete and updated program on the market.

After the student has passed the evaluations, they will receive their corresponding **Postgraduate Certificate** issued by **TECH Technological University** by tracked delivery*.

The certificate issued by **TECH Technological University** will reflect the qualification obtained though the Postgraduate Certificate and meets the requirements commonly demanded by labor exchanges, competitive examinations, and professional career evaluation committees.

Title: Postgraduate Certificate in Rendering, Lighting and Posing of 3D Models
Official N° of hours: 150 h.



^{*}Apostille Convention. In the event that the student wishes to have their paper certificate issued with an apostille, TECH EDUCATION will make the necessary arrangements to obtain it, at an additional cost.

health confidence people
health information tutors
education information teaching
guarantee accreditation teaching
institutions technology learning



Postgraduate Certificate Rendering, Lighting and Posing of 3D Models

- » Modality: online
- » Duration: 6 weeks
- » Certificate: TECH Technological University
- » Dedication: 16h/week
- » Schedule: at your own pace
- » Exams: online

