Postgraduate Certificate Microsoft Power

JOD SECTOBEROND

069756575103083510 699848465514097401

418794 48173757 98461 31666

technological university

78943

0.0

183

C 212 - 12 - 2

138

(time ; table ; d'

PARCONNE DE TRICADE CON MARK

OSS65 99710 68 808 111485 28695 808

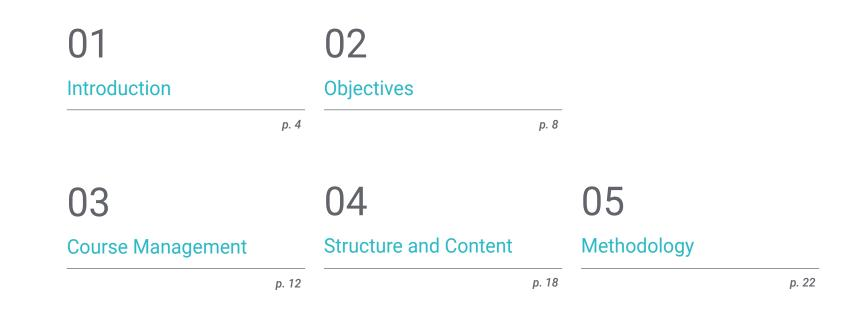


Postgraduate Certificate Microsoft Power

- » Modality: online
- » Duration: 6 weeks
- » Certificate: TECH Technological University
- » Schedule: at your own pace
- » Exams: online

Website: www.techtitute.com/us/information-technology/postgraduate-certificate/microsoft-power

Index



06

Certificate

р. 30

01 Introduction

Working in the Big Data environment puts to the test the capacity for continuous updating and recycling of its professionals. In this program, TECH will provide the necessary tools for data visualization, learning the existing possibilities on the web. In addition, this high quality training will provide professional tools so that students can achieve their goals, with the confidence of a specialist.





Learn quickly and clearly the different tools currently available for data visualization"

tech 06 | Introduction

This intensive course will focus on various tools currently available for data visualization. Students will be taught how to use free web tools such as IBM's Many Eyes, which allows you to create different types of data visualizations such as infographics, maps, word count visualization, bar charts, etc.

Students will gain skills in three popular libraries such as Google Charts, JQuery plug ins for visualizations and Data Driven, also known as D3, one of the most powerful libraries currently on the market.

Aftwards, students will see another set of tools that are widely used in various industries such as Matlab, Tableau, SAS Visual Analytics or Microsoft Power BI, where they will be able to explain the history of a dataset through visualizations.

This **Postgraduate Certificate in Microsoft Power** contains the most complete and up to date educational program on the market. The most important features of the program include:

- Practical case studies presented by experts
- The graphic, schematic, and practical contents with which they are created, provide scientific and practical information on the disciplines that are essential for professional practice.
- Practical exercises where self assessment can be used to improve learning.
- Its special emphasis on innovative methodologies
- Theoretical lessons, questions to the expert, debate forums on controversial topics, and individual reflection assignments
- Content that is accessible from any fixed or portable device with an Internet connection

66 A

A complete update that will provide you with the working capacity of a specialist in the field"

Introduction | 07 tech

The most useful, practical and efficient learning systems in the international educational system, at your fingertips"

The program's teaching staff includes professionals from sector who contribute their work experience to this training program, as well as renowned specialists from leading societies and prestigious universities.

The multimedia content, developed with the latest educational technology, will provide the professional with situated and contextual learning, i.e., a simulated environment that will provide immersive training programmed to train in real situations.

This program is designed around Problem Based Learning, whereby the professional must try to solve the different professional practice situations that arise during the academic year. For this purpose, the professional will be assisted by an innovative interactive video system created by renowned and experienced experts.

This training has the best teaching material available online or downloadable, to facilitate your study and effort management.

> A highly efficient Diploma that will allow you to advance efficiently in everything you will need in this area of work.

02 **Objectives**

The objectives of this Postgraduate Certificate were established with a basis on realistic and necessary goals for a professional in the sector. Gradually, students will be able to verify their learning and progress in the mastery of the contents so that, at the end, they will have finished a complete process of professional growth. Jrds" conten

<div class="header cr

<div class="colur

"1.graphic/logo"

1221 Class="CO

<div id="wrapper">

ent

t="">

Lumn last">

m="/search 1

Learn how to find and use the different tools available for visual data analysis and apply these skills to your profession"

tech 10 | Objectives



• Learn about the different tools currently available for data visualization



A stimulating professional growth journey designed to keep you interested and motivated throughout the training"



Objectives | 11 tech





Specific Objectives

- Know how to generate diagrams that visually represent the chosen situation from a set of data
- Be able to combine the different techniques studied for the design of original visualizations
- Know how, starting from a design and a set of previous data, an implementation of a visualization that meets the defined requirements can be carried out
- Identify the usability and interactivity needs of a data visualization method and be able to develop a new version of the visualization that improves these aspects
- Design a system that combines data capture and storage techniques, as well as data analysis and visualization, to represent existing patterns in that data set

03 Course Management

Within the quality criteria that we apply in all our programs, this program represents an opportunity to learn from the best, with a teaching staff made up of professionals in the sector who will invest their theoretical and practical knowledge to take you to the highest level of training With the latest and most effective teaching methods on the online teaching market.

5 G Learn with the and skills you

Learn with the best and acquire the knowledge and skills you need to intervene in this area of development with total success"

tech 14 | Course Management


International Guest Director

Recognized as one of the best experts in Data Science by Forbes magazine, Robert Morgan is a distinguished **mathematician** highly specialized in the field of **Computational Statistics**. His extensive knowledge in this field has allowed him to be part of international reference institutions, such as the multinational Unilever.

In this way, he has led the **Data Science** strategy at a global level. In this sense, he has supervised multiple projects that use advanced analysis to optimize the strategic operations of companies. Among his major achievements, he has improved the **shopping experience** of multiple customers by offering them **personalized** product **recommendations** based on their preferences. As a result, it has enabled users to establish **loyal relationships** with brands. It has also employed **Digital Twins** in the manufacturing network, managing to monitor soap production in real time and significantly improving its quality.

Moreover, his philosophy focuses on the use of data systems to solve complex problems in the business environment and drive innovation. In the same vein, in his spare time he develops software and participates in open source projects. As such, he stays at the forefront of the latest trends in subjects such as **Bayesian Statistics, Big Data** or **Artificial Intelligence**, among others.

In addition, his work has been rewarded on multiple occasions in the form of awards. For example, he recently received the "Business Achievement" award from Unilever for his contribution to the **digital transformation** of the company. In this regard, it is worth noting that the integration of technologies has enabled companies to improve their **operational efficiency** by **automating repetitive tasks**. This has considerably reduced human errors in the logistics chain, resulting in both time and cost savings.




Mr. Morgan, Robert

- Global Director of Data Science at Unilever in New York, United States
- Head of Analytics and Data Science at Dunnhumby, New York
- Statistician at Unilever, New York
- M.Sc. in Computational Statistics from Bacth University
- M.Sc. in Statistical Research from Bristol University
- B.Sc. in Mathematics, Cardiff University
- Certificate in Statistical Learning from Stanford University
- Certificate in Programming from Johns Hopkins University

Thanks to TECH, you will be able to learn with the best professionals in the world"

tech 16 | Course Management

Management




Mr. Galindo, Luis Ángel

- Senior High Performance Consultant with 16 years of experience
- Definition, development and implementation of a successful open innovation model, with +10% year-on-year revenue growth leveraged on innovative assets
- Definition, development and implementation of successful Digital Transformation Programs for more than 8 years and 700+ people leading a pioneering role in the industry
- Implementation of 20+ complex consulting projects worldwide for large companies in artificial intelligence, economic intelligence, cybersecurity, business development, digital transformation, risk assessment, process optimization and people management
- Expert in understanding customers and translating their needs into actual sales

Professors

Mr. Almansa, Antonio

- Design, implementation and integration of the Julian Camarillo DC contingency center
- Senior Technician: operation, engineering and architecture of the Data Center (DC) networks located in Independencia and Orduña, as well as the transport network at national level for tariffs and discharges
- Level 2 Expert: design and implementation of the networks (with technological change) of the DC of Fco. Sancha and later Manuel Tovar



Course Management | 17 tech



A comprehensive and multidisciplinary training that will allow you to excel in your career"

04 Structure and Content

The Postgraduate Certificate is structured as a comprehensive tour through each and every one of the concepts required to understand and work in this field. With an approach focused on practical application that will help you grow as a professional from the very first moment of training.

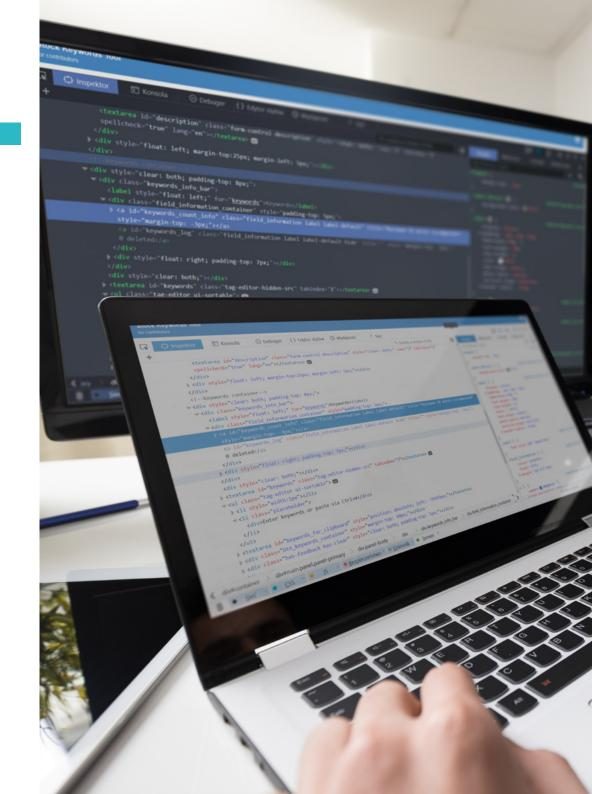
Structure and Content | 19 tech


A syllabus that will show you all aspects of data processing, developed along topics prepared to guides you towards mastery of the subject"

tech 20 | Structure and Content

Module 1. Visualization Tools

- 1.1. Introduction to Data Visualization Tools
- 1.2. Many Eyes
- 1.3. Google Charts
- 1.4 jQuery
- 1.5. Data Driven Documents I
- 1.6. Data Driven Documents II
- 1.7. Matlab
- 1.8. Tableau
- 1.9. SAS Visual Analytics
- 1.10. Microsoft Power BI







Structure and Content | 21 tech



This training will allow you to advance in your career comfortably"

05 **Methodology**

This academic program offers students a different way of learning. Our methodology uses a cyclical learning approach: Relearning.

This teaching system is used, for example, in the most prestigious medical schools in the world, and major publications such as the New England Journal of Medicine have considered it to be one of the most effective.

Discover Relearning, a system that abandons conventional linear learning, to take you through cyclical teaching systems: a way of learning that has proven to be extremely effective, especially in subjects that require memorization"

tech 24 | Methodology

Case Study to contextualize all content

Our program offers a revolutionary approach to developing skills and knowledge. Our goal is to strengthen skills in a changing, competitive, and highly demanding environment.

At TECH, you will experience a learning methodology that is shaking the foundations of traditional universities around the world"



You will have access to a learning system based on repetition, with natural and progressive teaching throughout the entire syllabus.

Methodology | 25 tech



The student will learn to solve complex situations in real business environments through collaborative activities and real cases.

A learning method that is different and innovative

This TECH program is an intensive educational program, created from scratch, which presents the most demanding challenges and decisions in this field, both nationally and internationally. This methodology promotes personal and professional growth, representing a significant step towards success. The case method, a technique that lays the foundation for this content, ensures that the most current economic, social and professional reality is taken into account.

Our program prepares you to face new challenges in uncertain environments and achieve success in your career"

The case method has been the most widely used learning system among the world's leading Information Technology schools for as long as they have existed. The case method was developed in 1912 so that law students would not only learn the law based on theoretical content. It consisted of presenting students with real-life, complex situations for them to make informed decisions and value judgments on how to resolve them. In 1924, Harvard adopted it as a standard teaching method.

What should a professional do in a given situation? This is the question that you are presented with in the case method, an action-oriented learning method. Throughout the course, students will be presented with multiple real cases. They will have to combine all their knowledge and research, and argue and defend their ideas and decisions.

tech 26 | Methodology

Relearning Methodology

TECH effectively combines the Case Study methodology with a 100% online learning system based on repetition, which combines different teaching elements in each lesson.

We enhance the Case Study with the best 100% online teaching method: Relearning.

In 2019, we obtained the best learning results of all online universities in the world.

At TECH you will learn using a cutting-edge methodology designed to train the executives of the future. This method, at the forefront of international teaching, is called Relearning.

Our university is the only one in the world authorized to employ this successful method. In 2019, we managed to improve our students' overall satisfaction levels (teaching quality, quality of materials, course structure, objectives...) based on the best online university indicators.



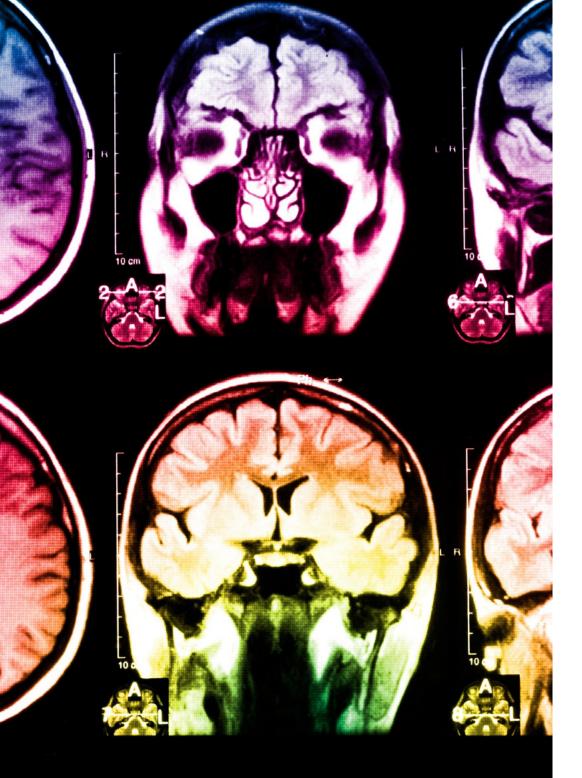
Methodology | 27 tech

In our program, learning is not a linear process, but rather a spiral (learn, unlearn, forget, and re-learn). Therefore, we combine each of these elements concentrically. This methodology has trained more than 650,000 university graduates with unprecedented success in fields as diverse as biochemistry, genetics, surgery, international law, management skills, sports science, philosophy, law, engineering, journalism, history, and financial markets and instruments. All this in a highly demanding environment, where the students have a strong socio-economic profile and an average age of 43.5 years.

Relearning will allow you to learn with less effort and better performance, involving you more in your training, developing a critical mindset, defending arguments, and contrasting opinions: a direct equation for success.

From the latest scientific evidence in the field of neuroscience, not only do we know how to organize information, ideas, images and memories, but we know that the place and context where we have learned something is fundamental for us to be able to remember it and store it in the hippocampus, to retain it in our long-term memory.

In this way, and in what is called neurocognitive context-dependent e-learning, the different elements in our program are connected to the context where the individual carries out their professional activity.



tech 28 | Methodology

This program offers the best educational material, prepared with professionals in mind:



Study Material

All teaching material is produced by the specialists who teach the course, specifically for the course, so that the teaching content is highly specific and precise.

These contents are then applied to the audiovisual format, to create the TECH online working method. All this, with the latest techniques that offer high quality pieces in each and every one of the materials that are made available to the student.



Classes

There is scientific evidence suggesting that observing third-party experts can be useful.

Learning from an Expert strengthens knowledge and memory, and generates confidence in future difficult decisions.



Practising Skills and Abilities

They will carry out activities to develop specific skills and abilities in each subject area. Exercises and activities to acquire and develop the skills and abilities that a specialist needs to develop in the context of the globalization that we are experiencing.



Additional Reading

Recent articles, consensus documents and international guidelines, among others. In TECH's virtual library, students will have access to everything they need to complete their course.

Methodology | 29 tech



Case Studies

Students will complete a selection of the best case studies chosen specifically for this program. Cases that are presented, analyzed, and supervised by the best specialists in the world.



Interactive Summaries

The TECH team presents the contents attractively and dynamically in multimedia lessons that include audio, videos, images, diagrams, and concept maps in order to reinforce knowledge.

This exclusive educational system for presenting multimedia content was awarded by Microsoft as a "European Success Story".



Testing & Retesting

We periodically evaluate and re-evaluate students' knowledge throughout the program, through assessment and self-assessment activities and exercises, so that they can see how they are achieving their goals.



4%

20%

25%

06 **Certificate**

The Postgraduate Certificate in Microsoft Power guarantees students, in addition to the most rigorous and up to date education, access to a Postgraduate Certificate issued by TECH Technological University.





Successfully complete this training program and receive your university certificate without travel or laborious paperwork"

tech 32 | Certificate

This **Postgraduate Certificate in Microsoft Power** contains the most complete and up to date educational program on the market.

After the student has passed the assessments, they will receive their corresponding **Postgraduate Certificate**, issued by **TECH Technological University**

The diploma issued by **TECH Technological University** will reflect the qualification obtained in the Postgraduate Certificate, and meets the requirements commonly demanded by labor exchanges, competitive examinations and professional career evaluation committees.

Title: Postgraduate Certificate in Microsoft Power Official N° of hours: 150 h.



*Apostille Convention. In the event that the student wishes to have their paper diploma issued with an apostille, TECH EDUCATION will make the necessary arrangements to obtain it, at an additional cost...

technological university Postgraduate Certificate Microsoft Power » Modality: online » Duration: 6 weeks » Certificate: TECH Technological University » Schedule: at your own pace

» Exams: online

Postgraduate Certificate Microsoft Power

m-left: 5px;"></div>

Keywords</label>

information label label-defaul

The section of the se

container* style="padding-top: 5px3"

dass-"field_information label label-duffe

style="cleare hitle"

technological university