



# Postgraduate Certificate Artificial Intelligence and IoT Applications in Telemedicine

» Modality: online

» Duration: 6 weeks

» Certificate: **TECH Technological University** 

» Dedication: 16h/week

» Schedule: at your own pace

» Exams: online

Website: www.techtitute.com/pk/information-technology/postgraduate-certificate/artificial-intelligence-iot-applications-telemedicine

# Index

 $\begin{array}{c|c} 01 & 02 \\ \hline & & \\ \hline &$ 

Certificate

06

p. 28





# tech 06 | Introduction

IoT technology enables real-time remote monitoring of patients, which is tremendously useful for individuals with chronic illnesses or those in recovery. Therefore, IoT devices can collect and transmit important health data, such as blood pressure, heart rate and blood glucose, to doctors and other health care professionals. Similarly, Al helps to improve accuracy in the diagnosis and treatment of pathologies by analyzing large amounts of patient data, detecting patterns and relationships that might not be obvious.

These are two important technologies that are having a major impact on Telemedicine, which is why computer scientists are called upon to play a major role. That is why they have a unique opportunity with this Postgraduate Certificate, with which they will examine the design of communication protocols in different scenarios in the health field. But this program takes on very comprehensive dyes, since students will analyze IoT communication beyond its application in the e-Health sector.

Additionally, during the program, students will determine the optimization provided by parallelization in GPU-accelerated applications, with an emphasis on application strategies for the health care sector.

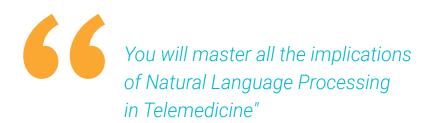
All this and more will boost the professional career of the computer scientist through a Virtual Campus with the largest digital library of academic materials in this area. In this sense, with just an Internet connection you will be able to access them in an unlimited way 24 hours a day.

This Postgraduate Certificate in Artificial Intelligence and IoT Applications in Telemedicine contains the most complete and updated educational program in the market. It's most outstanding features are:

- The development of practical cases presented by experts in applications of Artificial Intelligence and IoT to Telemedicine
- The graphic, schematic and eminently practical contents with which it is conceived, collect technological and practical information on those disciplines that are essential for professional practice
- The practical exercises where the self-evaluation process can be carried out to improve learning
- Its special emphasis on innovative methodologies
- Theoretical lessons, questions to the expert, debate forums on controversial topics, and individual reflection assignments
- Content that is accessible from any fixed or portable device with an Internet connection



If you want to program algorithms for the treatment and processing of medical images, this is the program for you"



The program's teaching staff includes professionals from sector who contribute their work experience to this program, as well as renowned specialists from leading societies and prestigious universities.

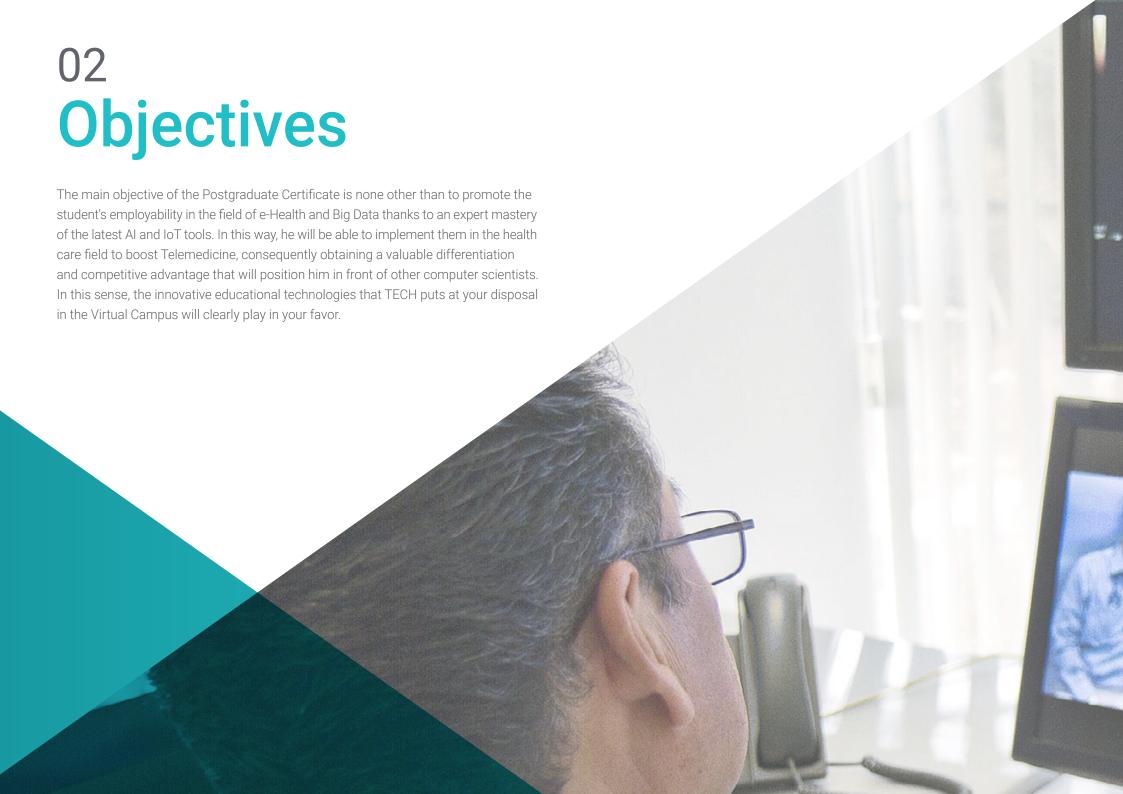
Its multimedia content, developed with the latest educational technology, will allow the professional a situated and contextual learning, that is, a simulated environment that will provide an immersive training programmed to train in real situations.

The design of this program focuses on Problem-Based Learning, in which the professional will have to try to solve the different professional practice situations that will arise throughout the academic course. For this purpose, the student will be assisted by an innovative interactive video system created by renowned experts.

You are 150 hours away from leading IoT implementation plans in patient monitoring and care.

This Postgraduate Certificate will allow you to update on the latest advances in Nanotechnology, analyzing the types of nanorobots that have been emerging.







# tech 10 | Objectives



#### **General Objectives**

- Develop key concepts of medicine that serve as a vehicle to understand clinical medicine
- Determine the major diseases affecting the human body classified by apparatus or systems, structuring each module into a clear outline of pathophysiology, diagnosis, and treatment
- Determine how to obtain metrics and tools for healthcare management
- Understand the basics of basic and translational scientific methodology
- Examine the ethical and best practice principles governing the different types of research in health sciences
- Identify and generate the means of funding, assessing and disseminating scientific research
- Identify the real clinical applications of the various techniques
- Develop the key concepts of computational science and theory
- Determine the applications of computation and its implication in bioinformatics
- Provide the necessary resources to practically apply all the concepts in the modules

- Develop the fundamental concepts of databases
- Determine the importance of medical databases
- Delve into the most important techniques in research
- Identify the opportunities offered by the IoT in the field of eHealth
- Provide specialized knowledge of the technologies and methodologies used in the design, development and assessment of telemedicine systems
- Determine the different types and applications of telemedicine
- Delve into the most common ethical aspects and regulatory frameworks of telemedicine
- Analyze the use of medical devices
- Develop the key concepts of entrepreneurship and innovation in eHealth
- Determine what a business model is and the types that exist
- Collect eHealth success stories and mistakes to avoid
- Apply the knowledge acquired to an original business idea



### **Specific Objectives**

- Propose communication protocols in different scenarios in the healthcare field
- Analyze communication in the IoT as well as its use in eHealth areas
- Substantiate the complexity of artificial intelligence models in its use in healthcare
- Identify the optimization brought by parallelization in GPU-accelerated applications and its use in healthcare
- Present all the Cloud technologies available to develop e-Health and IoT products, both in computing and communication



All the applications of GPU acceleration in medicine will be at your fingertips with this program"







# tech 14 | Course Management

#### Management



#### Ms. Sirera Pérez, Ángela

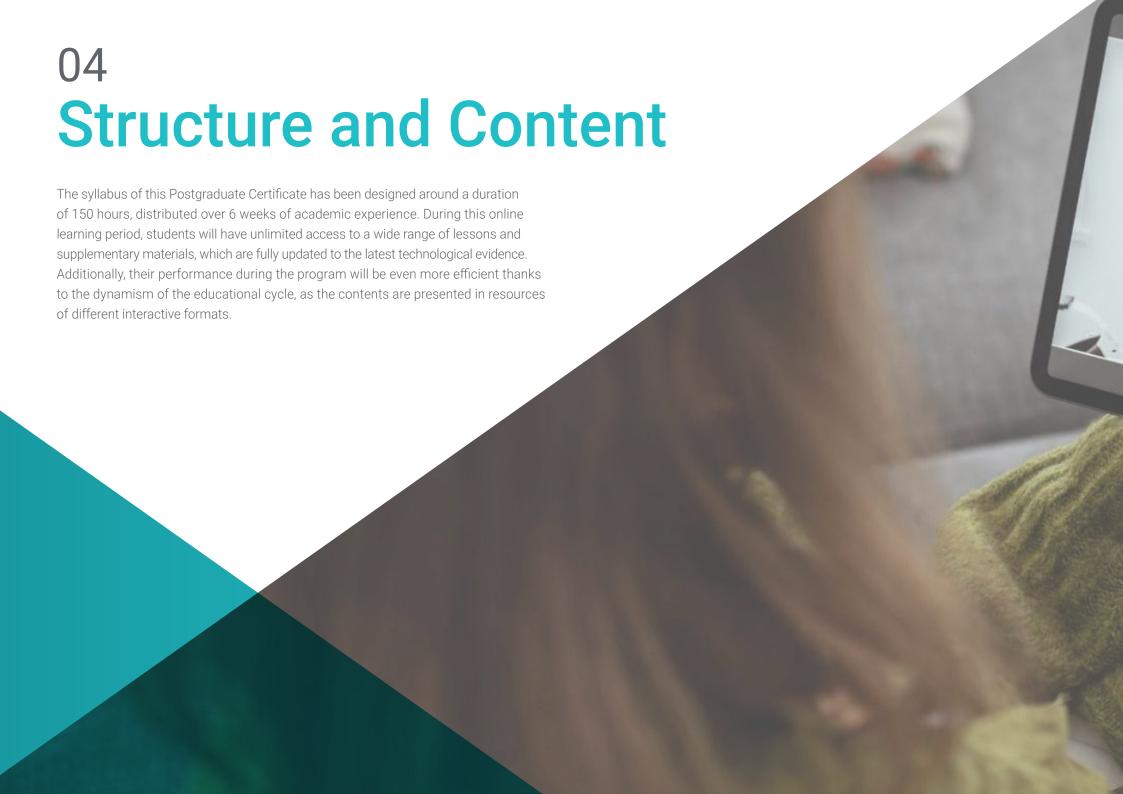
- Biomedical Engineer expert in Nuclear Medicine and Exoskeleton Design
- Designer of specific parts for 3D printing at Technad
- Technician in the Nuclear Medicine area of the University Clinic of Navarra
- Degree in Biomedical Engineering from the University of Navarra
- MBA and Leadership in Healthcare and Medical Technology Companies


#### **Professors**

#### Ms. Muñoz Gutiérrez, Rebeca

- Data Scientist at INDITEX
- Firmware Engineer for Clue Technologies
- Graduate in Health Engineering specializing in Biomedical Engineering from the University of Malaga and the University of Seville
- Master's Degree in Intelligent Avionics from Clue Technologies, in collaboration with the University of Málaga
- NVIDIA: Fundamentals of Accelerated Computing with CUDA C/C++
- NVIDIA: Accelerating CUDA C++ Applications with Multiple GPU







# tech 18 | Structure and Content

# **Module 1.** Applications of Artificial Intelligence and the Internet of Things (IoT) in Telemedicine

- 1.1. e-Health Platforms: Personalizing Healthcare Services
  - 1.1.1. e-Health Platforms:
  - 1.1.2. Resources for e-Health Platforms
  - 1.1.3. Digital Europe Program. Digital Europe-4-Health and Horizon Europe
- 1.2. Artificial Intelligence in Healthcare I: New Solutions in Computer Applications
  - 1.2.1. Remote Analysis of Results
  - 1.2.2. Chatbox
  - 1.2.3. Prevention and Real-Time Monitoring
  - 1.2.4. Preventive and Personalized Medicine in Oncology
- 1.3. Artificial Intelligence in Healthcare II:
  - 1.3.1. Monitoring Patients with Reduced Mobility
  - 1.3.2. Cardiac Monitoring, Diabetes, Asthma
  - 1.3.3. Health and Wellness Apps
    - 1.3.3.1. Heart Rate Monitors
    - 1.3.3.2. Blood Pressure Bracelets
  - 1.3.4. Ethical Use of Al in the Medical Field, Data Protection
- 1.4. Artificial Intelligence Algorithms for Image Processing
  - 1.4.1. Artificial Intelligence Algorithms for Image Handling
  - 1.4.2. Image Diagnosis and Monitoring in Telemedicine
    - 1.4.2.1. Melanoma Diagnosis
  - 1.4.3. Limitations and Challenges in Image Processing in Telemedicine
- 1.5. Application Acceleration using Graphics Processing Units (GPU) in Medicine
  - 1.5.1. Program Parallelization
  - 1.5.2. GPU Operations
  - 1.5.3. Application Acceleration using GPU in Medicine
- 1.6. Natural Language Processing (NLP) in Telemedicine
  - 1.6.1. Text Processing in the Medical Field. Methodology
  - 1.6.2. Natural Language Processing in Therapy and Medical Records
  - 1.6.3. Limitations and Challenges in Natural Language Processing in Telemedicine





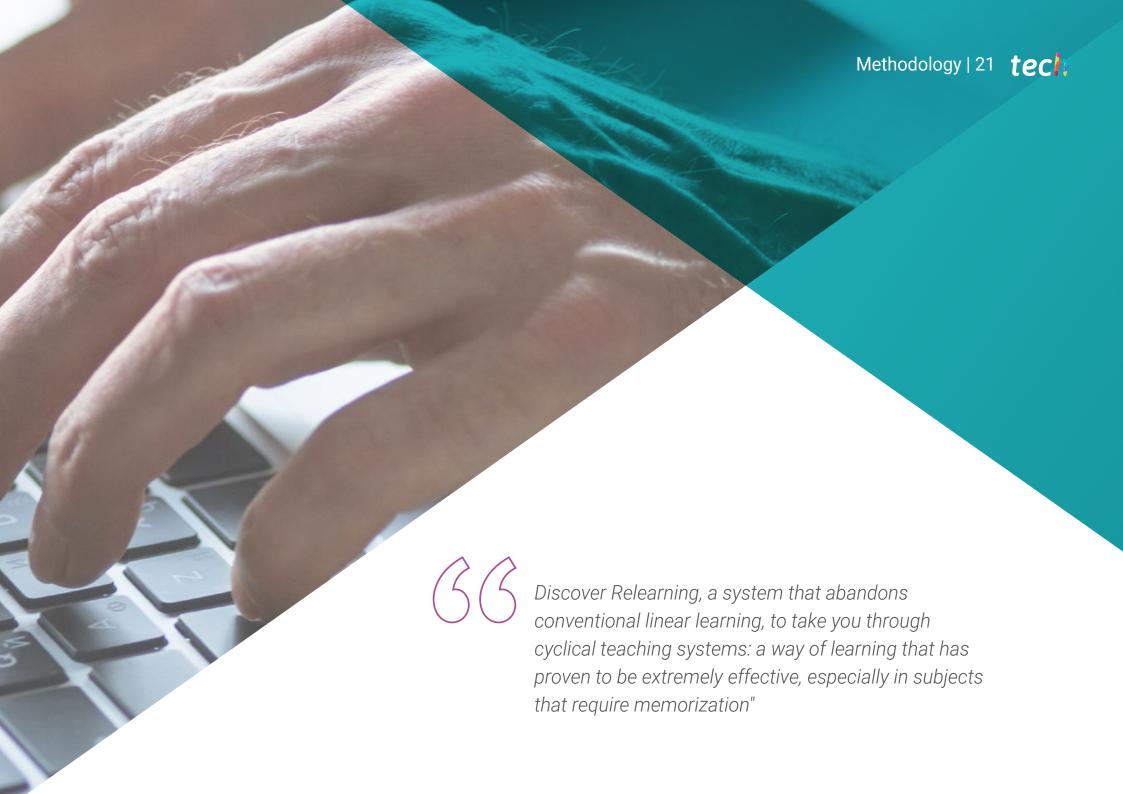
## Structure and Content | 19 tech

- 1.7. The Internet of Things (IoT) in Telemedicine. Applications
  - 1.7.1. Monitoring Vital Signs. *Wearables*1.7.1.1. Blood Pressure, Temperature, and Heart Rate
  - 1.7.2. The IoT and Cloud Technology
    1.7.2.1. Data Transmission to the Cloud
  - 1.7.3. Self-Service Terminals
- 1.8. IoT in Patient Monitoring and Care
  - 1.8.1. IoT Applications for Emergency Detection
  - 1.8.2. The Internet of Things in Patient Rehabilitation
  - 1.8.3. Artificial Intelligence Support in Victim Recognition and Rescue
- 1.9. Nano-Robots. Typology
  - 1.9.1. Nanotechnology
  - 1.9.2. Types of Nano-Robots
    - 1.9.2.1. Assemblers. Applications
    - 1.9.2.2. Self-Replicating. Applications
- 1.10. Artificial Intelligence in COVID-19 Control
  - 1.10.1. COVID-19 and Telemedicine
  - 1.10.2. Management and Communication of Breakthroughs and Outbreaks
  - 1.10.3. Outbreak Prediction in Artificial Intelligence



You will access this course from your favorite electronic device to analyze diagnostic imaging and monitoring in Telemedicine"





# tech 22 | Methodology

#### Case Study to contextualize all content

Our program offers a revolutionary approach to developing skills and knowledge. Our goal is to strengthen skills in a changing, competitive, and highly demanding environment.



At TECH, you will experience a learning methodology that is shaking the foundations of traditional universities around the world"



You will have access to a learning system based on repetition, with natural and progressive teaching throughout the entire syllabus.



The student will learn to solve complex situations in real business environments through collaborative activities and real cases.

#### A learning method that is different and innovative

This TECH program is an intensive educational program, created from scratch, which presents the most demanding challenges and decisions in this field, both nationally and internationally. This methodology promotes personal and professional growth, representing a significant step towards success. The case method, a technique that lays the foundation for this content, ensures that the most current economic, social and professional reality is taken into account.



Our program prepares you to face new challenges in uncertain environments and achieve success in your career"

The case method has been the most widely used learning system among the world's leading Information Technology schools for as long as they have existed. The case method was developed in 1912 so that law students would not only learn the law based on theoretical content. It consisted of presenting students with real-life, complex situations for them to make informed decisions and value judgments on how to resolve them. In 1924, Harvard adopted it as a standard teaching method.

What should a professional do in a given situation? This is the question that you are presented with in the case method, an action-oriented learning method. Throughout the course, students will be presented with multiple real cases. They will have to combine all their knowledge and research, and argue and defend their ideas and decisions.



#### Relearning Methodology

TECH effectively combines the Case Study methodology with a 100% online learning system based on repetition, which combines different teaching elements in each lesson.

We enhance the Case Study with the best 100% online teaching method: Relearning.

In 2019, we obtained the best learning results of all online universities in the world.

At TECH you will learn using a cutting-edge methodology designed to train the executives of the future. This method, at the forefront of international teaching, is called Relearning.

Our university is the only one in the world authorized to employ this successful method. In 2019, we managed to improve our students' overall satisfaction levels (teaching quality, quality of materials, course structure, objectives...) based on the best online university indicators.



### Methodology | 25 tech

In our program, learning is not a linear process, but rather a spiral (learn, unlearn, forget, and re-learn). Therefore, we combine each of these elements concentrically.

This methodology has trained more than 650,000 university graduates with unprecedented success in fields as diverse as biochemistry, genetics, surgery, international law, management skills, sports science, philosophy, law, engineering, journalism, history, and financial markets and instruments. All this in a highly demanding environment, where the students have a strong socio-economic profile and an average age of 43.5 years.

Relearning will allow you to learn with less effort and better performance, involving you more in your training, developing a critical mindset, defending arguments, and contrasting opinions: a direct equation for success.

From the latest scientific evidence in the field of neuroscience, not only do we know how to organize information, ideas, images and memories, but we know that the place and context where we have learned something is fundamental for us to be able to remember it and store it in the hippocampus, to retain it in our long-term memory.

In this way, and in what is called neurocognitive context-dependent e-learning, the different elements in our program are connected to the context where the individual carries out their professional activity.

#### This program offers the best educational material, prepared with professionals in mind:



#### **Study Material**

All teaching material is produced by the specialists who teach the course, specifically for the course, so that the teaching content is highly specific and precise.

These contents are then applied to the audiovisual format, to create the TECH online working method. All this, with the latest techniques that offer high quality pieces in each and every one of the materials that are made available to the student.



#### Classes

There is scientific evidence suggesting that observing third-party experts can be useful.

Learning from an Expert strengthens knowledge and memory, and generates confidence in future difficult decisions.



#### **Practising Skills and Abilities**

They will carry out activities to develop specific skills and abilities in each subject area. Exercises and activities to acquire and develop the skills and abilities that a specialist needs to develop in the context of the globalization that we are experiencing.

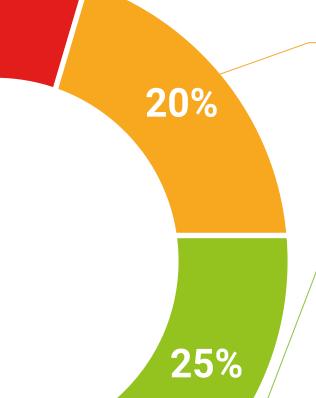


#### **Additional Reading**

Recent articles, consensus documents and international guidelines, among others. In TECH's virtual library, students will have access to everything they need to complete their course.



# Methodology | 27 tech



4%

3%

#### **Case Studies**

Students will complete a selection of the best case studies chosen specifically for this program. Cases that are presented, analyzed, and supervised by the best specialists in the world.



#### **Interactive Summaries**

The TECH team presents the contents attractively and dynamically in multimedia lessons that include audio, videos, images, diagrams, and concept maps in order to reinforce knowledge.



This exclusive educational system for presenting multimedia content was awarded by Microsoft as a "European Success Story".

#### **Testing & Retesting**



We periodically evaluate and re-evaluate students' knowledge throughout the program, through assessment and self-assessment activities and exercises, so that they can see how they are achieving their goals.





# tech 30 | Certificate

This **Postgraduate Certificate in Artificial Intelligence and IoT Applications in Telemedicine** contains the most complete and up-to-date program on the market.

After the student has passed the assessments, they will receive their corresponding **Postgraduate Certificate** issued by **TECH Technological University** via tracked delivery\*.

The certificate issued by **TECH Technological University** will reflect the qualification obtained in the Postgraduate Certificate, and meets the requirements commonly demanded by labor exchanges, competitive examinations, and professional career evaluation committees.

Title: Postgraduate Certificate in Artificial Intelligence and IoT Applications in Telemedicine

Official No of Hours: 150 h.



<sup>\*</sup>Apostille Convention. In the event that the student wishes to have their paper certificate issued with an apostille, TECH EDUCATION will make the necessary arrangements to obtain it, at an additional cost.

health

Guarantee

Geaching

Technological

university

# Postgraduate Certificate Artificial Intelligence and IoT

Applications in Telemedicine

- » Modality: online
- » Duration: 6 weeks
- » Certificate: TECH Technological University
- » Dedication: 16h/week
- » Schedule: at your own pace
- » Exams: online

