



Professional Master's Degree Health Processes Teacher Training in High School Education

» Modality: online

» Duration: 12 months

» Certificate: TECH Technological University

» Dedication: 16h/week

» Schedule: at your own pace

» Exams: online

Website: www.techtitute.com/in/education/professional-master-degree/master-health-processes-teacher-training-high-school-education

Index

02 Introduction Objectives p. 4 p. 8 03 05 Competencies **Course Management Structure and Content** p. 14 p. 20 p. 24 06 07 Methodology Certificate

p. 42

p. 50





tech 06 | Introduction

The Program in Health Processes Teacher Training in High School Education is designed to improve the student's competencies as a future teacher through the most innovative educational technology and on a hybrid learning basis, in order to facilitate the acquisition of competencies in a practical and effective way.

This degree is distinguished by the fact that its contents can be taken 100% online, adapting to the needs and obligations of the student, in an asynchronous and completely self-manageable manner. The student will be able to choose which days, at what time and for how long to dedicate to the program contents. Always in syntony with the capacities and aptitudes dedicated to it.

The order and distribution of the subjects and their units is specially designed to allow each student to choose their own schedule and self-manage their time. For this purpose, you will have at your disposal theoretical materials presented through enriched texts, multimedia presentations, exercises and guided practical activities, motivational videos, master classes and case studies, where you will be able to evoke knowledge in an orderly manner and train decision-making that demonstrates your high level education within this field of teaching.

This Professional Master's Degree in Health Processes Teacher Training in High School Education contains the most complete and up-to-date educational program on the market. The most important features include:

- The development of practical cases presented in simulated scenarios by experts in the field of study, where the student will evoke in an orderly manner the knowledge learned and demonstrate the acquisition of the competencies
- The graphic, schematic, and practical contents with which they are created, provide scientific and practical information on the disciplines that are essential for professional practice
- The latest developments on the educational task of the high school teacher
- Practical exercises where you can carry out the self-assessment process to improve learning, as well as activities at different levels of competence, according to the Miller model
- Special emphasis on innovative methodologies and teaching research
- Theoretical lessons, questions to the expert, debate forums on controversial topics, and individual reflection assignments
- Content that is accessible from any fixed or portable device with an Internet connection



TECH presents the Master's Degree in Health Processes Teaching Training in High School Education with the highest quality in the university market"



This Master's Degree may be the best investment you can make in the selection of a refresher program for two reasons: in addition to updating your knowledge in Health Processes Teacher Training in High School Education, you will obtain a degree from TECH Technological University"

Its teaching staff includes professionals belonging to the field of Teacher Training, who bring to this program their work experience, as well as recognized specialists from prestigious reference societies and universities.

The multimedia content, developed with the latest educational technology, will provide the professional with situated and contextual learning, i.e., a simulated environment that will provide immersive learning programmed to study in real situations.

This program is designed around Problem-Based Learning, whereby the professional must try to solve the different professional practice situations that arise throughout the program. For this purpose, the teacher will be assisted by an innovative interactive video system developed by renowned experts in the field of Geography and History teaching with extensive teaching experience.

Increase your decision-making confidence by updating your knowledge through this Professional Master's Degree.

Make the most of this opportunity to learn about the latest advances in Health Processes in High School and improve the attention of your students.







tech 10 | Objectives



General Objective

 Provide the future teacher with the acquisition of specialized skills and competencies that will increase their performance level and update their knowledge in High School teaching



Take the opportunity and take the step to get up to date on the latest developments in Health Processes Teacher Training in High School Education"





Specific Objectives

Module 1. Learning and Development of Personalities

- Get to know the relationship between learning and development, education and culture
- Understand the importance of schooling in development
- Study the concept of brain plasticity and plasticity windows
- Gain knowledge about the essential social factors in learning: imitation, shared attention and empathic understanding
- Identify the stages of development
- Understand the concept of personality

Module 2. Society, Family and Education

- Know the term integral education
- Conceptualize educational guidance
- Explain the origin of educational guidance and the main figures of educational guidance
- Explain the areas of intervention of educational guidance
- Identify the models of intervention of educational guidance
- Enumerate the functions of guidance in the educational center
- Enunciate the principles of the guidance action

Module 3. Complements for the Disciplinary Training of Sanitary Process

- Know the study plan related to the intermediate level nursing assistant care technician (TCAE) cycle
- Manage and learn the regulations that specify the study plan of the TCAE cycle, specifically the RD 546/1995 and RD 558/1995
- Become familiar with the different sections that structure this study plan in order to be able to handle it skillfully in their future work as teachers
- Distinguish the functions of a TCAE, differentiating the professional skills attributed to them
- Understand the different units of competence that an ECEC teacher must acquire in order to be able to work on them in their educational work
- Understand the achievements of a CST in his or her professional work and to know how to use his or her criteria as an evaluation guide
- Identify the professional modules and their contents related to the TCAE cycle in order to elaborate educational materials

Module 4. Study plan design of sanitary processes

- Define the concept of curriculum
- Detail the elements that make up the curriculum
- Explain the concept of curriculum design
- Describe the levels of concreteness of the curriculum
- Explain the different models of the curriculum
- Determine the aspects that should be taken into account in the elaboration of a teaching program

tech 12 | Objectives

Module 5. Didactics of health processes

- Know the key aspects of general didactics and its characteristics
- Understand the concept, know how to define didactics and recognize the situations in which their knowledge can be useful
- Understand the role of the teacher and the learner in the teaching-learning process
- Differentiate between formal and non-formal didactic intervention fields
- Approach learning strategies and their characteristics
- Learn examples of learning strategies and their application

Module 6. Teaching Innovation and Initiation to Educational Research

- Get to know the fields of innovation in the educational context
- Discover learning communities
- Expose the obstacles and challenges of innovation in the educational context
- Explain how teachers learn and their role change
- Demonstrate the factors that favor professional learning and development
- Delve into the professional learning of teachers
- Introduce professional learning and meeting spaces, such as: conferences, congresses, innovation days, professional networks, communities of practice and MOOCS (Massive Open Online Courses)

Module 7. Educational Processes and Contexts

- Learn about the White Paper as the basis for the General Education Law
- Explain the concept of White Paper
- · Identify the different educational laws in chronological order
- Expose the determinants of the educational reform







- Mention the main characteristics of the Moyano Law
- Show the particularities of the General Education Law: preamble, purposes, educational levels, educational centers and teachers

Module 8. Inclusive Education and Attention to Diversity

- Develop an overview of the conceptions and formation of the teacher profile throughout history
- Learn about the institutions and training plans of each moment
- Conceptualize the current profile of teachers and their training needs

Module 9. Creativity and Emotional Education in the Classroom

- Know the difference between emotion and intelligence
- Understand emotional intelligence and its importance in the individual
- Get to know the importance of a teacher with very good self-regulation and emotional intelligence, from the point of view of Mayer and Salovey

Module 10. Neuroeducation

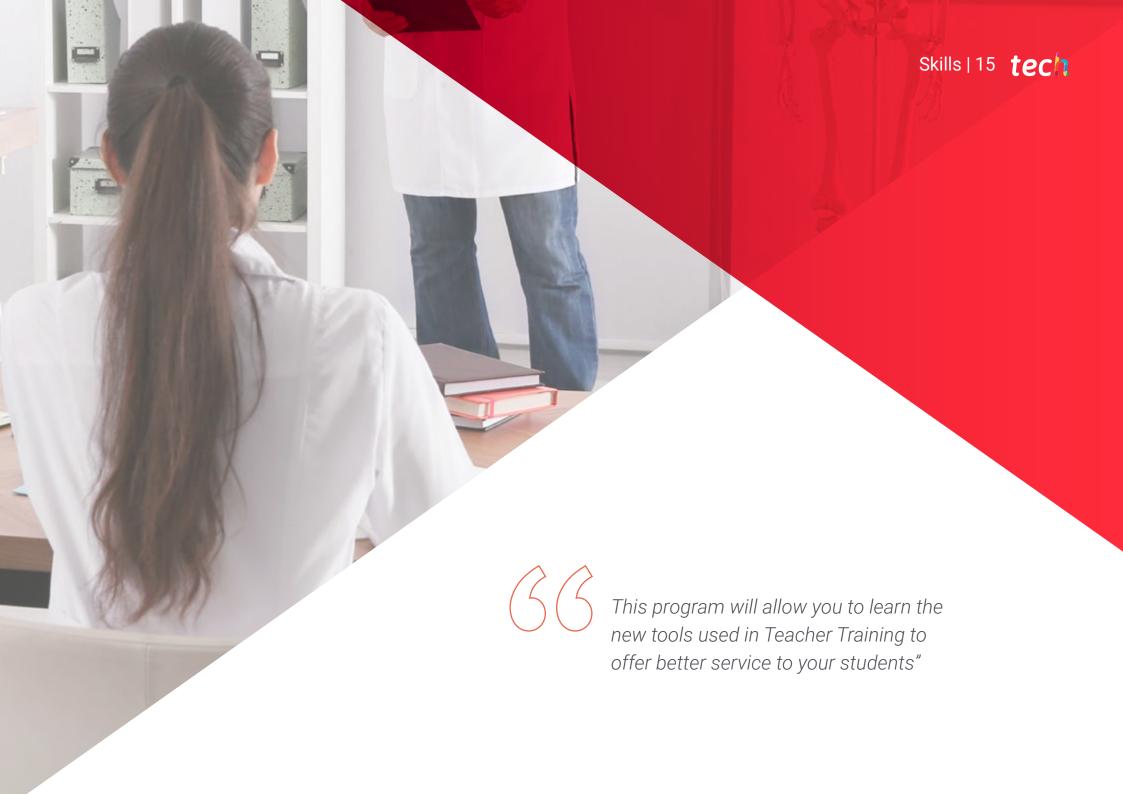
- Understand experience at the neural level
- Discover learning at the neuronal level

Module 11. Communication in the Classroom

- Communicate effectively with all members of the classroom
- Use images and videos as support material in the classroom
- Know how to solve communication problems







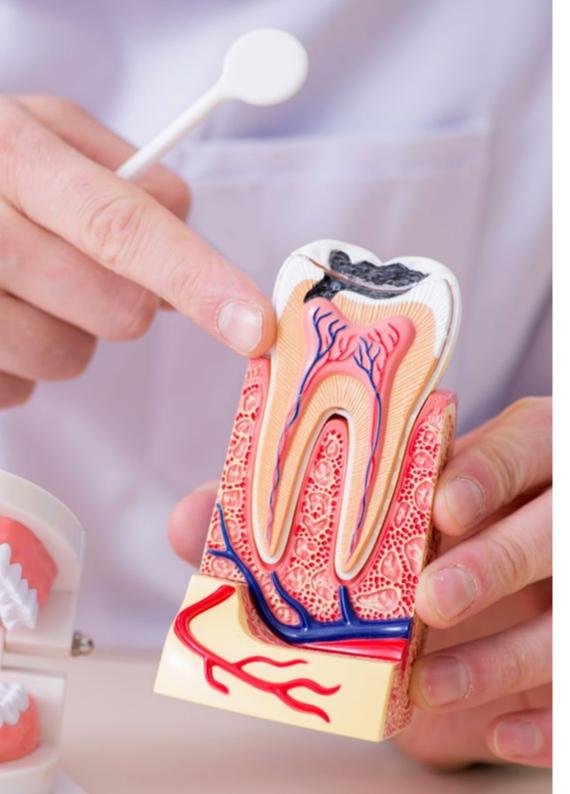
tech 16 | Skills



General Skills

- Gain knowledge about the curricular contents of the subjects related to the corresponding teaching specialization, as well as the body of didactic knowledge regarding the respective teaching and learning processes For professional training, knowledge of the respective professions will be included
- Plan, develop and evaluate the teaching and learning process, promoting
 educational processes that facilitate the acquisition of the skills of the respective
 teachings, taking into account the level and previous preparation of the students,
 as well as the orientation of the students, both individually and in collaboration with
 other teachers and professionals of the center
- Search, obtain, process and communicate information (oral, printed, audiovisual, digital or multimedia), transform it into knowledge and apply it in the processes of teaching and learning in their own subjects
- Determine the curriculum to be implemented in an educational center by participating in its collective planning; develop and apply didactic methodologies, both group and personalized, adapted to the diversity of the students
- Design and develop learning spaces with special attention to equity, emotional and values education, equal rights and opportunities between men and women, citizenship training and respect for human rights that facilitate life in society, decision-making and the construction of a sustainable future

- Acquire strategies to stimulate student effort and promote their ability to learn by themselves and with others, and develop thinking and decision-making skills that facilitate autonomy, confidence and personal initiative
- Gain knowledge about the processes of interaction and communication in the classroom, master the social skills and abilities necessary to promote learning and coexistence in the classroom, and deal with problems that may arise in the classroom
- Design and carry out formal and non-formal activities that contribute to making the
 center a place of participation and culture in the environment where it is located;
 develop the functions of tutoring and guidance of students in a collaborative and
 coordinated manner; to participate in the evaluation, research and innovation of
 teaching and learning processes
- Get to know the regulations and institutional organization of the educational system and quality improvement models applicable to educational centers
- Know and analyze the historical characteristics of the teaching profession, its current situation, perspectives and interrelation with the social reality of each era
- Informing and advising families about the teaching and learning process and about the personal, academic and professional orientation of their children





Specific Skills

- Get to know the characteristics of the students, their social contexts and motivations
- Understand the personality development of these students and the possible dysfunctions that affect learning
- Elaborate proposals based on the acquisition of knowledge, skills and intellectual and emotional skills
- Identify and plan for the resolution of educational situations that affect students with different abilities and learning rhythms
- Know the processes of interaction and communication in the classroom and in the center, address and solve possible problems
- Know the historical evolution of the educational system in our country
- Know and apply resources and strategies for information, tutoring and academic and professional orientation
- Promote actions of emotional education in value and citizenship training
- Participate in the definition of the educational project and in the general activities
 of the center according to criteria of quality improvement, attention to diversity,
 prevention of learning and coexistence problems
- Relate education to the environment and understand the educational role of the family and the community, both in the acquisition of skills and learning and in education in respect for rights and freedoms, equal rights and opportunities between men and women and in the equal treatment and non-discrimination of people with disabilities

tech 18 | Skills

- Get to know the historical evolution of the family, its different types and the incidence of the family context in education
- Acquire social skills in family relations and orientation
- Know the formative and cultural value of the subjects corresponding to the specialization and the contents that are studied in the respective teachings
- Gain knowledge about the history and recent developments of the subjects and their perspectives in order to be able to transmit a dynamic vision of them
- Know the contexts and situations in which the different curricular contents are used or applied
- In the case of psycho-pedagogical and professional orientation, to know the processes and resources for the prevention of learning and coexistence problems, evaluation processes and academic and professional orientation
- Get to know the theoretical-practical developments of teaching and learning of the subjects corresponding to the specialization
- Transform the syllabus into activity and work programs
- Acquire criteria for the selection and elaboration of educational materials
- Foster a climate that facilitates learning and values the contributions of the students
- Integrate audiovisual communication and multimedia training in the teaching and learning process
- Get to know evaluation strategies and techniques and to understand evaluation as an instrument of regulation and stimulus to effort
- $\bullet\,$ Get to know and apply innovative teaching proposals in the area of specialization
- Critically analyze the performance of teaching, good practices and guidance using quality indicators
- Identify the problems related to the teaching and learning of the subjects of the specialization and propose alternatives and solutions



- Know and apply basic methodologies and techniques of educational research and evaluation and be able to design and develop research, innovation and evaluation projects
- Acquire experience in the planning, teaching and evaluation of the subjects corresponding to the specialization
- Master the social skills and abilities necessary to foster a climate that facilitates learning and coexistence
- Participate in the proposals for improvement in the different areas of performance
- Summarize the training acquired throughout all the teachings described and demonstrate the acquisition of the competences
- Demonstrate a command of the English language corresponding to level B1 according to the Common European Framework of Reference for Languages
- Get to know the psycho-pedagogical characteristics of the students in order to be able to evaluate them and issue the required reports
- Know the measures of attention to diversity that can be adopted in order to be able to give the necessary advice in each case
- Analyze the organization and functioning of a center to coordinate the personal, educational and professional orientation of students in collaboration with the members of the school community
- Develop the necessary skills and techniques to be able to adequately advise families about the development and learning process of their children
- Identify public services and community entities with which the center can collaborate and promote and plan, in collaboration with the management team, the necessary actions for a better attention of the students



This program will allow you to learn in a theoretical and practical way, through virtual learning systems, to develop your work with total guarantees of success"



Training from leading experts in the field"

tech 22 | Course Management

Management



Dr. Barboyón Combey, Laura

- Teacher in postgraduate university studies of High School Teacher Formation
- Teacher of Primary Education in several schools
- Doctor in Education from the University of Valencia
- Master's Degree in Psychopedagogy from the University of Valencia
- Degree in Primary School Education with a major in English Teaching from the Catholic University of Valencia San Vicente Mártir





The structure of the contents has been designed by the best professionals in the Teacher Training sector, with extensive experience and recognized prestige in the profession, backed by the volume of cases reviewed and studied, and with extensive knowledge of new technologies applied to teaching.





tech 26 | Structure and Content

Module 1. Learning and Development of Personalities

- 1.1. Introduction: Relationship between Learning and Development, Education and Culture
 - 1.1.1. Introduction
 - 1.1.2. The Common Concept of Psychological Development
 - 1.1.3. An Alternative to the Common Concept of Psychological Development the Social and Cultural Nature of Development
 - 1.1.4. The Role of Education in Psychological Development
 - 1.1.5. Schooling as an Essential Context for Psychological Development
 - 1.1.6. Essential Social Factors in Learning
 - 1.1.7. Stages of Development
 - 1.1.8. Key Developmental Processes
- 1.2. Conceptions of Learning and Learner Development
 - 1.2.1. Concept of Learning
 - 1.2.2. Main Theories of Learning and Development
 - 1.2.2.1. Theories of Psychoanalysis
 - 1.2.2.1.1. Freud's Theory
 - 1.2.2.1.2. Erikson's Psychosocial Theory
 - 1.2.2.2. Behaviorist Theories
 - 1.2.2.2.1. Pavlov's Classical Conditioning Theory
 - 1.2.2.2.2. Skinner's Operating Conditioning Theory
 - 1.2.2.3. Cognitive Theories
 - 1.2.2.3.1. Information Processing Theory
 - 1.2.2.3.1.1. Robert Gagné's Instructional Theory
 - 1.2.2.3.2. Constructivism
 - 1.2.2.3.2.1. Verbal-Meaningful Learning Theory of David Ausubel
 - 1.2.2.3.2.2. Jean Piagetl's Genetic Epistemology
 - 1.2.2.3.2.3. Lev Vygotsky's Sociocultural Cognitive Theory
 - 1.2.2.3.2.4. Jerome Bruner's Discovery Learning
 - 1.2.2.4. Socio-Cognitive Theories
 - 1.2.2.4.1. Bandura's social-Cognitive Theory

- 1.3. Characterization of the Adolescence Stage: Physical and Sexual Development
 - 1.3.1. Puberty and Adolescence
 - 1.3.1.1. Puberty
 - 1.3.1.2. Cardiac Catheterization
 - 1.3.2. Psychological Effects of Puberty
 - 1.3.3. Early Developing Adolescents and Late Developing Adolescents
 - 1.3.3.1. Precocious Puberty
 - 1.3.3.2. Delay of Puberty
 - 1.3.4. Changing Patterns of Sexual Behavior
 - 1.3.5. The Context and Timing of Adolescent Sexual Behavior
 - 1.3.6. Love Affair and Intimacy
- 1.4. Psychological Dimensions related to School Learning: Social and Moral Development
 - 1.4.1. Main Socializing Agents
 - 1.4.1.1. The Family
 - 1.4.1.1.1 The Concept of Family
 - 1.4.1.1.2. The Adolescent and their Family
 - 1.4.1.2. The Peer Group
 - 1.4.1.3. Educational Centers
 - 1.4.1.4. The media
 - 1.4.2. Risks of Social Media
 - 1.4.3. Development of Moral Concepts. Various Theoretical Models
 - 1.4.3.1. Piaget
 - 1.4.3.2. Kohlberg
 - 1.4.4. Factors Influencing Adolescent Moral Development
 - 1.4.4.1. Differences Between Genders
 - 1.4.4.2. Intelligence
 - 1.4.4.3. At Home
 - 1.4.4.4. Friends
- 1.5. Psychological Dimensions Related to School Learning: Intelligence
 - 1.5.1. The Advent of Formal Thinking
 - 1.5.1.1. Characteristics of Formal Thinking
 - 1.5.1.2. Hypothetic-Deductive Thinking and Propositional Reasoning



Structure and Content | 27 tech

1.5.2.	Criticisms	to	Piaget's	View
--------	------------	----	----------	------

- 1.5.3. Cognitive Changes
 - 1.5.3.1. The Development of Memory
 - 1.5.3.1.1. Sensory Memory
 - 1.5.3.1.2. Short-Term Memory (STM)
 - 1.5.3.1.3. Long-Term Memory (LTM)
 - 1.5.3.2. The Development of Memory Strategies
 - 1.5.3.3. The Development of Metacognition
 - 1.5.3.3.1. The Development of Metacognition
 - 1.5.3.3.2. Knowledge and Metacognitive Control
- 1.5.4. Intelligence
 - 1.5.4.1. Cattell's Fluid and Crystallized Intelligence
 - 1.5.4.2. Sternberg Triarchic Theory
 - 1.5.4.3. Gardner's Multiple Intelligences
 - 1.5.4.4. Goleman's Emotional Intelligence
 - 1.5.4.5. Wechsler Scale
- 1.6. Psychological Dimensions related to School Learning: Identity, Self-Concept, and Motivation
 - 1.6.1. Self-Concept
 - 1.6.1.1. Definition of Self-Concept
 - 1.6.1.2. Factors Associated with the Development of Self-Concept
 - 1.6.2. Self-esteem
 - 1.6.3. Theoretical Approaches to Identity Development
 - 1.6.3.1. Different Ways of Elaborating Identity
 - 1.6.4. Motivation and Learning
- 1.7. The Teaching-Learning Process in Adolescence: General Principles
 - 1.7.1. Ausubel's Theory of Meaningful Verbal Learning
 - 1.7.1.1. Types of Learning in the School Context
 - 1.7.1.2. What is Already Known and the Desire to Learn: Conditions for Constructing Meaning
 - 1.7.1.3. The Processes of Assimilation of New Contents
 - 1.7.1.4. A Review of the Theory Thirty Years Later

tech 28 | Structure and Content

- 1.7.2. Processes of Knowledge Construction: The Constructivist Theory of Teaching and Learning
 - 1.7.2.1. School Education: A Social and Socializing Practice
 - 1.7.2.2. The Construction of Knowledge in the School Context: The Interactive Triangle
 - 1.7.2.3. The Processes of Knowledge Construction and the Mechanisms of Educational Influence
- 1.7.3. Why Do Only Humans Have Teaching?
- 1.8. The Teaching-Learning Process in Adolescence: Construction of Knowledge in the Classroom and Teacher/Student Interaction
 - 1.8.1. Teacher Effectiveness
 - 1.8.2. Teaching Styles
 - 1.8.3. Teaching Models
 - 1.8.4. The Role of the Teacher
 - 1.8.5. Expectations of the Teacher and the Student
- 1.9. The Teaching-Learning Process in Adolescence. Processes of Knowledge Construction and Peer-to-Peer Interaction
 - 1.9.1. Peer Interaction and Cognitive Development
 - 1.9.2. Cooperative Learning
 - 1.9.2.1. The Use of Cooperative Learning as a Didactic Method
- 1.10. Attention to Diversity and Educational Needs in the Adolescence Stage
 - 1.10.1. Historical Background
 - 1.10.2. The Warnock Report
 - 1.10.3. The Concept of Special Educational Needs
 - 1.10.4. The Causes of SEN
 - 1.10.5. Classification of SEN
 - 1.10.6. Learning Difficulties derived from Motor, Visual and Hearing Impairment. Educational Intervention
 - 1.10.7. Learning Difficulties Derived from Autism (ASD), Attention Deficit Hyperactivity Disorder (ADHD), Intellectual Disabilities (IDD) and High Abilities. Educational Intervention
 - 1.10.8. Behavioral Disorders in Childhood and Adolescence
 - 1.10.8.1. Epidemiology and Risk Factors for Behavioral Disorders
 - 1 10 8 2 Clinical Features and Forms of Presentation

- 1.10.9. Main Manifestations of Behavioral Disorders
 - 1.10.9.1. Attention Deficit Hyperactivity Disorder (ADHD)
 - 1.10.9.2. Dissocial Disorder (DD)
 - 1.10.9.3. Oppositional Defiant Disorder (ODD)
- 1.10.10. An Example of an Instrument to Detect Behavioral Disorders in the Classroom
- 1.10.11. Proposals for Therapeutic Intervention in the Classroom
 - 1.10.11.1. Attention Deficit Hyperactivity Disorder (ADHD)
 - 1.10.11.2. Oppositional Defiant Disorder (ODD) and Dissocial Disorder (DD)
- 1.11. Relationships in Adolescence and Conflict Management in the Classroom
 - 1.11.1. What is Mediation
 - 1.11.1.1 Types of Mediation
 - 1.11.1.1. School Mediation
 - 1.11.1.1.2. Family Mediation
 - 1.11.1.2. Insight Theory
 - 1.11.1.3. The Enneagram
 - 1.11.2. Strengths and Weaknesses of Implementing a Mediation Program
- 1.12. Principle of Personalized Education and Forms of Action
 - 1.12.1. Historical Evolution of Special Education
 - 1.12.1.1. The United Nations (UN)
 - 1.12.1.2. The Universal Declaration of Human Rights (UDHR)
 - 1.12.2. The Localization Dilemma
 - 1.12.3. Educational Inclusion
 - 1.12.4. The Dilemma of Differences
 - 1.12.5. Personalized Education
 - 1.12.6. Personal Learning Design
 - 1.12.7. Conclusions
 - 1.12.7.1. Learning by Doing

Module 2. Society, Family and Education

- 2.1. The Guidance Function of the Educational Center
 - 2.1.1. Educational Counselling
 - 2.1.1.1. Introduction
 - 2.1.1.2. Concept of Educational Guidance
 - 2.1.1.3. Guidance Functions in the Educational Center
 - 2.1.1.4. Origin of Educational Guidance
 - 2.1.1.5. Areas of Intervention
 - 2.1.1.5.1. Professional Guidance
 - 2.1.1.5.2. Development Guidance
 - 2.1.1.5.3. School Guidance
 - 2.1.1.5.4. Guidance in the Attention to Diversity
 - 2.1.1.6. Intervention Models
 - 2.1.1.6.1. Counseling Model
 - 2.1.1.6.2. Services Model
 - 2.1.1.6.3. Program Model
 - 2.1.1.6.4. Consultation Model
 - 2.1.1.6.5. Technological Model
 - 2.1.2. Principles of Guiding Action
- 2.2. The Tutor-Teacher and the Tutorial Action
 - 2.2.1. The Tutor's Profile and Competences
 - 2.2.2. Tutorial Action
 - 2.2.3. The Guidance Department
 - 2.2.3.1. Organization of the Guidance Department
 - 2.2.3.2. Composition of the Guidance Department
 - 2.2.3.3. Functions of the Guidance Department
 - 2.2.3.4. Functions of the Members of the Guidance Department
 - 2.2.3.4.1. Functions of the Head of the Guidance Department
 - 2.2.3.4.2. Functions of the Support Teacher
 - 2.2.3.4.3. Functions of the Therapeutic Pedagogy and Hearing and Language Teachers
 - 2.2.3.4.4. Functions of the Teacher of Occupational Training and Guidance
 - 2.2.4. Guidance and Tutorial Action in Occupational Training
 - 2.2.5. The Holland Typology's Model

- 2.3. Tutorial Action Tools
 - 2.3.1. Introduction
 - 2.3.2. The Tutorial Action Plan (TAP)
 - 2.3.2.1. Modalities of Autonomy
 - 2.3.2.1.1. Pedagogical Autonomy
 - 2.3.2.1.2. Managerial Autonomy
 - 2.3.2.1.3. Organizational Autonomy
 - 2.3.3. Information and Communication Technologies (ICT) in Tutorial Action
 - 2.3.3.1. Social Changes
 - 2.3.3.2. Changes in Education
 - 2.3.3.3. ICT used in Tutorial Action
 - 2.3.3.3.1. Webguests
 - 2.3.3.3.2. Blogs
 - 2.3.3.3.3. Webinars
 - 2.3.3.3.4. Wikis
 - 2.3.3.3.5. E-mail
 - 2.3.3.3.6. Discussion Forums
 - 2.3.3.4. Advantages of Using ICT in Tutorial Action
 - 2.3.3.5. Disadvantages of the Use of ICT in Tutorial Action
- 2.4. The Relationship of the Teacher-Tutor with the Student
 - 2.4.1. The Individualized Interview as the Main Tool
 - 2.4.1.1. Importance of Communication
 - 2.4.1.2. Interview between the Tutor Teacher and the Student
 - 2.4.1.3. The Interview in the Aid Relationship
 - 2.4.1.4. Interviewer Skills
 - 2.4.1.5. Types of Interviews
 - 2.4.1.5.1. According to the Number of Participants
 - 2.4.1.5.2. According to the Format
 - 2.4.1.5.3. According to the Mode or Channel

tech 30 | Structure and Content

	2.4.2.	Group Dynamics
		2.4.2.1. Group Dynamics: Some Examples of Techniques
		2.4.2.1.1. Discussion Groups
		2.4.2.1.2. Role-Playing
		2.4.2.1.3. Dialogical Pedagogical Discussion
		2.4.2.1.4. Cineforum
		2.4.2.2. Benefits of Applying Group Dynamics
	2.4.3.	Techniques for the Management of Coexistence
		2.4.3.1. Learning Values and Norms
		2.4.3.2. Social Emotional Education and Classroom Climate
		2.4.3.3. Strategies that Facilitate School Coexistence
		2.4.3.4. Programs to Educate in Coexistence
2.5.	Family and School Centers	
	2.5.1.	Introduction
	2.5.2.	The Evolution of the Family and Society
	2.5.3.	Demands Made by the Family to the Educational Center and Vice-Versa
		2.5.3.1. Demands from the School to the Family
		2.5.3.2. Demands from the Family to the School
	2.5.4.	Family-Educational Center Communication Channels: the School for Parents
		2.5.4.1. School for Parents
2.6.	The Family Interview	
	2.6.1.	Introduction
		2.6.1.1. The Ecological Theory of Bronfenbrenner
	2.6.2.	The Family Interview
		2.6.2.1. Keys to an Effective Interview
		2.6.2.2. Emotional Education
		2.6.2.3. Classification of Interviews
	2.6.3.	Structure of Interviews
	2.6.4.	Factors Involved in Family Interview
	2.6.5.	Steps in Family Interview

	2.6.6.	Interview Techniques 2.6.6.1. Educational Coaching 2.6.6.2. Context 2.6.6.3. Origins of Coaching 2.6.6.4. Principles of Coaching 2.6.6.5. Models of Coaching 2.6.6.6. Agents Involved in the Coaching Process 2.6.6.7. Benefits of Coaching
Mod	dule 3.	Complements for the Disciplinary Training of Sanitary Process
3.1.7	Technical	assistant nursing care technician (Logse)
	3.1.1.	Introduction
	3.1.2.	General competence and professional skills (RD 546/1995)
	3.1.3.	Competence units: realizations and criteria of realization (RD 546/1995)
	3.1.4.	Professional modules: terminal capacities, evaluation criteria and basic contents (RD 546/1995)
	3.1.5.	Curriculum: contents (RD 558/1995)
	3.1.6.	Practical activity applied to the TCAE cycle + explanatory video
3.2.	Mediur	m level health emergency technician
	3.2.1.	Introduction
	3.2.2.	General competence, professional, personal and social competences (RD 1397/2007)
	3.2.3.	Professional environment and prospective of the degree (RD 1397/2007)
	3.2.4.	General objectives, spaces and equipment (RD 1397/2007)
	3.2.5.	Professional modules: learning results of, evaluation criteria and basic contents pedagogical(RD 1397/2007)
	3.2.6.	Curriculum: contents (Order RD / 3391/2008)
	3.2.7.	Practical activity applied to the TES cycle
3.3.	Pharm	acy and Parapharmacy Technician
	3.3.1.	Introduction
	3.3.2.	General competence, professional, personal and social competences (RD 1689/2007)
	3.3.3.	Professional environment and prospective of the degree (RD 1689/2007)

3.3.4. General objectives, spaces and equipment (RD 1689/2007)

Structure and Content | 31 tech

3.3.5. Professional modules: learning results of, evaluation criteria and basic contents pedagogical(RD 1689/2007) 3.3.6. Curriculum: contents (Order RD / 2184/2009) 3.3.7. Practical activity applied to the TFP cycle Senior technician in pathological anatomy and cytodiagnosis 3.4.1. Introduction 3.4.2. General competence, professional, personal and social competences (RD 767/2014) 3.4.3. Professional environment and prospective of the degree (RD 767/2014) 3.4.4. General objectives, spaces and equipment (RD 767/2014) 3.4.5. Professional modules: learning results of, evaluation criteria and basic contents pedagogical(RD 767/2014) 3.4.6. Curriculum: contents (Order RD / 1526/2015) 3.4.7. Practical activity applied to the APC cycle + explanatory video Advanced Technician in Prosthetic Audiology 3.5.1 Introduction 3.5.2. General competence, professional, personal and social competences (RD 1685/2007) 3.5.3. Professional environment and prospective of the degree (RD 1685/2007) 3.5.4. General objectives, spaces and equipment (RD 1685/2007) 3.5.5. Professional modules: learning results of, evaluation criteria and basic contents pedagogical(RD 1685/2007) 3.5.6. Curriculum: contents (Order RD / 2217/2008) 3.5.7. Practical activity applied to the TES cycle Higher Technician in Dietetics 3.6.1. Introduction 3.6.2. General competence and professional skills (RD 536/1995) 3.6.3. Competence units: realizations and criteria of realization (RD 536/1995) 3.6.4. Professional modules: terminal capacities, evaluation criteria and basic contents (RD 536/1995) Curriculum: contents (RD 548/1995) 3.6.5. 3.6.6. Practical activity applied to the TES cycle Senior technician in health documentation and administration

3.7.2. General competence, professional, personal and social competences (RD 768/2014)

3.7.1. Introduction

Professional environment and prospective of the degree (RD 768/2014) 374 General objectives, spaces and equipment (RD 768/2014) Professional modules: learning results of, evaluation criteria and basic 3.7.5. contents pedagogical(RD 768/2014) 3.7.6. Curriculum: contents (Order RD / 1530/2015) 3.7.7. Practical activity applied to the DAS cycle + explanatory video Superior Technician in Oral Hygiene 3.8.1. Introduction General competence, professional, personal and social competences (RD 769/2014) Professional environment and prospective of the degree (RD 769/2014) 3.8.3. 3.8.4. General objectives, spaces and equipment (RD 769/2014) 3.8.5. Professional modules: learning results of, evaluation criteria and basic contents pedagogical(RD 769/2014) Curriculum: contents (Order RD / 1539/2015) 3.8.6. 3.8.7. Practical activity applied to the TSHB cycle Senior technician in Diagnostic Imaging and Nuclear Medicine Presentation of the subject General competence, professional, personal and social competences 392 (RD 770/2014) 3.9.3. Professional environment and prospective of the degree (RD 770/2014) General objectives, spaces and equipment (RD 770/2014) Professional modules: learning results of, evaluation criteria and basic contents pedagogical(RD 770/2014) Curriculum: contents (Order RD / 1540/2015) 3.9.7. Practical activity applied to the IPDMN cycle 3.10. Clinical and biomedical laboratory technician 3.10.1. Introduction 3.10.2. General competence, professional, personal and social competences (RD 771/2014) 3.10.3. Professional environment and prospective of the degree (RD 771/2014) 3.10.4. General objectives, spaces and equipment (RD 771/2014) 3.10.5. Professional modules: learning results of, evaluation criteria and basic contents pedagogical(RD 771/2014)

3.10.6. Curriculum: contents (Order RD / 1541/2015)

3.10.7. Practical activity applied to the LCB cycle

tech 32 | Structure and Content

- 3.11. Senior technician in orthoprosthetics and support products
 - 3.11.1. Introduction
 - 3.11.2. General competence, professional, personal and social competences (RD 905/2013)
 - 3.11.3. Professional environment and prospective of the degree (RD 905/2013)
 - 3.11.4. General objectives, spaces and equipment (RD 905/2013)
 - 3.11.5. Professional modules: learning results of, evaluation criteria and basic contents pedagogical(RD 905/2013).
 - 3.11.6. Curriculum: contents (Order RD / 1544/2015)
 - 3.11.7. Practical activity applied to the OPA cycle
- 3.12. Superior technician in dental prosthesis
 - 3.12.1. Introduction
 - 3.12.2. General competence, professional, personal and social competences (RD 1687/2011)
 - 3.12.3. Professional environment and prospective of the degree (RD 1687/2011)
 - 3.12.4. General objectives, spaces and equipment (RD 1687/2011)
 - 3.12.5. Professional modules: learning results of, evaluation criteria and basic contents pedagogical(RD 1687/2011)
 - 3.12.6. Curriculum: contents (Order RD / 109/2013)
 - 3.12.7. Practical activity applied to the TSPD cycle
- 3.13. Higher Technician in Radiotherapy and Dosimetry
 - 3.13.1. Introduction
 - 3.13.2. General competence, professional, personal and social competences (RD 772/2014)
 - 3.13.3. Professional environment and prospective of the degree (RD 772/2014)
 - 3.13.4. General objectives, spaces and equipment (RD 772/2014)
 - 3.13.5. Professional modules: learning results of, evaluation criteria and basic contents pedagogical(RD 772/2014)
 - 3.13.6. Curriculum: contents (Order RD / 1546/2015)
 - 3.13.7. Practical activity applied to the RTD cycle

Module 4. Study plan design of sanitary processes

- 4.1. Introduction to curriculum Design
 - 4.1.1. Introduction
 - 4.1.2. School Curriculum: Concept and Components
 - 4.1.3. Distribution of Competences. Levels of Curricular Concreteness
 - 4.1.4. Curriculum design: concept
 - 4.1.5. Programming, didactic programming and didactic units
 - 4.1.6. Curriculum models
- 4.2. Educational regulations
 - 4.2.1. Introduction
 - 4.2.2. State legislation: educational laws and curriculum regulations
 - 4.2.3. Regional curriculum legislation
 - 4.2.4. Main state regulations on vocational training
- 4.3. The Spanish Education System. Teaching Levels and Modalities
 - 4.3.1. Introduction and Objectives
 - 4.3.2. Education system and school system
 - 4.3.3. Factors and elements of the educational system
 - 4.3.4. General Characteristics of the In Spain Educational System
 - 4.3.5. The Essential Elements of the Educational System in Spain
 - 4.3.6. Early Childhood Education
 - 4.3.7. Primary Education
 - 4.3.8. Secondary Education
 - 4.3.9. Baccalaureate
 - 4.3.10. Special education
 - 4.3.11. Adult Education
- 4.4. General information on vocational training
 - 4.4.1. Introduction and Objectives
 - 4.4.2. General Principles of Professional Training
 - 4.4.3. General Objectives of Professional Training
 - 4.4.4. Vocational Training degree
 - 4.4.5. Access to the different levels of Vocational Training
 - 4.4.6. Types of professional modules
 - 4.4.7. Evaluation in Vocational Training

Structure and Content | 33 tech

- 4.5. Didactic programming in vocational training I
 - 4.5.1. Introduction and Objectives
 - 4.5.2. Educational Programming
 - 4.5.3. Communication Management
 - 4.5.4. Justification
 - 4.5.5. Context
- 4.6. Didactic programming in vocational training II
 - 4.6.1. Objectives
 - 4.6.2. Competencies
 - 4.6.3. Contents
 - 4.6.4. Methodology
 - 4.6.5. Assessment
 - 4.6.6. Evaluation of the Teaching-Learning Process
 - 4.6.7. Attention to Diversity
- 4.7. Work Unit in I Vocational Training
 - 4.7.1. Introduction and Objectives
 - 4.7.2. Work Unit
 - 4.7.3. Components of Working La Unit
 - 4.7.4. Justification
 - 4.7.5. Learning outcomes
- 4.8. Work unit in vocational training II
 - 4.8.1. Teaching Objectives
 - 4.8.2. Competencies
 - 4.8.3. Contents
 - 4.8.4. Methodology
 - 4.8.5. Timing
 - 4.8.6. Activities
 - 4.8.7. Resources
 - 4.8.8. Assessment
 - 4.8.9. Considerations for specifying teaching practice in didactic programs and work units

- 4.9. Other aspects of vocational training
 - 4.9.1. Introduction and Objectives
 - 4.9.2. Distance Vocational Training
 - 4.9.3. Dual Vocational Training
 - 4.9.4. Key Competencies
- 4.10. Elements of didactic programming in high school and baccalaureate and its differences with vocational training
 - 4.10.1. Introduction and Objectives
 - 4.10.2. Teaching Programming in High School
 - 4.10.3. Didactic programming in ESO/Bachillerato
 - 4.10.4. ESO/Bachillerato with Vocational Training

Module 5. Didactics of health processes

- 5.1. General Teaching and Learning Theories
 - 5.1.1. Teaching Communication
 - 5.1.2. Teaching Planning
- 5.2. The teaching role in professional training. Analysis of the reality of the student body
 - 5.2.1. Education and teachers after the meteorite
 - 5.2.2. Decalogue of Post-Digital Learning
 - 5.2.3. Exciting Teachers and Stimulating Learning Environments
 - 5.2.4. Five Dimensions of Expert Teachers
 - 5.2.5. The New Roles of the Teacher
 - 5.2.6 The Role of the Student
 - 5.2.7. How Do Students Learn?
 - 5.2.8. Learning Styles
 - 5.2.9. Metacognition
- 5.3. Learning Theories
 - 5.3.1. Introduction
 - 5.3.2. Learning Theories
 - 5.3.3. Implicit Theories
 - 5.3.4. Implicit Theories in Vocational and Education Training
 - 5.3.5. The Dual Vocational Training Model
 - 5.3.6. Bloom's Taxonomy and the SAMR Model

tech 34 | Structure and Content

5.4.	Instruc	tional Design	
	5.4.1.	Introduction	
	5.4.2.	Instructional Design	
	5.4.3.	Analysis	
	5.4.4.	Design	
	5.4.5.	Development	
	5.4.6.	Implementation	
	5.4.7.	Assessment	
	5.4.8.	The Instructional Designer	
5.5.	Didactic strategies. ICT, bloom's taxonomy and methodological change		
	5.5.1.	Introduction	
	5.5.2.	ICTs are changing teaching strategies	
	5.5.3.	Teaching didactic strategies with ICT	
	5.5.4.	Strategies and ICT resources associated with Bloom's taxonomy	
	5.5.5.	The methodological change invited by technology	
	5.5.6.	Gamification	
	5.5.7.	Flipped classroom	
	5.5.8.	Project-Based Learning(APB)	
5.6.	Teachi	ng- Learning Activities	
	5.6.1.	Introduction	
	5.6.2.	Towards Personalized Teaching	
	5.6.3.	Learning Situations in Personalized Plan	
	5.6.4.	Techniques that Favor Personalized Teaching	
	5.6.5.	Personalized Programming of the Teaching-Learning Process	
	5.6.6.	Guide to Self-Employment	
	5.6.7.	Design of Activities	
	5.6.8.	Activities	
5.7.	Teaching resources: selection and classification		
	5.7.1.	Teaching Resources, Means and Materials	
	5.7.2.	Functions of the Teaching Resources in Vocational Training	
	5.7.3.	Types of Teaching Resources	
	5.7.4.	Elaboration and Selection of Teaching Materials and Resources	
	5.7.5.	Elaboration of Digital Resources	
	5.7.6.	Rights of the Author	

Introduction to Resource Selection and Classification Methodology for the Development of a Repertoire 5.7.9. Classification of Resources 5.7.10. Search and Selection of Resources 5.7.11. Analysis (Cataloging and Critical Appraisal) of Resources 5.7.12. Presentation of the Resource Repository Creation of a virtual learning environment 5.8.1. Knowledge of virtual learning environments Elements for the creation of an EVA 5.8.3. EVA communication tools 5.8.4. Learn about specific examples of EVA in the specialty of Healthcare Processes Evaluation in vocational training and instruments 5.9.1. Know the importance of evaluation in the teaching-learning process Identify evaluation as a process of educational improvement Know the characteristics of evaluation in vocational training 5.9.4. Identify the different types of Assessment and time, as it of application Evaluation techniques in VET 5.9.5. Instruments for evaluation in VET 5.9.6. Evaluation instruments as instruments of regulation and encouragement 5.9.7. Examples of evaluation instruments in VET in the health family 5.10. Specific aspects of learning in health vocational training 5.10.1. Healthcare Vocational Training and its specific characteristics 5.10.2. Vocational training and its challenges 5.10.3. Dual training and its curricular basis 5.10.4. La Distance Vocational Training 5.10.5. Dual training and its curricular basis

Module 6. Teaching Innovation and Initiation to Educational Research

- 6.1. Educational Innovation as a Process and School Improvement
 - 6.1.1. Education and the New Scenarios of the Global and Local Context
 - 6.1.2. Key Concepts: Educational Innovation, Change, Reform and Educational Improvement
 - 6.1.3. Educational Paradigms and Innovation Purposes
 - 6.1.4. Why Innovate, the Meaning of Innovation
 - 6.1.5. Process Models to Generate Educational Innovation
 - 6.1.6. The Importance of a Strategic Approach to Incorporate Educational Innovations
 - 6.1.7. Challenges of Educational Innovation: the Need for a Paradigm Shift and the Role of Research for Educational Improvement
- 6.2. Teaching Innovation: Perspectives, Challenges and Professional Learning
 - 6.2.1. Areas of Innovation in the Educational Context
 - 6.2.2. The Case of Learning Communities
 - 6.2.3. The Obstacles and Challenges of Innovation in the Educational Context
 - 6.2.4. How Do Teachers Learn? From Transmitting Teachers to Inquiring and Creative Teachers
 - 6.2.5. Factors to Promote Learning and Professional Development
 - 6.2.6. From Collective Learning to the Professional Development of the Teaching Staff
 - 6.2.7. Spaces for Meeting and Professional Learning: Congresses, Innovation Conferences, Professional Networks, Communities of Practice and MOOCS
- 6.3. The Design of a Good Practice of Teaching Innovation
 - 6.3.1. From Professional Learning to Good Teaching Practices
 - 6.3.2. Good Practices and the Necessary Conceptual Change
 - 6.3.3. Aspects to be Taken into Account in the Design of Good Teaching Practice
 - 6.3.4. One More Step: Designing and Self-Evaluating Innovative Projects and Practices
- 6.4. Innovative Learning-Centered Designs to Promote Learner Ownership: Innovative Strategies and Practices
 - 6.4.1. The Learner is the Protagonist of its Learning
 - 6.4.2. Rationale for Selecting Learning-Centered Teaching Strategies: Situated Cognition

- 6.4.3. Rationale for Selecting Learning-Centered Teaching Strategies: The Learning Approach
- 6.4.4. Generalization and Transfer of Learning: Keys to Promote Learner Protagonism
- 6.4.5. Teaching Strategies to Encourage Students' Engagement with their Learning
- 6.4.6. Design of Innovative Practices Focused on Learning: Service-Learning
- 6.5. Innovative Use of Didactic Resources and Means
 - 6.5.1. Paradigm Shift: From Solid Knowledge to Liquid Information
 - 6.5.2. Metaphors on WEB 2.0 and their Educational Implications
 - 6.5.3. New Literacies: Educational Visions and Consequences
 - 6.5.4. Digital Literacy and the Development of Competencies
 - 6.5.5. The Meaning and Practices of Digital Literacy in Schools
 - 6.5.6. Literacy and Citizenship: More than ICT Integration
 - 6.5.7. Good Practices in the Innovative Use of Technological Resources
- 6.6. Learning-Oriented Evaluation: Orientation and Design of Good Practices
 - 6.6.1. Evaluation as a Learning Opportunity
 - 6.6.2. Characteristics of Innovative Evaluation
 - 6.6.3. The Dimensions of Evaluation: the Ethical and the Technical-Methodological Question
 - 6.6.4. Innovative Evaluation: How to Plan the Evaluation to Orient it to Learning
 - 6.6.5. Quality Criteria for Developing a Learning-Oriented Evaluation Process
 - 6.6.6. How to Foster Improvement and Learning from Evaluation Results
- 6.7. Teacher Self-Assessment and Learning Improvement: The Challenge of Educational Innovation
 - 6 7.1. Educational Improvement Makes it Essential to Self-Evaluate the Teaching
 - 6.7.2. The Self-Evaluation of Teaching Practice as a Process of Reflection and Formative Accompaniment
 - 6.7.3. Areas of Self-Evaluation of the Teaching Task
 - 6.7.4. Self-Evaluation of Schools for the Improvement of their Educational Processes from an Inclusive Perspective

tech 36 | Structure and Content

- 6.8. New Technologies and Educational Research: Tools for Educational Improvement
 - 6.8.1. Educational Research has its Own Character
 - 6.8.2. The Research Process and the Educational Researcher's Viewpoint
 - 6.8.3. Educational Research in the Current Context
 - 6.8.4. Technological Tools for the Development of Educational Research
 - 6.8.4.1. Searching and Updating Information on the Internet
 - 6.8.4.2. Organizing Information
 - 6.8.4.3. Collection of Information in the Field Work
 - 6.8.4.4. Analysis of the Information: Quantitative and Qualitative
 - 6.8.4.5. Report Writing and Publication of Information
- 6.9. From Educational Research to Classroom Research: Improving the Teaching-Learning Process
 - 6.9.1. Educational Research Functions
 - 6.9.2. From Educational Research to Research in the Classroom
 - 6.9.3. Classroom Research and Teachers' Professional Development
 - 6.9.4. Ethical Considerations for the Development of Educational Research
- 6.10 Educational Challenges for the Research and Improvement of Teaching Practice of the Specialty
 - 6.10.1. Educational Challenges for the 21st Century
 - 6.10.2. Research, Innovation and Best Practices in the Specialty
 - 6.10.3. Deontological Framework for Teaching Practice

Module 7. Educational Processes and Contexts

- 7.1. The White Paper and the 1970 Education Law
 - 7.1.1. Introduction
 - 7.1.2. White Paper
 - 7.1.2.1. What is a White Paper?
 - 7.1.2.2. White Paper. Educational in Spain: Bases for an Educational Policy
 - 7.1.3. The General Education Law of 1970: Preamble and Goals
 - 7131 Preamble
 - 7.1.3.2. Purposes

- 7.1.4. The General Law of Education of 1970: Educational Levels
 - 7.1.4.1. Preschool Education
 - 7.1.4.2. General Basic Education
 - 7.1.4.3. Baccalaureate
 - 7.1.4.4. University Education
 - 7.1.4.5. Professional Formation
- 7.1.5. The General Education Law of 1970: Schools and Teachers
 - 7.1.5.1. Educational Centers
 - 7.1.5.2. Professors
- 7.2. The LODE of 1985 and the LOGSE of 1990
 - 7.2.1. Introduction
 - 7.2.1.1. Early Childhood Education
 - 7.2.1.2. Primary Education
 - 7.2.1.3. High School
 - 7.2.1.4. Baccalaureate
 - 7.2.1.5. Professional Training
 - 7.2.1.6. Special Education
- 7.3. The Organic Law on Education (LOE)
 - 7.3.1. Introduction
 - 7.3.2. Organic Law on Education (LOE):Principles
 - 7.3.3. Organic Law on Education (LOE): Teaching
 - 7.3.3.1. Early Childhood Education
 - 7.3.3.2. Primary Education
 - 7.3.3.3. Secondary Education
 - 7.3.3.4. Baccalaureate
 - 7.3.3.5. Professional Formation
- 7.3.4. Organic Law on Education (LOE): Itineraries
- 7.4. The Organic Law for the Improvement of the Quality of Education (LOMCE)
 - 7.4.1. Introduction
 - 7.4.2. LOMCE: Currículum
 - 7.4.3. LOMCE: Secondary Education
 - 7.4.4. LOMCE: Baccalaureate

Structure and Content | 37 tech

7.4.5.	LOMCE: Professional Training					
	7.4.5.1. Basic Vocational Training					
	7.4.5.2. Intermediate Vocational Training					
	7.4.5.3. Higher Vocational Training					
	7.4.5.4. Dual Vocational Training					
7.4.6.	LOMCE: Educational System Itineraries					
7.4.7.	LOMCE: Key Skills					
The Org	ganization of the Institutions					
7.5.1.	Concept of School					
7.5.2.	Components of the School Center					
7.5.3.	Characteristics of Educational Centers					
	7. 5.3.1. Autonomy of the Centers					
	7. 5.3.2. Functions of The School					
_	ement and Leadership Applied to the Educational Institution: ement Team					
7.6.1.	Management of the Educational Institution					
	7.6.1.1. Conceptions of the Term Management					
7.6.2.	Leadership					
	7. 6.2.1. Concept of Leader					
	7. 6.2.2. Gestation of the Leader					
	7. 6.2.3. The Authentic Leader					
7.6.3.	Leadership in Today's Organizations					
	7. 6.3.1. Importance of Authentic Leadership					
	7. 6.3.2. The Need for Authentic Leadership in Education					
	7. 6.3.3. Types of Leadership					
7.6.4.	Leadership in the Management of Educational Institutions and Initiatives					
	7.6.4.1. Leadership of the Management Team					
	7.6.4.2. Pedagogical Leadership of the Director					

7.6.4.3. Leadership of the Head of Studies

7.5.

7.6.

- -	1.4					
7. 7.	Management and Leadership Applied to the Educational Institution: Teaching Team					
	7.7.1.	Teaching Team: Functions and Rights of the Teaching Staff				
	7.7.2.	Teachers Organization				
		7.7.2.1. Teamwork				
		7.7.2.1.1. Working Groups				
		7.7.2.2. The Teacher as Tutor				
		7.7.2.2.1. The Profile of the Tutor				
		7.7.2.2.2. Duties of the Tutor				
		7.7.2.3. The Teacher-Coach				
		7.7.2.3.1. Conceptualization and Characteristics				
		7.7.2.3.2. The Coach				
		7.7.2.4. Networking				
	7.7.3.	Leadership of the Teaching Staff				
		7.7.3.1. The Leadership of the Tutor				
		7.7.3.2. Teacher Leadership				
7.8.	The Gu	idelines of a School Center				
	7.8.1.	School-Based Education Project				
		7.8.1.1. The Content of School-Based Education Project				
		7.8.1.2. Development of School-Based Education Project				
		7.8.1.3. Implementation of School-Based Education Project				
		7.8.1.4. Evaluation of School-Based Education Project				
	7.8.2.	Internal Rules				
		7. 8.2.1. The Content School-Based Education Project, a Discretionary Matter				
	7.8.3.	Specific Plans				
		7.8.3.1. Purpose, Typology and Content				
		7. 8.3.2. Another Way of Expressing the School-Based Education Project				
	7.8.4.	Annual Report				
		7.8.4.1. Guidelines for the Preparation of an Educational Center's Annual Report				
		7.8.4.2. Autonomy as a Requirement				

tech 38 | Structure and Content

7.9.	The Org	ganizational Structure of a Center and Communication Instruments				
	7.9.1.	Collegiate Bodies				
		7.9.1.1. The School Council				
		7.9.1.1.1. Composition				
		7.9.1.1.2. Election and Renewal of the School Board				
		7.9.1.1.3. Competencies				
		7.9.1.2. The Teaching Staff				
	7.9.2.	Educational Coordination Bodies				
		7.9.2.1. Teaching Departments				
		7.9.2.2. Guidance Department in Compulsory Secondary Education				
		7.9.2.3. Complementary and Extracurricular Activities Department				
		7.9.2.4. Pedagogical Coordination Commission				
7.10.	Curriculum Management					
	7.10.1.	The School Space: the Organization of the Classroom				
	7.10.2.	Assessment of the Spatial Design of the Classroom				
		7.10.2.1. Systematic Observation of Users in the Course of Using the Space				
		7.10.2.2. Self-Application and Evaluation				
	7.10.3.	The School Space as a Dynamic Creation of the Teacher				
	7.10.4.	School Time				
	7.10.5.	Student Organization				
		7.10.5.1. Vertical Organization of the Student Body				
		7.10.5.1.1. Graduate School				
		7.10.5.1.2.The Ungraded School				
		7.10.5.1.3.The Multigrade School				
		7.10.5.2. Horizontal Organization of the Student Body				
		7.10.5.2.1. The Autonomous Class				
		7.10.5.2.2. Departmentalization				
		7.10.5.2.3. Team Teaching by Teachers				

7.11. C	hange	and	Inno	vation	in	the	Scho	0
---------	-------	-----	------	--------	----	-----	------	---

- 7.11.1. Improvement in Education
 - 7.11.1.1. From Change as a Necessity to Change as an Opportunity
 - 7.11.1.2. Global Versus Partial Change
 - 7.11.1.3. Organizational Versus Social Change
 - 7.11.1.4. Towards Successful Change
- 7.11.2. Institutional Innovation
- 7.11.3. The Creation and Management of Collective Knowledge
 - 7.11.3.1. Departments and Educational Teams as Structures for Innovation
 - 7.11.3.2. Strategies for Intervention in Collaborative Contexts
- 7.11.4. Teachers and Managers as Agents of Change
- 7.12. Change and Innovation in the School Center: Spatial Context and Didactic Project
 - 7.12.1. The Planning Process for the Improvement of the Spatial Context of Learning
 - 7.12.2. The Imperatives for Change and the School in its Environment
 - 7.12.3. The Traditional Model
 - 7.12.4. Spatial Context and Didactic Project
 - 7.12.5. Infrastructure of the New Learning Contexts
 - 7.12.6. Strategies for the Improvement of the Quality of Life in the School Center
 - 7.12.6.1. Search for Correspondence between the Designs of the Building and the Furniture
 - 7.12.6.2. Development of a New Conception of the Workplace of the Student
 - 7.12.6.3. Redistribution of the Work Areas by Means of the Furniture
 - 7.12.6.4. The Participation of Students in the Appropriation of Space
 - 7.12.6.5. The Urban Planning Dimension

Module 8. Inclusive Education and Attention to Diversity

- 8.1. Concept of Inclusive Education and its Key Elements
 - 8.1.1. Conceptual Approach
 - 8.1.2. Difference Between Integration and Inclusion
 - 8.1.2.1. Integration Concept
 - 8.1.2.2. Inclusion Concept
 - 8.1.2.3. Difference Between Integration and Inclusion

Structure and Content | 39 tech

		8.1.3.1. Key Strategic Aspects						
	8.1.4.	The Inclusive School and the Education System						
		8.1.4.1. The Challenges of the Education System						
8.2.	Inclusiv	Inclusive Education and Attention to Diversity						
	8.2.1.	Concept of Attention to Diversity						
		8.2.1.1. Types of Diversity						
	8.2.2.	Diversity and Educational Inclusion Measures						
		8.2.2.1. Methodological guidelines						
8.3.	Multile	Multilevel Teaching and Cooperative Learning						
	8.3.1.	Key Concepts						
		8.3.1.1. Multilevel Teaching						
		8.3.1.2. Cooperative Learning						
	8.3.2.	Cooperative Teams						
		8.3.2.1. Conceptualization of Cooperative Teams						
		8.3.2.2. Functions and Principles						
		8.3.2.3. Essential Elements and Advantages						
	8.3.3.	Benefits of Multilevel Teaching and Cooperative Learning						
		8.3.3.1. Benefits of Multilevel Teaching						
		8.3.3.2. Benefits of Cooperative Learning						
	8.3.4.	Barriers to the Implementation of Inclusive Schools						
		8.3.4.1. Political Barriers						
		8.3.4.2. Cultural Barriers						
		8.3.4.3. Didactic Barriers						
		8.3.4.4. Strategies to Overcome Barriers						
8.4.	Social	Social Inclusion						
	8.4.1.	Inclusion and Social Integration						
		8.4.1.1. Definition of Integration and Elements						
		8.4.1.2. Concept of Social Inclusion						
		8.4.1.3. Inclusion vs. Integration						
	8.4.2.	Inclusion in Education						
		8.4.2.1. Social Inclusion at School						

8.1.3. Key Elements of Educational Inclusion

- 8.5. Inclusive School Assessment
 - 8.5.1. Assessment Parameters
- 8.6. ICT and UDL in Inclusive Schools
 - 8.6.1. Traditional Teaching Methods
 - 8.6.2. ICT
 - 8.6.2.1. Concept and Definition of ICT
 - 8.6.2.2. Characteristics of ICT
 - 8.6.2.3. Telematics Applications and Resources
 - 8.6.2.4. ICT in the Inclusive School
 - 8.6.3. Universal Design for Learning
 - 8.6.3.1. What is DUA?
 - 8.6.3.2. UDL Principles
 - 8.6.3.3. The Application of the UDL to the Curriculum
 - 8.6.3.4. Digital Resources and UDL
 - 8.6.4. Digital Media to Individualize Classroom Learning

Module 9. Creativity and Emotional Education in the Classroom

- 9.1. Emotional Intelligence and the Education of Emotions according to the Mayer and Salovey Model
- 9.2. Other Models of Emotional Intelligence and Emotional Transformation
 - 9.2.1. Emotional Competence Models
 - 9.2.2. Social Competence Models
 - 9.2.3. Multiple Models
- 9.3. Socio-Emotional Skills and Creativity According to Level of Intelligence
- 9.4. Concept of Emotional Quotient, Intelligence and Dyssynchrony Accommodation in High Intellectual Capacities
- 9.5. Concept of Hyperemotivity
- 9.6. Current Scientific Studies on Creativity, Emotions, Self-Awareness and Intelligence
 - 9.6.1. Neuroscientific Studies
 - 9.6.2. Applied Studies
- 9.7. Practical Classroom Resources to Prevent Demotivation and Hyperemotivity

tech 40 | Structure and Content

- 9.8. Standardized Tests to Assess Emotions and Creativity
 - 9.8.1. Creativity Tests and Quizzes
 - 9.8.2. Assessing Emotions
 - 9.8.3. Laboratories and Valuation Experiences
- 9.9. Inclusive Schools: Humanist Model and Emotional Education Interrelation

Module 10. Neuroeducation

- 10.1. Introduction to Neuroeducation
- 10.2. Main Neuromyths
- 10.3. Attention
- 10.4. Emotion
- 10.5. Motivation
- 10.6. The Learning Process
- 10.7. Memory
- 10.8. Stimulation and Early Interventions
- 10.9. Importance of Creativity in Neuroeducation
- 10.10. Methodologies that allow the Transformation of Education in Neuroeducation

Module 11. Communication in the Classroom

- 11.1. Learning to Teach
 - 11.1.1. Communication Processes
 - 11.1.2. Teaching Transmission Processes
- 11.2. Oral Communication
 - 11.2.1. Voice in the Classroom
 - 11.2.2. Voice Care in the Classroom
- 11.3. Communication Support Systems
 - 11.3.1. The Use of the Blackboard
 - 11.3.2. The Use of Projectors
- 11.4. The Use of Images in Teaching
 - 11.4.1. Images and Licenses for Use
 - 11.4.2. Author Images
- 11.5. The Use of Video in Teaching
 - 11.5.1. Video as a Support Material
 - 11.5.2. Teaching through Videos





Structure and Content | 41 tech

- 11.6. Written Communication
 - 11.6.1. The Reports and Written Assignments
 - 11.6.2. Blogs and Forums
- 11.7. Communication Difficulties
 - 11.7.1. Teaching Difficulties
 - 11.7.2. Classroom Difficulties
- 11.8. Collaborative Processes vs. Competition
 - 11.8.1. Advantages and Disadvantages of Collaborative Learning
 - 11.8.2. Advantages and Disadvantages of Competency-Based Learning
- 11.9. Development of Support Materials
 - 11.9.1. Classroom Supplies
 - 11.9.2. Consultation Material
- 11.10. Development of Network Teaching
 - 11.10.1. Teaching Resources on the Internet
 - 11.10.2. Wikis and Reference Material on the Internet



Make the most of this opportunity to surround yourself with expert professionals and learn from their work methodology"



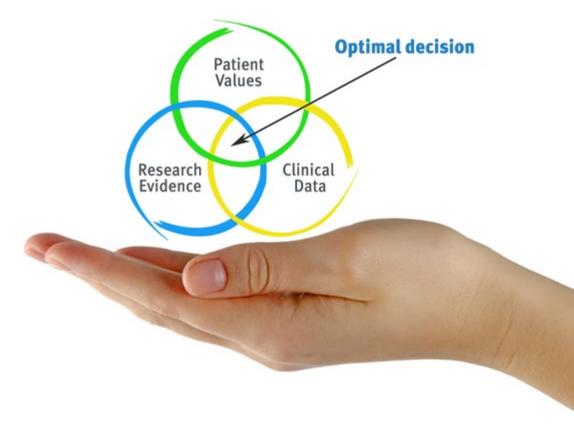


tech 44 | Methodology

At TECH Education School we use the Case Method

In a given situation, what should a professional do? Throughout the program students will be presented with multiple simulated cases based on real situations, where they will have to investigate, establish hypotheses and, finally, resolve the situation. There is an abundance of scientific evidence on the effectiveness of the method.

With TECH, educators can experience a learning methodology that is shaking the foundations of traditional universities around the world.



It is a technique that develops critical skills and prepares educators to make decisions, defend their arguments, and contrast opinions.



Did you know that this method was developed in 1912, at Harvard, for law students? The case method consisted of presenting students with real-life, complex situations for them to make decisions and justify their decisions on how to solve them. In 1924, Harvard adopted it as a standard teaching method"

The effectiveness of the method is justified by four fundamental achievements:

- Educators who follow this method not only grasp concepts, but also develop their mental capacity, by evaluating real situations and applying their knowledge.
- 2. The learning process is solidly focused on practical skills that allow educators to better integrate the knowledge into daily practice.
- **3.** Ideas and concepts are understood more efficiently, given that the example situations are based on real-life teaching.
- **4.** Students like to feel that the effort they put into their studies is worthwhile. This then translates into a greater interest in learning and more time dedicated to working on the course.



tech 46 | Methodology

Relearning Methodology

At TECH we enhance the case method with the best 100% online teaching methodology available: Relearning.

Our University is the first in the world to combine case studies with a 100% online learning system based on repetition, combining a minimum of 8 different elements in each lesson, which represent a real revolution with respect to simply studying and analyzing cases.

Educators will learn through real cases and by solving complex situations in simulated learning environments. These simulations are developed using state-of-the-art software to facilitate immersive learning.



Methodology | 47 tech

At the forefront of world teaching, the Relearning method has managed to improve the overall satisfaction levels of professionals who complete their studies, with respect to the quality indicators of the best online university (Columbia University).

With this methodology we have trained more than 85,000 educators with unprecedented success in all specialties. All this in a highly demanding environment, where the students have a strong socio-economic profile and an average age of 43.5 years.

Relearning will allow you to learn with less effort and better performance, involving you more in your specialization, developing a critical mindset, defending arguments, and contrasting opinions: a direct equation to success.

In our program, learning is not a linear process, but rather a spiral (learn, unlearn, forget, and re-learn). Therefore, we combine each of these elements concentrically.

The overall score obtained by our learning system is 8.01, according to the highest international standards.

tech 48 | Methodology

This program offers the best educational material, prepared with professionals in mind:



Study Material

All teaching material is produced by the specialist educators who teach the course, specifically for the course, so that the teaching content is really specific and precise.

These contents are then applied to the audiovisual format, to create the TECH online working method. All this, with the latest techniques that offer high quality pieces in each and every one of the materials that are made available to the student.



Educational Techniques and Procedures on Video

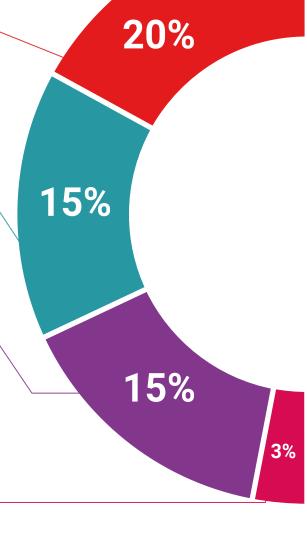
TECH introduces students to the latest techniques, with the latest educational advances, and to the forefront of Education. All this, first-hand, with the maximum rigor, explained and detailed for your assimilation and understanding. And best of all, you can watch them as many times as you want.



Interactive Summaries

The TECH team presents the contents attractively and dynamically in multimedia lessons that include audio, videos, images, diagrams, and concept maps in order to reinforce knowledge.

This exclusive multimedia content presentation training Exclusive system was awarded by Microsoft as a "European Success Story".





Additional Reading

Recent articles, consensus documents and international guidelines, among others. In TECH's virtual library, students will have access to everything they need to complete their course.

Expert-Led Case Studies and Case Analysis

Effective learning ought to be contextual. Therefore, TECH presents real cases in which the expert will guide students, focusing on and solving the different situations: a clear and direct way to achieve the highest degree of understanding.



Testing & Retesting

We periodically evaluate and re-evaluate students' knowledge throughout the program, through assessment and self-assessment activities and exercises: so that they can see how they are achieving your goals.



Classes

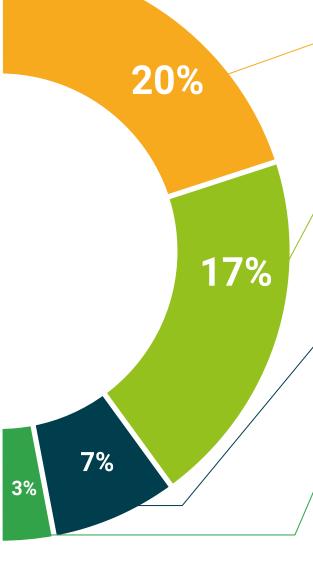
There is scientific evidence suggesting that observing third-party experts can be useful.

Learning from an Expert strengthens knowledge and memory, and generates confidence in future difficult decisions.



Quick Action Guides

TECH offers the most relevant contents of the course in the form of worksheets or quick action guides. A synthetic, practical, and effective way to help students progress in their learning.







tech 52 | Certificate

This **Professional Master's Degree in Health Processes Teacher Training in High School Education** contains the most complete and up-to-date program on the market.


After the student has passed the assessments, they will receive their corresponding **Professional Master's Degree** issued by **TECH Technological University** via tracked delivery*.

The certificate issued by **TECH Technological University** will express the qualification obtained in the Professional Master's Degree, and meets the requirements commonly demanded by labor exchanges, competitive examinations, and professional career evaluation committees.

Title: Professional Master's Degree in Health Processes Teacher Training in High School Education

Official No of Hours: 1,500 h.





^{*}Apostille Convention. In the event that the student wishes to have their paper certificate issued with an apostille, TECH EDUCATION will make the necessary arrangements to obtain it, at an additional cost.

health confidence people education information tutors guarantee accreditation teaching institutions technology learning



Professional Master's Degree

Health Processes Teacher Training in High School Education

- » Modality: online
- » Duration: 12 months
- » Certificate: TECH Technological University
- » Dedication: 16h/week
- » Schedule: at your own pace
- » Exams: online

