



Postgraduate Certificate

Salivary Gland and TMJ Pathology

» Modality: online

» Duration: 6 weeks

» Certificate: TECH Technological University

» Dedication: 16h/week

» Schedule: at your own pace

» Exams: online

 $We b site: {\color{blue}www.techtitute.com/in/dentistry/postgraduate-certificate/salivary-gland-tmj-pathology}$

Index

> 06 Certificate

> > p. 28

01 Introduction

Knowledge of diseases related to the salivary glands and the temporomandibular joint will allow dentists to work with greater confidence to achieve more effective recovery for their patients. Therefore, superior education such as the one we present on this occasion is the perfect complement to your career to obtain an in-depth and up-to-date knowledge of these pathologies.



tech 06 | Introduction

Dentists who wish to broaden their knowledge in Salivary Gland and TMJ Pathology will find the most complete information on the market in this Postgraduate Certificate, in which an anatomical reinforcement of the salivary glands and the temporomandibular joint, as well as malformations, associated syndromes and possible pathologies are addressed

In this way, the information ranges from the functions of the saliva and the system of structures that make up the TMJ to an extensive classification of all known related pathologies, being able to study in depth the tumor pathology and those conditions that are not so frequent, but are necessary to know.

In turn, an examination protocol will be established and all possible diagnostic techniques, complementary tests, treatment, etiologies, as well as the prognosis and evolution of patients will be discussed, based on agreed statistical results.

The dentist will expand their capacity by knowing the theoretical keys to perform an action protocol, within a safe range, on the salivary glands, promoting their professional competences for a qualitative practice, acquiring the methodology to interpret relevant signs and symptoms about glandular and articular pathology, as well as a differential diagnosis.

This academic program is characterized by its dynamic methodology that intersperses clinical cases for the student to identify and associate the subject matter explained with its corresponding image, as well as questionnaires to evaluate their knowledge and put it to the test, bringing the dentist as close as possible to those situations that will be presented daily in the office to be able to focus and manage them in a coordinated, efficient and planned manner, all mediated by working professionals who will help during the learning process to achieve a complete specialization in all aspects.

This **Postgraduate Certificate in Salivary Gland and TMJ Pathology** contains the most complete and up to date scientific program on the market. The most important features include:

- Clinical cases presented by experts in oral medicine
- The graphic, schematic and practical contents of the course are designed to provide all the essential information required for professional practice
- Exercises where the self-assessment process can be carried out to improve learning
- Algorithm-based interactive learning system for decision making for the orally impaired patient
- Theoretical lessons, questions to the expert, debate forums on controversial topics, and individual reflection assignments
- Content that is accessible from any fixed or portable device with an Internet connection



Only with proper specialization will you know the best way to advise your patients in cases of oral medicine."

Introduction | 07 tech



This Postgraduate Certificate is the best investment you can make in the selection of a refresher program for two reasons: in addition to updating your knowledge in Salivary Gland and TMJ Pathology, you will obtain a qualification from TECH Technological University"

Its teaching staff includes professionals from the field of oral medicine, who contribute their work experience to this education, as well as renowned specialists from prestigious reference societies and universities.

The multimedia content, developed with the latest educational technology, will provide the professional with situated and contextual learning, i.e., a simulated environment that will provide immersive training programmed to train in real situations.

This program is designed around Problem-Based Learning, whereby the professional must try to solve the different professional practice situations that arise throughout the program. To do so, the professional will be assisted by an innovative interactive video system created by renowned and experienced experts in Salivary Gland and TMJ Pathology.

The Postgraduate Certificate allows you to exercise in simulated environments that provide an immersive learning program in order to train in real situations.

This 100% online Postgraduate Certificate will allow you to combine your studies with your professional work while increasing your knowledge in this field.








tech 10 | Objectives



General Objectives

- Get an extensive theoretical update in a comprehensive framework covering injuries, diagnosis, prevention, treatment and rehabilitation
- Encourage problem solving and critical thinking through practical cases applicable to working lif, strengthening the professional's confidence when expressing themselves and their autonomy as a healthcare professional
- Support empathy and multidisciplinary treatment, emphasizing that as a professional one must have a global vision of the patient's state of health in order to avoid possible repercussions secondary to misinformation
- Promote evidence-based knowledge and to learn to see beyond dental pathology by expanding its diagnostic protocol for the early detection of serious pathologies such as oral cancer
- Integrate a technical and theoretical practice in the daily treatment knowing how to approach complex cases related to systemic diseases or adjacent pathologies of the patient through sessions and clinical cases mediated by quality audiovisual means
- Obtain advanced medical knowledge that will enable you excel in the healthcare field by correctly interpreting data and tests through the understanding and application of knowledge that encompasses the patient's health holistically
- Improve public speaking and communication skills so that the receiver of the message, regardless of whether or not they know the subject matter, is able to fully understand the professional's explanation, as well as prioritize ethics and a sense of morality when dealing with a case







Specific Objectives

- Gain an understanding of salivary functions, as well as the temporomandibular joint, its possible organic involvement and the syndromes associated to it
- Perform anatomical reinforcements on salivary glands and the TMJ, emphasizing the importance of adequate exploration methods
- Distinguish the different glandular and TMJ malformations, as well as infectious, tumoral and obstructive pathologies, with their relevant tests
- Obtain a concrete classification of the various specific radiological tests for these areas, as well as their indications, contraindications and adverse effects
- Know what further complementary tests can be used in order to make a firm and comprehensive diagnosis



up to speed on the latest developments in oral medicine"







tech 14 | Course Management

Management



Dr Sánchez Sánchez, Almudena

- Founding Partner, Medical Director, SMILE FACTORY Clinic, Advanced Dentistry, Since 2014
- Daily clinical practice of Oral Surgery, Implantology, Oral Medicine, Periodontics and Implantoprosthetics since 2006
- Degree in Dentistry from the European University of Madrid UEM, 2001-2006
- Professional Master's Degree in Oral Surgery and Implantology, (Hospital Universitario de Madrid) 2010-2013
- Master's Degree in Oral Medicine, UCM, 2006-2007
- Member of the Spanish Society of Oral Medicine (SEMO), 2007-Present
- Member of the Spanish Society of Oral Laser (SELO), 2019

Professors

Dr. Jiménez Núñez, Francisco

- General Dentistry, Implantology and Periodontics at Dental BarMar Clinic
- General Dentistry, Pediatric Dentistry and Periodontics at Virgen del Pilar Clinic
- Master's Degree in Oral Surgery and Implantology from the University Hospital of Madrid
- Master's Degree in Dental Sciences from the Complutense University of Madrid
- Degree in Dentistry from the Complutense University of Madrid







tech 18 | Structure and Content

Module 1. Salivary Gland and TMJ Pathology

- 1.1. Saliva and Salivary Gland Anatomy
 - 1.1.1. Composition
 - 1.1.2. Functions
 - 1.1.3. Saliva Flow Variations
 - 1.1.4. Applications and Diagnostic Use
 - 1.1.5. Salivary Gland Anatomy Recap
 - 1.1.5.1. Parotid Gland
 - 1.1.5.2. Sublingual Gland
 - 1.1.5.3. Submaxillary Gland
 - 1.1.5.4. Minor or Accessory Salivary Glands
- 1.2. Salivary Gland Malformations and Pathologies
 - 1.2.1. Exploration
 - 1.2.2. Fistulas.
 - 1.2.3. Stafne Cavity
 - 1.2.4. Pathologies and Causes
 - 1.2.5. Diagnostic tests
 - 1.2.5.1. Radiological Diagnosis
 - 1.2.5.2. Sialography Uses
 - 1.2.5.3. Gammagraphy Uses
 - 1.2.6. Complementary Tests
 - 1.2.7. Serologic Test
- 1.3. Sialoadenitis
 - 1.3.1. Features
 - 1.3.2. Pathologies
 - 1.3.2.1. Bacterial Suppurative
 - 1.3.2.2. Viral
 - 1.3.2.2.1. Epidemic Mumps
 - 1.3.2.2.2. Cytomegalic Mumps
 - 1.3.3 Chronic
 - 1.3.3.1. Bacterial
 - 1.3.3.1.1. Tuberculous

- 1.3.3.1.2. Actinomycosis
- 1.3.3.1.3. Syphilitic
- 1.3.3.2. Allergic/Toxic
- 1.3.3.3. Post Radiotherapy
- 1.3.3.4. Sclerosant
- 1.3.3.5. Recurrent (Juvenile)
- 1.4. Sialolithiasis
 - 1.4.1. Features
 - 1.4.2. Types
 - 1.4.2.1. Pathologies
 - 1.4.2.2. Chronicle
 - 1.4.3. Mucocele
 - 144 Garel's Hernia
 - 1.4.5. Salivary Colic
 - 1.4.6. Sialodochitis
 - 1.4.7. Cannula
 - 1.4.8. Treatment
- 1.5. Sialoadenosis
 - 1.5.1. Features
 - 1.5.2. Sarcoidosis
 - 1.5.3. Cystic fibrosis
 - 1.5.4. Sjögren's Syndrome
- 1.6. Tumor Pathology and Other Involvements
 - 1.6.1. Features
 - 1.6.2. Retention Cysts
 - 1.6.3. Tumours
 - 1.6.4. Frey Syndrome
 - 1.6.5. Necrotizing Sialometaplasia
- 1.7. TMJ Anatomy
 - 1.7.1. Bone Anatomy
 - 1.7.2. Muscular Anatomy
 - 1.7.3. Ligaments



Structure and Content | 19 tech

1	7 /	Ri	ittro	SSES
	/ 4		11111	277

1.7.5. Disks

TMJ Etiopathogenesis

- 1.8.1. Endocrine/Rheumatic Factors
- 1.8.2. Trauma
- 1.8.3. Psychosocial Factors

Pathologies. Classification

- 1.9.1. Congenital and Developmental Disorders
- 1.9.2. Condylar Pathology
- 1.9.3. Masticatory Muscle Disorders
- 1.9.4. Bone Pathology

1.9.4.1. Ankylosis

1.9.4.2. Arthritis

1.9.5. Tumorous Pathology

1.10. Exploration and Treatment

- 1.10.1. Clinical Examination
- 1.10.2. Diagnostic tests

1.10.2.1. Ultrasound

1.10.2.2. Arthroscopy

1.10.2.3. Resonance

1.10.2.4. CAT

1.10.2.5. Open Mouth/Closed Mouth X-Ray

1.10.2.6. Osteoprotegerin (OPG)

1.10.3. Treatment

1.10.3.1. Unloading Splint

1.10.3.2. Occlusal Adjustment

1.10.3.2.1. Selective Grinding

1.10.3.2.2. Orthodontics

1.10.3.3. Pharmacological

1.10.3.4. Botulinum Toxin

1.10.3.5. Physiotherapy

1.10.3.6. Surgical



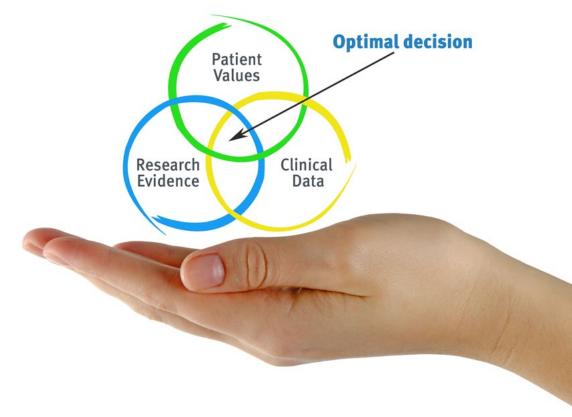


tech 22 | Methodology

At TECH we use the Case Method

In a given situation, what should a professional do? Throughout the program, students will face multiple simulated clinical cases, based on real patients, in which they will have to do research, establish hypotheses, and ultimately resolve the situation. There is an abundance of scientific evidence on the effectiveness of the method. Specialists learn better, faster, and more sustainably over time.

With TECH you will experience a way of learning that is shaking the foundations of traditional universities around the world.



According to Dr. Gérvas, the clinical case is the annotated presentation of a patient, or group of patients, which becomes a "case", an example or model that illustrates some peculiar clinical component, either because of its teaching power or because of its uniqueness or rarity. It is essential that the case is based on current professional life, trying to recreate the real conditions in the dentist's professional practice.



Did you know that this method was developed in 1912, at Harvard, for law students? The case method consisted of presenting students with real-life, complex situations for them to make decisions and justify their decisions on how to solve them. In 1924, Harvard adopted it as a standard teaching method"

The effectiveness of the method is justified by four fundamental achievements:

- Dentists who follow this method not only grasp concepts, but also develop their mental capacity by means of exercises to evaluate real situations and apply their knowledge.
- 2. Learning is solidly translated into practical skills that allow the student to better integrate into the real world.
- 3. Ideas and concepts are understood more efficiently, given that the example situations are based on real-life.
- **4.** Students like to feel that the effort they put into their studies is worthwhile. This then translates into a greater interest in learning and more time dedicated to working on the course.



tech 24 | Methodology

Relearning Methodology

At TECH we enhance the case method with the best 100% online teaching methodology available: Relearning.

This university is the first in the world to combine the study of clinical cases with a 100% online learning system based on repetition, combining a minimum of 8 different elements in each lesson, a real revolution with respect to the mere study and analysis of cases.

The student will learn through real cases and by solving complex situations in simulated learning environments.

These simulations are developed using state-of-the-art software to facilitate immersive learning.



Methodology | 25 tech

At the forefront of world teaching, the Relearning method has managed to improve the overall satisfaction levels of professionals who complete their studies, with respect to the quality indicators of the best online university (Columbia University).

With this methodology we have trained more than 115,000 dentists with unprecedented success, in all specialties regardless of the workload. Our pedagogical methodology is developed in a highly competitive environment, with a university student body with a strong socioeconomic profile and an average age of 43.5 years old.

Relearning will allow you to learn with less effort and better performance, involving you more in your training, developing a critical mindset, defending arguments, and contrasting opinions: a direct equation for success.

In our program, learning is not a linear process, but rather a spiral (learn, unlearn, forget, and re-learn). Therefore, we combine each of these elements concentrically.

The overall score obtained by TECH's learning system is 8.01, according to the highest international standards.

tech 26 | Methodology

This program offers the best educational material, prepared with professionals in mind:



Study Material

All teaching material is produced by the specialists who teach the course, specifically for the course, so that the teaching content is highly specific and precise.

These contents are then applied to the audiovisual format, to create the TECH online working method. All this, with the latest techniques that offer high quality pieces in each and every one of the materials that are made available to the student.



Educational Techniques and Procedures on Video

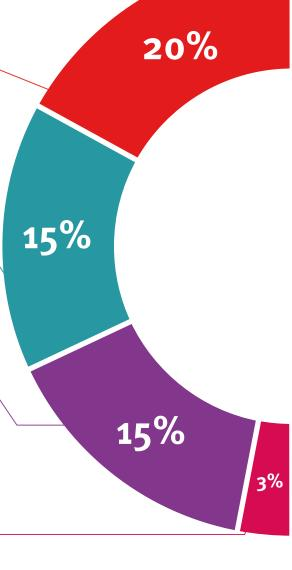
TECH introduces students to the latest techniques, the latest educational advances, and to the forefront of medical techniques. All of this in direct contact with students and explained in detail so as to aid their assimilation and understanding. And best of all, you can watch the videos as many times as you like.



Interactive Summaries

The TECH team presents the contents attractively and dynamically in multimedia lessons that include audio, videos, images, diagrams, and concept maps in order to reinforce knowledge.

This exclusive educational system for presenting multimedia content was awarded by Microsoft as a "European Success Story".





Additional Reading

Recent articles, consensus documents and international guidelines, among others. In TECH's virtual library, students will have access to everything they need to complete their course.



Effective learning ought to be contextual. Therefore, TECH presents real cases in which the expert will guide students, focusing on and solving the different situations: a clear and direct way to achieve the highest degree of understanding.

Testing & Retesting



We periodically evaluate and re-evaluate students' knowledge throughout the program, through assessment and self-assessment activities and exercises, so that they can see how they are achieving their goals.

Classes



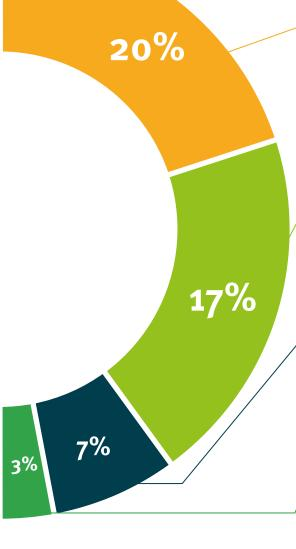
There is scientific evidence suggesting that observing third-party experts can be useful.

Learning from an Expert strengthens knowledge and memory, and generates confidence in future difficult decisions.

Quick Action Guides



TECH offers the most relevant contents of the course in the form of worksheets or quick action guides. A synthetic, practical, and effective way to help students progress in their learning.







tech 30 | Certificate

This **Postgraduate Certificate in Salivary Gland and TMJ Pathology** contains the most complete and up-to-date scientific program on the market.

After the student has passed the assessments, they will receive their corresponding **Postgraduate Certificate** issued by **TECH Technological University** via tracked delivery.

The certificate issued by **TECH Technological University** will reflect the qualification obtained in the **Postgraduate Certificate**, and meets the requirements commonly demanded by labor exchanges, competitive examinations and professional career evaluation committees.

Title: **Postgraduate Certificate in Salivary Gland and TMJ Pathology**Official N° of Hours: **150 hours**.



For having passed and accredited the following program

POSTGRADUATE CERTIFICATE

in

Salivary Gland and TMJ Pathology

This is a qualification awarded by this University, equivalent to 150 hours, with a start date of dd/mm/yyyy and an end date of dd/mm/yyyy.

TECH is a Private Institution of Higher Education recognized by the Ministry of Public Education as of June 28, 2018.

June 17, 2020

Tere Guevara Navarro

his qualification must always be accompanied by the university degree issued by the competent authority to practice professionally in each country

que TECH Code: AFWORD23S techtitute.com/certif

^{*}Apostille Convention. In the event that the student wishes to have their paper certificate issued with an apostille, TECH EDUCATION will make the necessary arrangements to obtain it, at an additional cost.

future
health confidence people
education information tutors
guarantee acareditation teaching
institutions technology learning
community commitment



Postgraduate Certificate

Salivary Gland and TMJ Pathology

- » Modality: online
- » Duration: 6 weeks
- » Certificate: TECH Technological University
- » Dedication: 16h/week
- » Schedule: at your own pace
- » Exams: online

