



Postgraduate Certificate

Patients with Functional Diversity in the Dental Clinic

» Modality: online

» Duration: 6 weeks

» Certificate: TECH Technological University

» Dedication: 16h/week

» Schedule: at your own pace

» Exams: online

Website: www.techtitute.com/in/dentistry/postgraduate-certificate/patients-functional-diversity-dental-clinic

Index

> 06 Certificate

> > p. 28





tech 06 | Introduction

Dental care for patients with functional diversity is critical to ensure that these individuals have access to the dental care they need and to prevent serious complications. Dentists must be aware of the specific needs of these patients and work to tailor their dental care to be effective, safe and comfortable.

For that reason, TECH has designed a Postgraduate Certificate in Patients with Functional Diversity in the Dental Clinic with which it seeks to provide students with the necessary skills and competencies to be able to perform their work as specialists, with the highest possible efficiency and quality. Thus, throughout this program, aspects such as Cerebral Palsy, Autism Spectrum Disorder, General Anesthesia and Behavior Management will be addressed.

All this, through a convenient 100% online mode that allows students to organize their schedules and studies, combining them with their other work and interests of the day to day. In addition, this degree has the most complete theoretical and practical materials on the market, which facilitates the student's study process and allows them to achieve their goals quickly and efficiently.

This Postgraduate Certificate in Patients with Functional Diversity in the Dental Clinic contains the most complete and up-to-date scientific program on the market. The most important features include:

- The development of case studies presented by experts on Patients with Functional Diversity in the Dental Clinic
- The graphic, schematic and practical contents of the program provide Sports and practical information on those disciplines that are essential for professional practice
- Practical exercises where self-assessment can be used to improve learning
- Its special emphasis on innovative methodologies
- Theoretical lessons, questions to the expert, debate forums on controversial topics, and individual reflection assignments
- Content that is accessible from any fixed or portable device with an Internet connection



Become an expert in Oral Manifestations and Barriers to Dental Treatment, in only 6 weeks and with total freedom of organization"



Achieve professional success in one of the most promising areas of Dentistry, thanks to TECH and the most innovative didactic materials"

The program's teaching staff includes professionals from sector who contribute their work experience to this educational program, as well as renowned specialists from leading societies and prestigious universities.

Its multimedia content, developed with the latest educational technology, will provide the professional with situated and contextual learning, i.e., a simulated environment that will provide an immersive education programmed to learn in real situations.

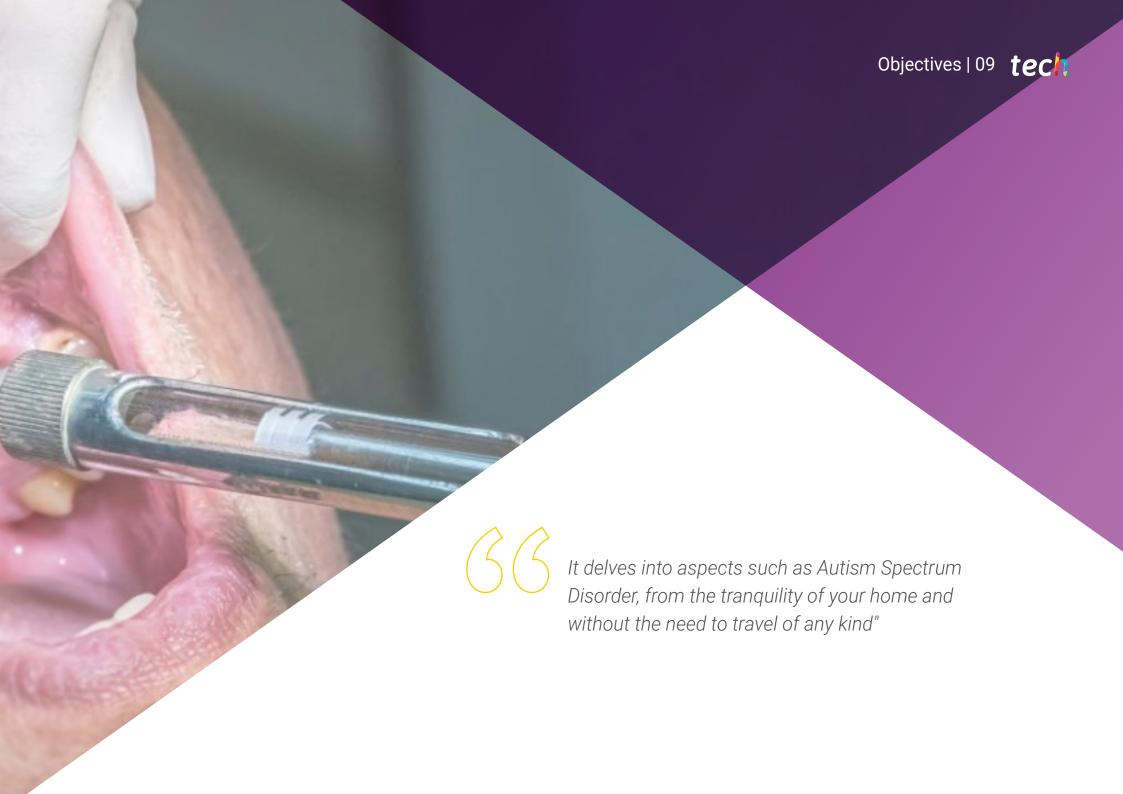
The design of this program focuses on Problem-Based Learning, by means of which the professional must try to solve the different professional practice situations that are presented throughout the academic course. For this purpose, the student will be assisted by an innovative interactive video system created by renowned experts.

Access all the content on Prevention and Dental Treatment, from any device with internet connection, whether Tablet, mobile or computer.

Delve into the essential aspects of Rare Diseases, from the comfort of your home and 24 hours a day.





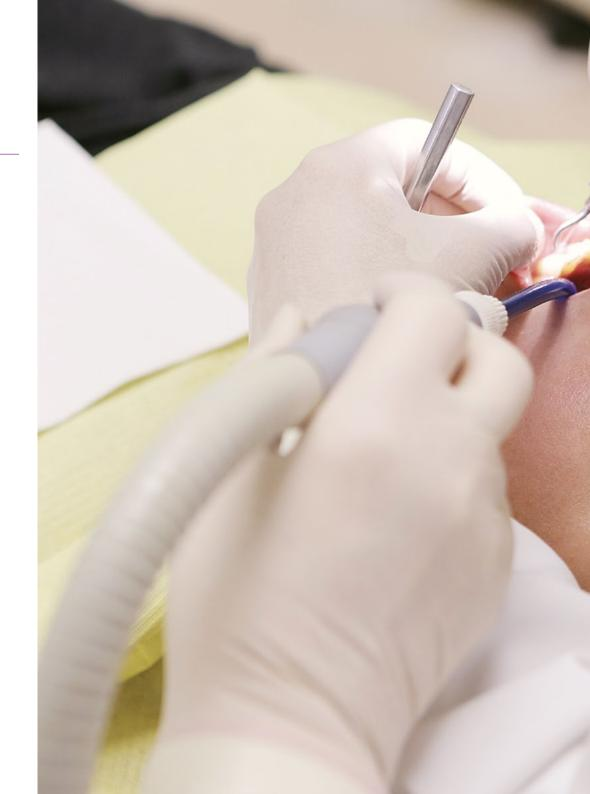


tech 10 | Objectives



General Objectives

- Update knowledge on the identification of pathologies that may affect the normal development of dental treatment
- Analyze pathologies that may hinder dental treatment
- Define the pharmacological guidelines for patients
- Define and analyze the basic and advanced aspects that define the actions to be taken in case of the main urgent and emergent conditions in a dental office
- Address the most common medical complications in patients
- Provide updated recommendations based on scientific evidence for an adequate dental approach to patients
- Identify the main Oral characteristics of Patients
- Update knowledge on the medical conditions and medication necessary
- Deepen in the main complications derived from the different medical pathologies
- Delve into the possible interactions derived from the medical pathology in the dental setting







Specific Objectives

- Update knowledge on the main characteristics of patients with functional diversity
- Identify the most frequent systemic pathology in patients with functional diversity
- Recognize the most frequent oral and dental pathology in patients with functional diversity
- Propose the treatment modalities in patients with functional diversity
- Establish the main factors for decision making in patients with functional diversity
- Develop competencies for the diagnosis, management and treatment of the different patients with functional diversity
- Present the adaptation of the different dental specialties in these patients



Overcome your most demanding goals thanks to a unique program with the most complete and dynamic theoretical and practical materials available in the current academic market"







Management



Dr. Gil Montoya, Jose Antonio

- General Dentist in private practice
- Coordinator of the Doctoral Program in Clinical Medicine and Public Health of the University of Granada
- Director of the Stomatology Department of the University of Granada
- Head Teacher of Dentistry in Special Patients at the University of Granada
- Gerodontology Professor at the University of Granada
- Invited professor of online Masters in Special Patients and Gerodontology
- Degree in Dentistry from the University of Granada
- PhD in Dentistry from the University of Granada
- Master's Degree in Social Gerontology from the University of Granada
- Master in Health Research Methodology by the Andalusian School of Public Health

Professors

Dr. Fuertes Gonzalez, Maria Cristina

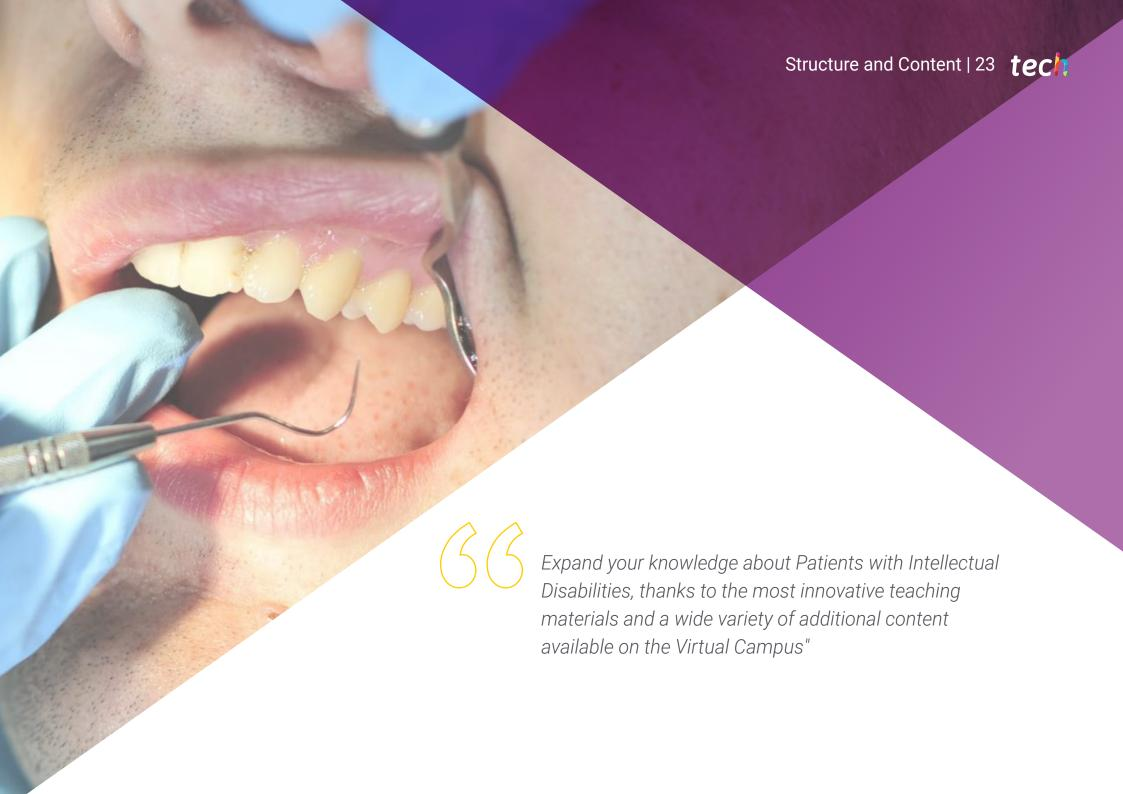
- Expert Odontologist in Pediatric Dentistry
- Specialist in Pediatric Dentistry, Dentomaxillofacial Orthopedics, Myofunctional and Respiratory Therapy, RNO and Patients with Functional Diversity
- Professor of the Master's Degree in Hospital Dentistry and Special Patients at the University of Valencia
- PhD in Physiopathology of the Stomatognathic System from the University of Valencia
- Degree in Dentistry from the University of Valencia
- Professor of the Master's Degree in Hospital Dentistry and Special Patients at the University of Valencia

Dr. Silvestre Rangil, Javier

- Private practice from general dentistry
- Specialist in Periodontics, Oral Surgery, Oral Medicine, and Special Needs Patients
- Associate professor attached to the Stomatology Department from the Faculty of Medicine and Dentistry, University of Valencia
- Degree in Dentistry from the University of Barcelona
- PhD in Dentistry from the University of Valencia
- Master in Oral Medicine and Surgery by the University of Valencia
- Master in Special Patients and Hospital Dentistry by the University of Valencia






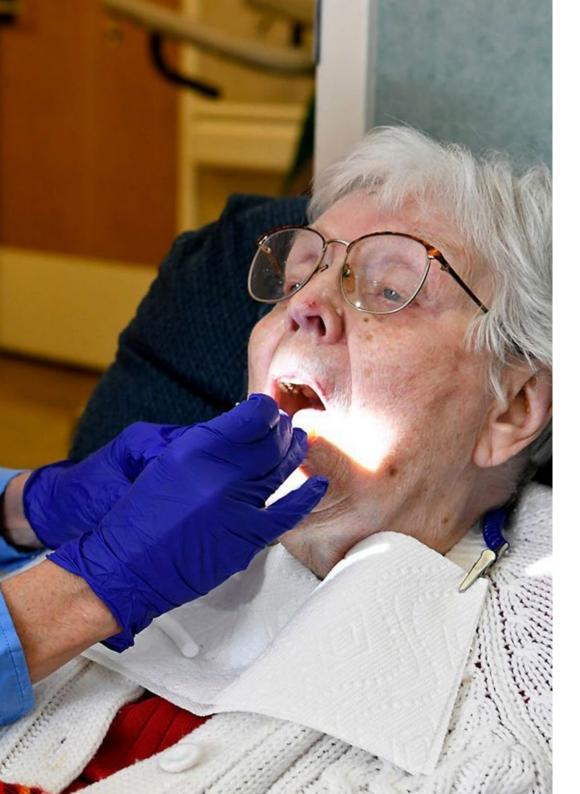


tech 24 | Structure and Content

Module 1. The patient with functional diversity in the dental clinic

- 1.1. The patient with functional diversity
 - 1.1.1. The patient with functional diversity. Definitions
 - 1.1.2. Oral manifestations
 - 1.1.3. Barriers to dental treatment
- 1.2. Behavior management
 - 1.2.1. Behavior Management Techniques
 - 1.2.2. Protective stabilization
 - 1.2.3. Necessary Material
- 1.3. Sedation and General Anaesthesia
 - 1.3.1. Indications
 - 1.3.2. Mild sedation
 - 1.3.3. Deep sedation and general anesthesia
- 1.4. Prevention
 - 1.4.1. Risk assessment of our patients
 - 1.4.2. Home preventive actions
 - 1.4.3. Preventive actions in the Dental Clinic
- 1.5. Tratamiento odontológico
 - 1.5.1. Decision Making
 - 1.5.2. Limitations
 - 1.5.3. Specialty treatments
- 1.6. Patients. with Intellectual Disabilities
 - 1.6.1. Patients, with Intellectual Disabilities, Definition
 - 1.6.2. Oral manifestations
 - 1.6.3. Dental Management
- 1.7. Down Syndrome
 - 1.7.1. Downs syndrome Definition
 - 1.7.2. Oral manifestations
 - 1.7.3. Dental Management





Structure and Content | 25 tech

- 1.8. Autism Spectrum Disorders
 - 1.8.1. Autism Spectrum Disorder. Definition
 - 1.8.2. Oral manifestations
 - 1.8.3. Dental Management
- 1.9. Cerebral Palsy
 - 1.9.1. Cerebral Palsy. Definition
 - 1.9.2. Oral manifestations
 - 1.9.3. Dental Management
- 1.10. Rare Diseases
 - 1.10.1. Rare Diseases Definition
 - 1.10.2. Most Common Rare Diseases
 - 1.10.3. Dental Management



Thanks to the most efficient teaching methodology, TECH Relearning, you will be able to acquire new knowledge in a precise and natural way, without spending too much time studying"



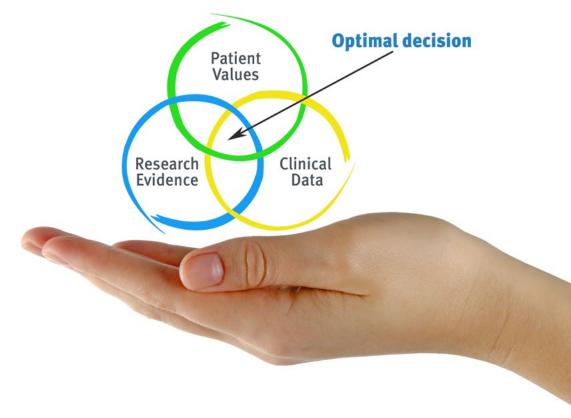


tech 22 | Methodology

At TECH we use the Case Method

In a given situation, what should a professional do? Throughout the program, students will face multiple simulated clinical cases, based on real patients, in which they will have to do research, establish hypotheses, and ultimately resolve the situation. There is an abundance of scientific evidence on the effectiveness of the method. Specialists learn better, faster, and more sustainably over time.

With TECH you will experience a way of learning that is shaking the foundations of traditional universities around the world.



According to Dr. Gérvas, the clinical case is the annotated presentation of a patient, or group of patients, which becomes a "case", an example or model that illustrates some peculiar clinical component, either because of its teaching power or because of its uniqueness or rarity. It is essential that the case is based on current professional life, trying to recreate the real conditions in the dentist's professional practice.



Did you know that this method was developed in 1912, at Harvard, for law students? The case method consisted of presenting students with real-life, complex situations for them to make decisions and justify their decisions on how to solve them. In 1924, Harvard adopted it as a standard teaching method"

The effectiveness of the method is justified by four fundamental achievements:

- Dentists who follow this method not only grasp concepts, but also develop their mental capacity by means of exercises to evaluate real situations and apply their knowledge.
- 2. Learning is solidly translated into practical skills that allow the student to better integrate into the real world.
- 3. Ideas and concepts are understood more efficiently, given that the example situations are based on real-life.
- **4.** Students like to feel that the effort they put into their studies is worthwhile. This then translates into a greater interest in learning and more time dedicated to working on the course.



tech 24 | Methodology

Relearning Methodology

At TECH we enhance the case method with the best 100% online teaching methodology available: Relearning.

This university is the first in the world to combine the study of clinical cases with a 100% online learning system based on repetition, combining a minimum of 8 different elements in each lesson, a real revolution with respect to the mere study and analysis of cases.

The student will learn through real cases and by solving complex situations in simulated learning environments.

These simulations are developed using state-of-the-art software to facilitate immersive learning.



Methodology | 25 tech

At the forefront of world teaching, the Relearning method has managed to improve the overall satisfaction levels of professionals who complete their studies, with respect to the quality indicators of the best online university (Columbia University).

With this methodology we have trained more than 115,000 dentists with unprecedented success, in all specialties regardless of the workload. Our pedagogical methodology is developed in a highly competitive environment, with a university student body with a strong socioeconomic profile and an average age of 43.5 years old.

Relearning will allow you to learn with less effort and better performance, involving you more in your training, developing a critical mindset, defending arguments, and contrasting opinions: a direct equation for success.

In our program, learning is not a linear process, but rather a spiral (learn, unlearn, forget, and re-learn). Therefore, we combine each of these elements concentrically.

The overall score obtained by TECH's learning system is 8.01, according to the highest international standards.

This program offers the best educational material, prepared with professionals in mind:



Study Material

All teaching material is produced by the specialists who teach the course, specifically for the course, so that the teaching content is highly specific and precise.

These contents are then applied to the audiovisual format, to create the TECH online working method. All this, with the latest techniques that offer high quality pieces in each and every one of the materials that are made available to the student.



Educational Techniques and Procedures on Video

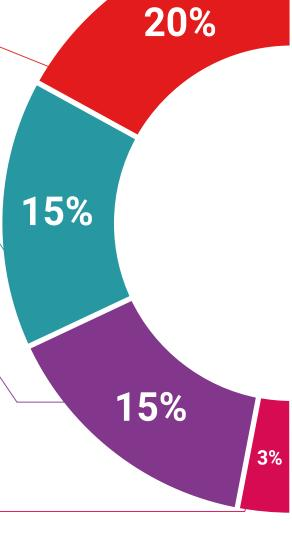
TECH introduces students to the latest techniques, the latest educational advances, and to the forefront of medical techniques. All of this in direct contact with students and explained in detail so as to aid their assimilation and understanding. And best of all, you can watch the videos as many times as you like.



Interactive Summaries

The TECH team presents the contents attractively and dynamically in multimedia lessons that include audio, videos, images, diagrams, and concept maps in order to reinforce knowledge.

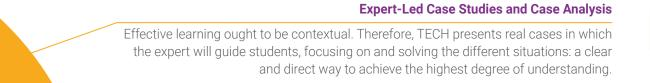
This exclusive educational system for presenting multimedia content was awarded by Microsoft as a "European Success Story".





Additional Reading

Recent articles, consensus documents and international guidelines, among others. In TECH's virtual library, students will have access to everything they need to complete their course.



$\langle \rangle$

Testing & Retesting

We periodically evaluate and re-evaluate students' knowledge throughout the program, through assessment and self-assessment activities and exercises, so that they can see how they are achieving their goals.



Classes

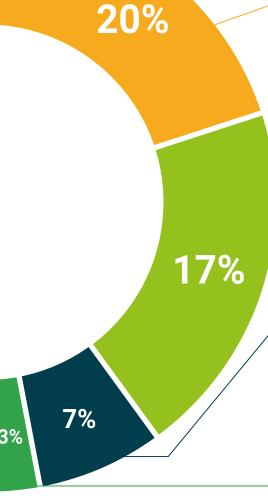
There is scientific evidence suggesting that observing third-party experts can be useful.

Learning from an Expert strengthens knowledge and memory, and generates confidence in future difficult decisions.



Quick Action Guides

TECH offers the most relevant contents of the course in the form of worksheets or quick action guides. A synthetic, practical, and effective way to help students progress in their learning.







tech 36 | Certificate

This **Postgraduate Certificate in Patients with Functional Diversity in the Dental Clinic** contains the most complete and up-to-date scientific program on the market.

After the student has passed the assessments, they will receive their corresponding **Postgraduate Certificate** issued by **TECH Technological University** via tracked delivery*.

The certificate issued by **TECH Technological University** will reflect the qualification obtained in the Postgraduate Certificate, and meets the requirements commonly demanded by labor exchanges, competitive examinations, and professional career evaluation committees.

Title: Postgraduate Certificate Patients with Functional Diversity in the Dental Clinic Official N° of Hours: **150 h.**



^{*}Apostille Convention. In the event that the student wishes to have their paper certificate issued with an apostille, TECH EDUCATION will make the necessary arrangements to obtain it, at an additional cost.

health information to some guarantee at the change technology



Postgraduate Certificate

Patients with Functional Diversity in the Dental Clinic

- » Modality: online
- » Duration: 6 weeks
- » Certificate: TECH Technological University
- » Dedication: 16h/week
- » Schedule: at your own pace
- » Exams: online

