



# Postgraduate Certificate

Oral Surgery

» Modality:Online

» Duration: 6 weeks

» Certificate: TECH Global University

» Accreditation: 6 ECTS

» Schedule: at your own pace

» Exams: online

Website: www.techtitute.com/us/dentistry/postgraduate-certificate/oral-surgery

# Index

 $\begin{array}{c|c} \textbf{O1} & \textbf{O2} \\ \hline & \textbf{Introduction} & \textbf{Objectives} \\ \hline & \textbf{O3} & \textbf{O4} & \textbf{O5} \\ \hline & \textbf{Course Management} & \textbf{Structure and Content} & \textbf{Study Methodology} \\ \hline & \textbf{p. 12} & \textbf{p. 20} & \textbf{O7} \\ \hline \end{array}$ 

06 Certificate

p. 34





# tech 06 | Introduction

In recent years, there have been important advances in the improvement of the instruments used by dentists, as well as in the anesthesia used for treatments, which allow a large number of interventions to be carried out safely and effectively.

These advances are accompanied by the improvement of diagnostic tests in implantology and oral surgery, as well as in patient management of numerous pathologies. In this scenario, TECH provides the dental professional with this 150-hour advanced refresher course in Oral Surgery.

A program with a syllabus prepared by an excellent team of specialists with extensive clinical experience in the field. In addition, the students of this program will have access to luxury Master Classes given by an international expert, renowned for his relevant scientific studies and his practice as a dentist.

In this way, the specialist will learn about the latest developments and under the maximum scientific rigor of the medical evaluation of the surgical patient, anesthetic techniques, as well as the most effective treatments in canine included, moral included or pre-prosthetic surgery. All of this, in addition to multimedia content (video summaries, In Focus videos), essential readings, and case studies, which make up the library of educational resources.

TECH offers, in this way, a unique opportunity to update your knowledge through a 100% online and flexible Postgraduate Certificate. All you need is an electronic device with an Internet connection to be able , to view, the content hosted on the virtual platform , at any time of the day. For this reason, with no attendance or classes with fixed schedules, the dentists will be able to take this program without neglecting their daily responsibilities.

This **Postgraduate Certificate in Oral Surgery** contains the most complete and up-todate scientific program on the market. The most important features include:

- Practical cases presented by experts in Dentistry
- The graphic, schematic, and practical contents with which they are created, provide scientific and practical information on the disciplines that are essential for professional practice
- Practical exercises where the self-assessment process can be carried out to improve learning
- Its special emphasis on innovative methodologies
- Theoretical lessons, questions to the expert, debate forums on controversial topics, and individual reflection assignments
- Content that is accessible from any fixed or portable device with an Internet connection



This is an educational option that will bring you closer to the most recent materials and techniques used in and techniques used in Periapical Surgery"



The Master Classes in this program will give you the extra current knowledge you are looking for in Oral Surgery"

The program's teaching staff includes professionals from the sector who contribute their work experience to this educational program, as well as renowned specialists from leading societies and prestigious universities.

The multimedia content, developed with the latest educational technology, will provide the professional with situated and contextual learning, i.e., a simulated environment that will provide immersive education programmed to learn in real situations.

This program is designed around Problem-Based Learning, whereby the professional must try to solve the different professional practice situations that arise during the educational year. For this purpose, the students will be assisted by an innovative interactive video system created by renowned and experienced experts.

Thanks to the Relearning system, you will reduce your study hours and consolidate the new concepts covered in this university program.

With this program you will be able to learn about the progress in the therapeutic possibilities of dental retentions.







# tech 10 | Objectives

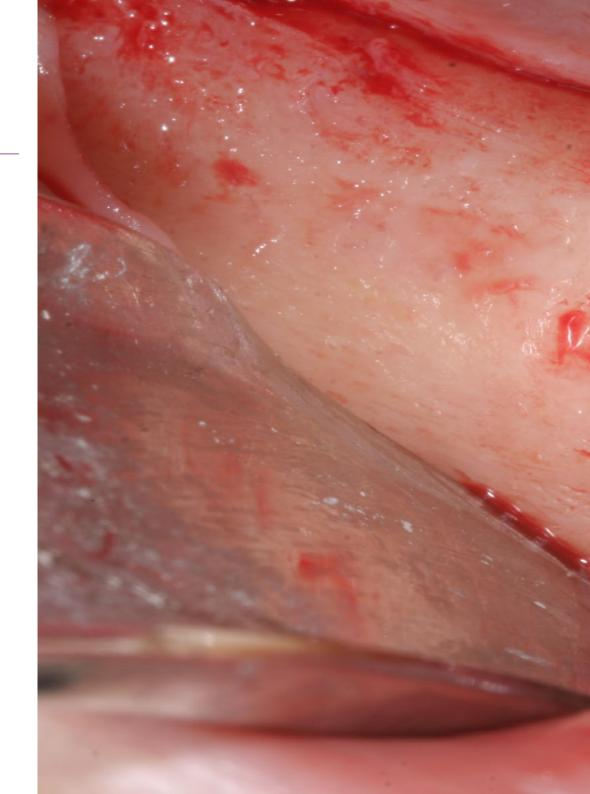


# **General Objectives**

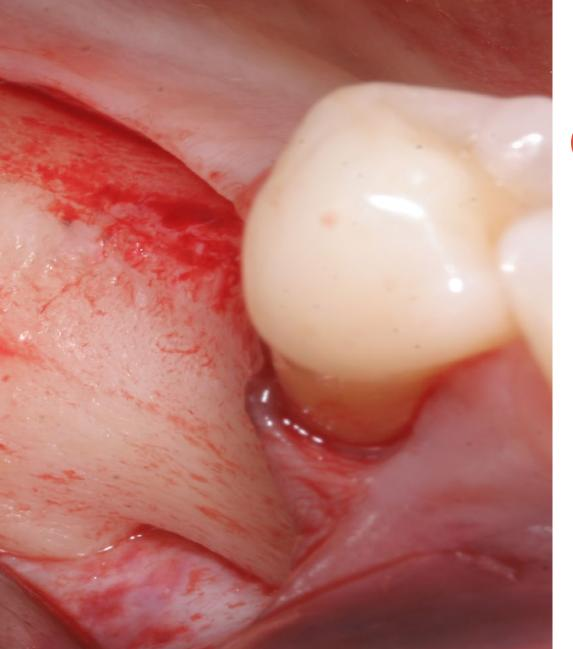
- Develop an effective diagnosis through an in-depth study of the patient's visit, anamnesis and expectations
- Apply the most advanced anesthetic techniques in Surgery and Implantology, as well as sedation and general anesthesia
- Understand the fundamental concepts and etiologies and describe the therapeutic possibilities to address oral surgical pathology



Thanks to this program you will broaden your skills in the dental management of diabetic, immunocompromised or anticoagulated patients"







# **O**

# **Specific Objectives**

- Explain the appropriate process for carrying out the pre-surgery medical history of a patient
- Identify the surgical procedure to be followed once the tests have been performed
- In-depth analysis of the most common diseases that occur in the oral cavity
- Assist the patient in case of a medical emergency
- Perform analytical processes for correct medical diagnoses that serve as a starting point for the surgical procedure
- Identify the main pathologies that commonly occur in patients
- Delve into the surgical processes and their mode of execution for a correct use of the surgical process
- Describe the possible pathologies that may occur after the oral surgery process
- Describe recommendations to be followed and use of drugs for pain relief
- Diagnose counterproductive causes of poorly carried out processes






## **International Guest Director**

As one of the foremost members of the dental field, Dr. Howard C. Tenenbaum has lectured internationally on topics as diverse as **Orofacial Pain**, **Bone Cell Biology**, and the treatment of **Refractory Periodontal Diseases**. Their awards are numerous, including distinguished fellowships from the International College of Dentists, the Academy of Dentistry International, the American College of Dentists, and the Pierre Fauchard Academy.

Moreover, he has received several awards both for his research work, distinguished by Johnson & Johnson, and for his work as a teacher at Mount Sinai Hospital. Precisely his dental research accumulates an H index of 52, with thousands of citations from his articles, highlighting his work in the study of the effects of resveratrol on Oxidative Stress during experimental periodontitis in rats subjected to cigarette smoke inhalation.

He combines his educational responsibilities as **Professor of Dentistry** at the University of Toronto with his work as a **Dental Specialist** at Mount Sinai Hospital in Canada. It was in this same center where he held various management positions, being Head of Research in the Dentistry Department and head of the same department at, the same time. Throughout his career he has served on various committees and associations, including the editorial boards of The Open Orthopaedics Journal and The Open Journal of Dentistry.



# Dr. C. Tenenbaum, Howard

- Chief of Research at the Mount Sinai Hospital Dental Service, Canada
- Professor of Dentistry, University of Toronto, Canada
- Professor of Periodontology, Tel Aviv University, Israel
- Professor of Periodontology, University of Manitoba, Canada
- Specialist at the Princess Margaret Hospital in Toronto, Canada
- Chief of Dentistry, Mount Sinai Hospital, Toronto, Canada
- Consultant to the U.S. Food and Drug Administration (FDA)
- Vice-Chairman of the Federal Advisory Committee on Dental Care of Canada
- PhD in Oral Biology from the University of Toronto, Canada
- Doctor of Dental Surgery, University of Toronto, Canada

- Diploma in Periodontics, University of Toronto, Canada
- Fellowship of the International College of Dentists
- Fellowship of the Academy of Dentistry International
- Fellowship of the American College of Dentists
- Fellowship of the Pierre Fauchard Academy
- Member of: Editorial Board of The Open Orthopaedics Journal, Editorial Board of The Open Journal of Dentistry, College of Reviewers for the CIHR Canada Research Chairs Program, Canadian Dental Association, Canadian and International Association for Dental Research, American Society for Bone and Mineral Research, American Academy of Periodontology, Ontario Society of Periodontists.

# Management



## Dr. García-Sala Bonmatí, Fernando

- Dentist Specialized in Rehabilitation, Periodontics and Advanced Oral Implantology at Ilzarbe García Sala Clinic
- Co-Director of the Master's Degree in Advanced Oral from Implantology at the European University of Valencia(UEV)
- Associate Professor in the Department of Stomatology at the University of Valencia
- Teacher of Oral Surgical Pathology at UEV
- Master's Degree in Advanced Oral Implantology from the European University of Madrid
- Education in Mucogingival Surgery, given by Dr. Zucchelli, at the University of Bologna, Italy
- Education in Bone Regeneration, given by Dr. Urban, in Budapest, Hungary.
- Certificate in Advances in Implant Dentistry and Oral Rehabilitation from New York University School of Dentistry
- Degree in Dentistry
- Member of: ITI (International Team Implantology), the Spanish Society of Stomatological and Esthetic Prosthetics (SEPES)

## **Professors**

### Dr. De Barutell Castillo, Alfonso

- Specialist in Aesthetic Prosthetics and Implant Prosthetics
- Associate Professor of the subject Dental Prosthesis I
- Professor of Masters Degree in Dental Prosthesis
- Master's Degree in Dental Prosthesis and Implant Prosthesis at the University of Valencia
- Member of the Spanish Society of Dental Prosthetics (SEPES)
- Clinical residencies in San Sebastian, Madrid, Lisbon and New York
- Degree in Dentistry

## Dr. Rodriguez-Bronchú, Javier

- Medical Director of RB Dental Clinic
- Specialist in Advanced Oral Surgery and Implantology
- Master's Degree in Advanced Oral Implantology from the European University of Madrid
- Master in Current Concepts in American Dentistry: Advances in Implant Dentistry and Oral Rehabilitation by New York College of Dentistry
- Degree in Dentistry from CEU Cardenal Herrera University

## Dr. Brotons Oliver, Alejandro

- Specialist in Surgery, Periodontics and Implants
- Director of the Department of Dentistry at the European University of Valencia (UEV)
- Director of the Master's Degree in Advanced Oral in Implantology at UEV
- PhD in Dentistry from the University of Valencia
- Master's Degree in Oral Surgery and Implantology from the University of Valencia
- Education in Bone Regeneration, given by Dr. Urban in Budapest, Hungary.
- Certificate in Advances in Implant Dentistry and Oral Rehabilitation from New York University School of Dentistry
- Degree in Dentistry
- Member of SECIB and SEPES

## Dr. Plaza Espi, Andrés

- Dentist Specialized in Oral Implantology
- Degree in Dentistry from CEU Cardenal Herrera University
- Masters Degree in Oral Medicine and Surgery from the University of Valencia(UV)
- Official Master's Degree in Dental Sciences from the University of Valencia (UV)
- Master's Degree in Dental Prosthesis by the UV
- Associate Professor of Prosthodontics II, School of Dentistry, UV
- Collaborating Professor of the Master's Degree in Dental Prosthetics of UV

## Dr. Cabo Nadal, Alberto

- Dentist Specialist in Implantology
- Degree in Dentistry from the University of Valencia (UV)
- Master's Degree in Prosthetic Rehabilitation and Implants by the UV
- Postgraduate Certificate in Dental Prosthesis
- Continuing Education in Surgery, Implant Prosthodontics and Oral Rehabilitation
- Professor of Clinical Dental Practice at the Europan University of Valencia, Spain
- Member of the Spanish Society of Stomatological and Esthetic Prosthesis (SEPES)

### Dr. Sierra Sanchez, Jose Luis


- Specialist Dentist in Implant Surgery, Periodontics and Oral Rehabilitation in Comprehensive Dentistry Centers
- Master's Degree in Advanced Oral Implantology from the European University of Madrid
- Certificate in Oral Surgery and Implantology from the Faculty of Dentistry at the University of Valencia
- Degree in Dentistry from the European University of Madrid
- Continuing Education Program in Implantology BTI Biotechnology Institute

# tech 18 | Course Management

## Dr. Manzanera Pastor, Ester

- Dentist specialized in Surgery, Implantology and Dental Aesthetics at the Manzanera Dental Clinic
- Director of the Master's Degree in Advanced Oral Implantology at the European University of Valencia.(UEV)
- SEPES Online Training Coordinator
- Teacher of Surgical Pathology at UEV
- Teacher of the Master's Degree in Prosthesis of the Faculty of Dentistry at the University of Valencia (UV)
- Master's Degree in Dental Sciences
- Master's Degree in Integrated Dentistry, Implantology and Biomaterials from the University of Murcia
- Master's Degree in Advanced Implantology from the University of Murcia
- Master's Degree in Dental in Sciences by the UV
- Degree in Dentistry from UV
- Member of the Board of Directors of the Spanish Society of Stomatological and Aesthetic Prosthetics (SEPES)
- Member of the Board of Directors for the Center for Odontostomatological Studies of Valencia





# Course Management | 19 tech

## Dr. Barberá Millán, Javier

- Specialist in Oral Surgery and Implantology at Implant Clinics
- Oral Surgeon and Implantologist at Dra. Clínica Dental Ana Gascón
- Master's Degree in Oral Implantology from the Catholic University of Valencia (UCV)
- Expert in Advanced Oral Implantology
- Degree in Dentistry from the UCV
- Teacher and Researcher in the Master's Degree in Oral Surgery and Implantology of the UCV



Take the opportunity to learn about the latest advances in this field in order to apply it to your daily practice"





# tech 22 | Structure and Content


# Module 1. Diagnosis

- 1.1. Clinical History: First Visit, Anamnesis and Patient's Expectations
- 1.2. Medical Assessment of the Surgical Patient
  - 1.2.1. Complementary Tests in Implantology and Oral Surgery
- 1.3. Patient With Diseases of Risk in Implant Dentistry and Surgery: Medical Considerations and Dental Management
  - 1.3.1. Diabetic Patients
  - 1.3.2. Immunosuppressed Patients
  - 1.3.3. Patients Taking Anticoagulants
  - 1.3.4. The Medically Compromised Patient: Bisphosphonates
- 1.4. Anaesthetic Techniques in Surgery and Implantology
  - 1.4.1. Drugs
  - 1.4.2. locoregional Anaesthesia Techniques in Surgery and Implantology
- 1.5. Sedation and General Anaesthesia

# Module 2. Oral Surgery Pathology

- 2.1. Tooth Retention
  - 2.1.1. Concept, Etiology and Possible Treatment
- 2.2. Third Molar Included
  - 2.2.1. Pathology and Clinical Manifestations
  - 2.2.2. Diagnosis and Treatment
- 2.3. Pathology and Treatment of Included Canines
  - 2.3.1. Diagnosis
  - 2.3.2. Surgical Management
  - 2.3.3. Surgical-Orthodontic Treatment
- 2.4. Pre-prosthetic Surgery Techniques on Soft and Hard Tissue
  - 2.4.1. Techniques on Soft Tissue
  - 2.4.2. Techniques on Hard Tissue
- 2.5. Periapical Surgery
  - 2.5.1. Materials
  - 2.5.2. Techniques







This Postgraduate Certificate will allow you to enhance your technical skills in pre-prosthetic surgery in white and hard tissues"



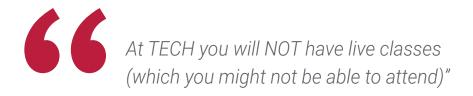



# The student: the priority of all TECH programs

In TECH's study methodology, the student is the main protagonist.

The teaching tools of each program have been selected taking into account the demands of time, availability and academic rigor that, today, not only students demand but also the most competitive positions in the market.

With TECH's asynchronous educational model, it is students who choose the time they dedicate to study, how they decide to establish their routines, and all this from the comfort of the electronic device of their choice. The student will not have to participate in live classes, which in many cases they will not be able to attend. The learning activities will be done when it is convenient for them. They can always decide when and from where they want to study.







# Study Methodology | 27 tech

# The most comprehensive study plans at the international level

TECH is distinguished by offering the most complete academic itineraries on the university scene. This comprehensiveness is achieved through the creation of syllabithat not only cover the essential knowledge, but also the most recent innovations in each area.

By being constantly up to date, these programs allow students to keep up with market changes and acquire the skills most valued by employers. In this way, those who complete their studies at TECH receive a comprehensive education that provides them with a notable competitive advantage to further their careers.

And what's more, they will be able to do so from any device, pc, tablet or smartphone.



TECH's model is asynchronous, so it allows you to study with your pc, tablet or your smartphone wherever you want, whenever you want and for as long as you want"

# tech 28 | Study Methodology

#### Case Studies and Case Method

The case method has been the learning system most used by the world's best business schools. Developed in 1912 so that law students would not only learn the law based on theoretical content, its function was also to present them with real complex situations. In this way, they could make informed decisions and value judgments about how to resolve them. In 1924, Harvard adopted it as a standard teaching method.

With this teaching model, it is students themselves who build their professional competence through strategies such as Learning by Doing or Design Thinking, used by other renowned institutions such as Yale or Stanford.

This action-oriented method will be applied throughout the entire academic itinerary that the student undertakes with TECH. Students will be confronted with multiple real-life situations and will have to integrate knowledge, research, discuss and defend their ideas and decisions. All this with the premise of answering the question of how they would act when facing specific events of complexity in their daily work.



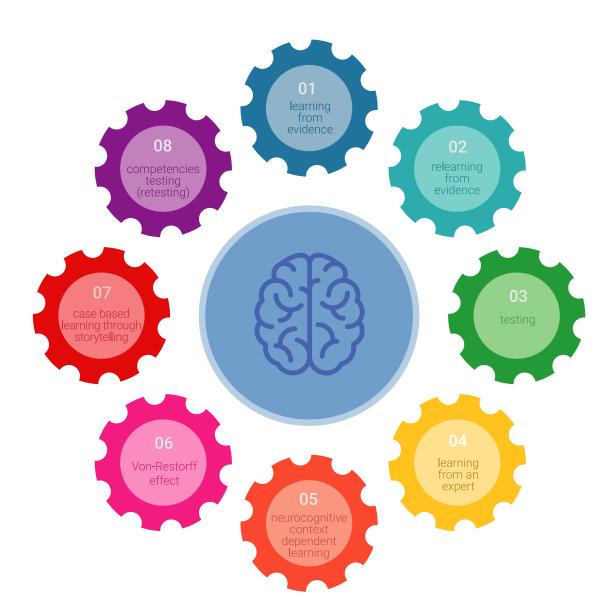
# Relearning Methodology

At TECH, case studies are enhanced with the best 100% online teaching method: Relearning.

This method breaks with traditional teaching techniques to put the student at the center of the equation, providing the best content in different formats. In this way, it manages to review and reiterate the key concepts of each subject and learn to apply them in a real context.

In the same line, and according to multiple scientific researches, reiteration is the best way to learn. For this reason, TECH offers between 8 and 16 repetitions of each key concept within the same lesson, presented in a different way, with the objective of ensuring that the knowledge is completely consolidated during the study process.

Relearning will allow you to learn with less effort and better performance, involving you more in your specialization, developing a critical mindset, defending arguments, and contrasting opinions: a direct equation to success.



# tech 30 | Study Methodology

# A 100% online Virtual Campus with the best teaching resources

In order to apply its methodology effectively, TECH focuses on providing graduates with teaching materials in different formats: texts, interactive videos, illustrations and knowledge maps, among others. All of them are designed by qualified teachers who focus their work on combining real cases with the resolution of complex situations through simulation, the study of contexts applied to each professional career and learning based on repetition, through audios, presentations, animations, images, etc.

The latest scientific evidence in the field of Neuroscience points to the importance of taking into account the place and context where the content is accessed before starting a new learning process. Being able to adjust these variables in a personalized way helps people to remember and store knowledge in the hippocampus to retain it in the long term. This is a model called Neurocognitive context-dependent e-learning that is consciously applied in this university qualification.

In order to facilitate tutor-student contact as much as possible, you will have a wide range of communication possibilities, both in real time and delayed (internal messaging, telephone answering service, email contact with the technical secretary, chat and videoconferences).

Likewise, this very complete Virtual Campus will allow TECH students to organize their study schedules according to their personal availability or work obligations. In this way, they will have global control of the academic content and teaching tools, based on their fast-paced professional update.



The online study mode of this program will allow you to organize your time and learning pace, adapting it to your schedule"

## The effectiveness of the method is justified by four fundamental achievements:

- 1. Students who follow this method not only achieve the assimilation of concepts, but also a development of their mental capacity, through exercises that assess real situations and the application of knowledge.
- 2. Learning is solidly translated into practical skills that allow the student to better integrate into the real world.
- 3. Ideas and concepts are understood more efficiently, given that the example situations are based on real-life.
- **4.** Students like to feel that the effort they put into their studies is worthwhile. This then translates into a greater interest in learning and more time dedicated to working on the course.

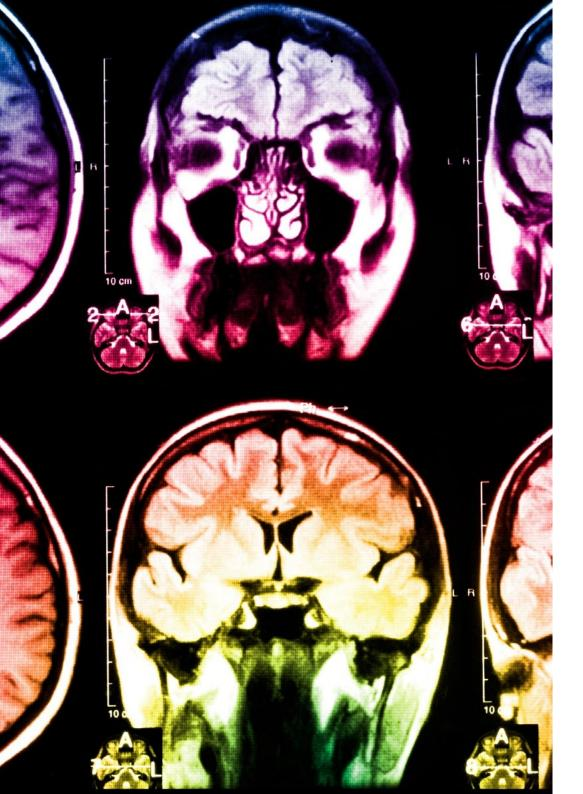


The results of this innovative teaching model can be seen in the overall satisfaction levels of TECH graduates.

The students' assessment of the quality of teaching, quality of materials, course structure and objectives is excellent. Not surprisingly, the institution became the best rated university by its students on the Trustpilot review platform, obtaining a 4.9 out of 5.

Access the study contents from any device with an Internet connection (computer, tablet, smartphone) thanks to the fact that TECH is at the forefront of technology and teaching.

You will be able to learn with the advantages that come with having access to simulated learning environments and the learning by observation approach, that is, Learning from an expert.



As such, the best educational materials, thoroughly prepared, will be available in this program:



#### **Study Material**

All teaching material is produced by the specialists who teach the course, specifically for the course, so that the teaching content is highly specific and precise.

This content is then adapted in an audiovisual format that will create our way of working online, with the latest techniques that allow us to offer you high quality in all of the material that we provide you with.



## **Practicing Skills and Abilities**

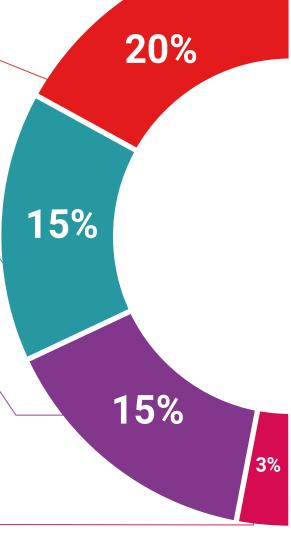
You will carry out activities to develop specific competencies and skills in each thematic field. Exercises and activities to acquire and develop the skills and abilities that a specialist needs to develop within the framework of the globalization we live in.



#### **Interactive Summaries**

We present the contents attractively and dynamically in multimedia lessons that include audio, videos, images, diagrams, and concept maps in order to reinforce knowledge.

This exclusive educational system for presenting multimedia content was awarded by Microsoft as a "European Success Story".





### **Additional Reading**

Recent articles, consensus documents, international guides... In our virtual library you will have access to everything you need to complete your education.

Case Studies

Students will complete a selection of the best case studies in the field. Cases that are presented, analyzed, and supervised by the best specialists in the world.



## **Testing & Retesting**

We periodically assess and re-assess your knowledge throughout the program. We do this on 3 of the 4 levels of Miller's Pyramid.



#### Classes

There is scientific evidence suggesting that observing third-party experts can be useful.

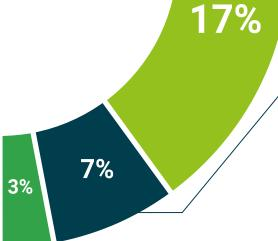




#### **Quick Action Guides**

TECH offers the most relevant contents of the course in the form of worksheets or quick action guides. A synthetic, practical and effective way to help students progress in their learning.









# tech 34 | Diploma

This private qualification will allow you to obtain an **Postgraduate Certificate in Oral Surgery** endorsed by **TECH Global University**, the world's largest online university.

**TECH Global University**, is an official European University publicly recognized by the Government of Andorra (*official bulletin*). Andorra is part of the European Higher Education Area (EHEA) since 2003. The EHEA is an initiative promoted by the European Union that aims to organize the international training framework and harmonize the higher education systems of the member countries of this space. The project promotes common values, the implementation of collaborative tools and strengthening its quality assurance mechanisms to enhance collaboration and mobility among students, researchers and academics.

This **TECH Global University private qualification**, is a European program of continuing education and professional updating that guarantees the acquisition of competencies in its area of knowledge, providing a high curricular value to the student who completes the program.

Title: Postgraduate Certificate in Oral Surgery

Modality: online

Duration: 6 weeks

Accreditation: 6 ECTS



Mr./Ms. \_\_\_\_\_, with identification document \_\_\_\_\_ has successfully passed and obtained the title of:

#### Postgraduate Certificate in Oral Surgery

This is a program of 180 hours of duration equivalent to 6 ECTS, with a start date of dd/mm/yyyy and an end date of dd/mm/yyyy.

TECH Global University is a university officially recognized by the Government of Andorra on the 31st of January of 2024, which belongs to the European Higher Education Area (EHEA).

In Andorra la Vella, on the 28th of February of 2024



<sup>\*</sup>Apostille Convention. In the event that the student wishes to have their paper diploma issued with an apostille, TECH Global University will make the necessary arrangements to obtain it, at an additional cost.

health confidence people
education information tutors
guarantee accreditation teaching
institutions technology learning



# Postgraduate Certificate Oral Surgery

- » Modality:Online
- » Duration: 6 weeks
- » Certificate: TECH Global University
- » Accreditation: 6 ECTS
- » Schedule: at your own pace
- » Exams: online

