



Postgraduate Certificate

Fixed Dental Prosthesis

» Modality: online

» Duration: 6 weeks

» Certificate: TECH Global University

» Credits: 6 ECTS

» Schedule: at your own pace

» Exams: online

Website: www.techtitute.com/us/dentistry/postgarduate-certificate/fixed-dental-prosthesis

Index

> 06 Certificate

> > p. 28





tech 06 | Introduction

With the advancement of modern dentistry and the constant changes in the techniques used in this area, it is essential to have specialists who are updated, which contribute their knowledge and integrate their skills to provide Dental Prostheses skills and offer the best treatment to their patients. This is why, with this Postgraduate Certificate, students will be able to improve their skills in this field and have the necessary competencies to face the demands of this sector.

In this way, the syllabus of this academic program will allow participants to acquire knowledge in the different preparations of teeth for fixed restorations and their specific indications. In addition, we will delve into the concept and types of inlays in Fixed prosthesis, as well as in the restoration of endodontic teeth with these devices, with the objective of permeating the professional with the most used tools in this field.

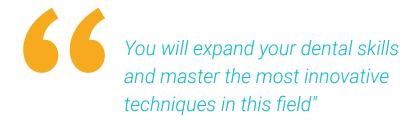
With this, professionals will be able to specialize in depth in this field and offer a high quality clinical service, which will be based on the appropriate analysis to know what type of piece the patient needs and also provide a treatment that generates oral wellness.

This program is taught through the innovative Relearning methodology, which allows 100% online learning, giving students the flexibility to study from anywhere and on their own schedule. Likewise, they will have 24-hour access to multimedia resources to assimilate the contents at their own pace. In addition, through the analysis of case studies, participants will develop problem-solving skills by facing realistic simulated situations.

This **Postgraduate Certificate in Fixed Dental Prosthesis** contains the most complete and up-to-date scientific program on the market. The most important features include:

- The development of practical cases presented by experts in Fixed Dental Prosthesis
- The graphic, schematic, and practical contents with which they are created, provide scientific and practical information on the disciplines that are essential for professional practice
- Practical exercises where self-assessment can be used to improve learning
- Its special emphasis on innovative methodologies
- Theoretical lessons, questions to the expert, debate forums on controversial topics, and individual reflection assignments
- Content that is accessible from any fixed or portable device with an Internet connection





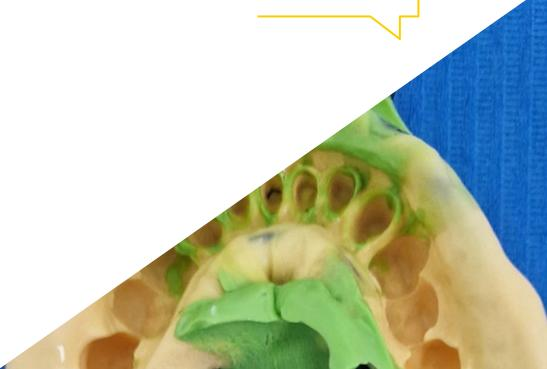
The program includes in its teaching staff professionals from the sector who bring to this program the experience of their work, as well as recognized specialists from leading societies and prestigious universities.

Its multimedia content, developed with the latest educational technology, will provide the professional with situated and contextual learning, i.e., a simulated environment that will provide an immersive education programmed to learn in real situations.

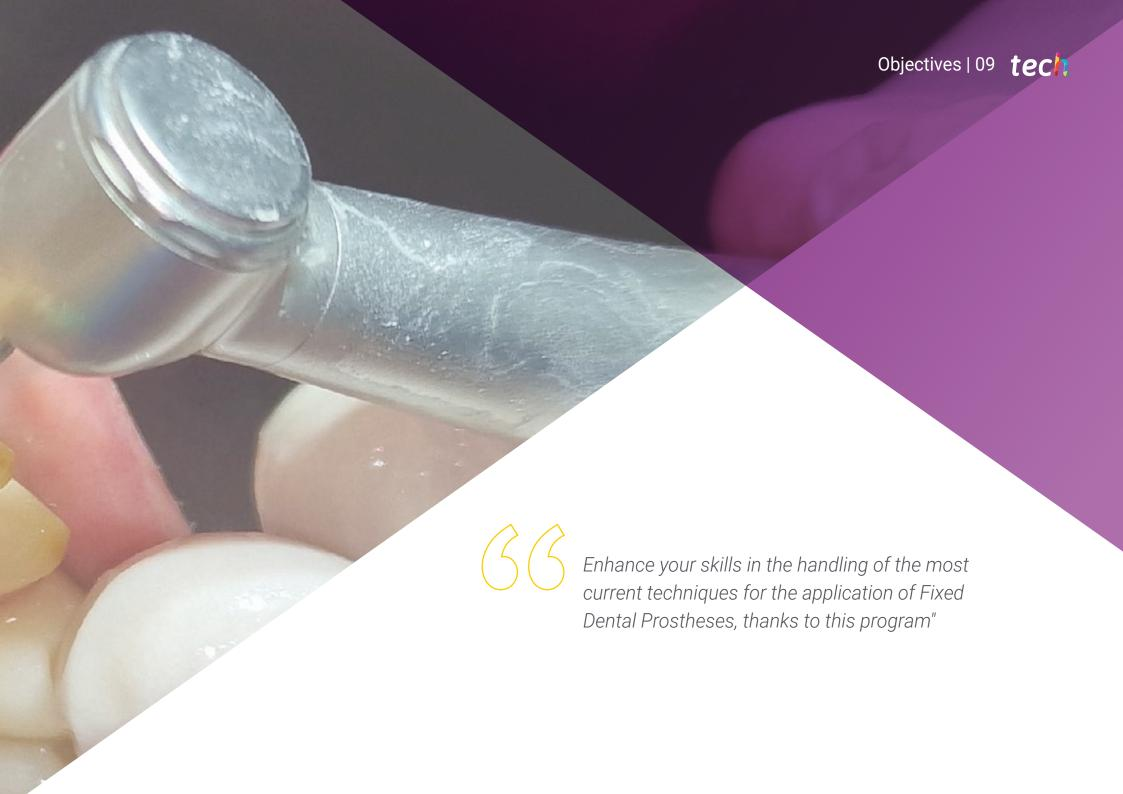
The design of this program focuses on Problem-Based Learning, by means of which the professional must try to solve the different professional practice situations that are presented throughout the academic course. For this purpose, the student will be assisted by an innovative interactive video system created by renowned experts.

Learn at your own pace with the best methodology in the market: Relearning.

You will expand your dental skills and master the most innovative techniques in this field.







tech 10 | Objectives



General Objectives

- To sediment your knowledge in anatomy, physiology and orofacial pathology to be able to make accurate diagnoses and design adequate treatment plans
- To develop skills in performing clinical examinations and interpreting data for an accurate diagnosis and an optimal treatment plan
- To update knowledge in the use of dental materials, clinical and laboratory techniques in the design of prostheses with high physiological and aesthetic performance
- To acquire knowledge in the prevention and treatment of complications related to dental prosthetics and occlusion
- To understand the importance of interdisciplinary collaboration for the achievement of ideal results
- To have an in-depth knowledge of the latest clinical and digital trends in the field of oral rehabilitation







Specific Objectives

- To delve into the different tooth preparations for fixed restorations, including the previous restorations for each type of preparation and their indications
- To delve into inlays in fixed prosthesis, the physical principles that should govern these preparations and their corresponding restorations, as well as the indications and contraindications of each type of preparation
- To approach the restoration of the endodontic tooth with fixed prosthesis, the concept of provisional crown, its design and preparation according to the case.
- To strengthen the concept of gingival retraction, the principles that govern it, the indications and contraindications, as well as the procedures for its realization.
- To analyze the BOPT technique and cementation in fixed and provisional restorations



Learn at your own pace and online, with 24-hour access to multimedia resources"








Management



Dr. Visiedo Corvillo, Rosabel

- Executive CEO of the OI TECH implant house
- Consultant for prosthetic attachments for the international manufacturer of dental implants AVENIR S.R.L
- Degree in Dentistry, International University of Catalonia
- Master in Occlusion and Implant Prosthesis by the Superior School of Implantology and Oral Rehabilitation



Dr. Dueñas Carrillo, Alfredo L

- Research and development CEO of the OI TECH implant house
- Consultant of the Company for the international manufacturer of dental implants AVENIR S.R.L.
- Own dental practice. GABIDENT Cardedeu in Barcelona
- Teaching Instructor of the Department of Oral and Maxillofacial Surgery of the Faculty of Dentistry of the University of Havana
- First Degree Specialist in Oral and Maxillofacial Surgery at the University of Havana
- Master's Degree in Implantology by the University of Ia Florida,
- Member of: Spanish Society of Oral Surgery and Implantology, Committee of experts of the OXTEIN implant house



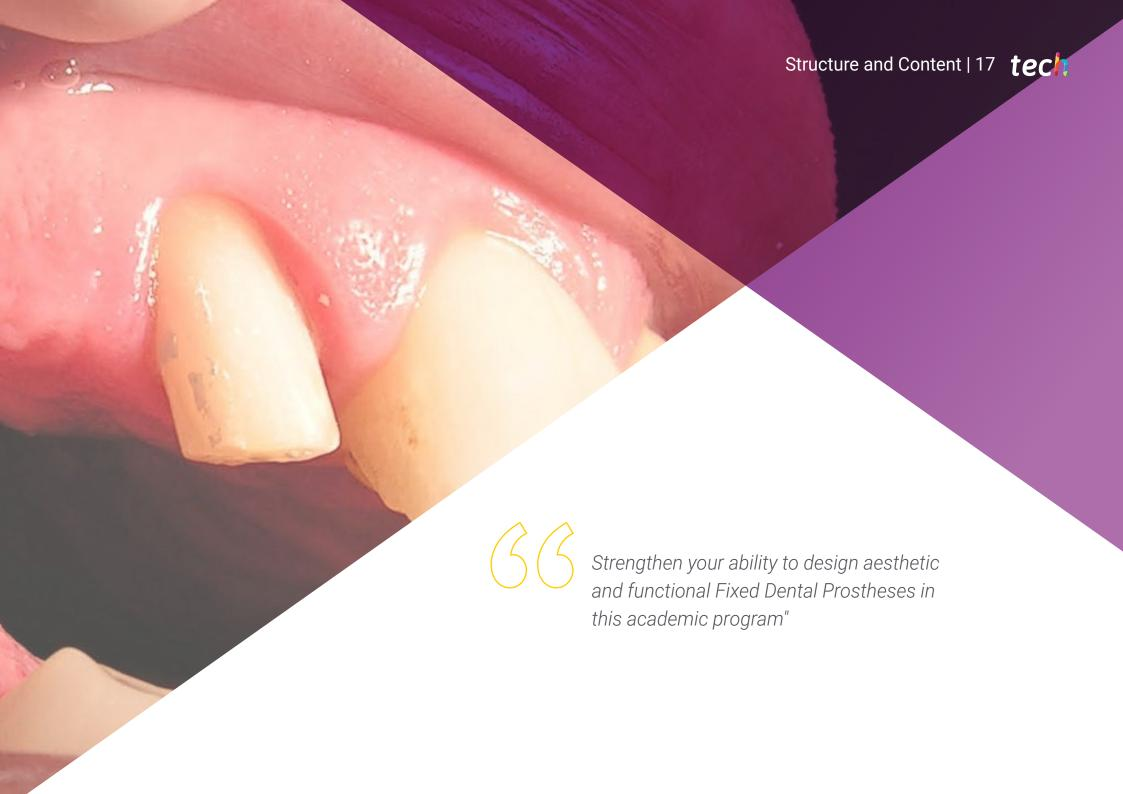
Course Management | 15 tech

Professors

Dr. Pizarro Sanceledonio, Helena

- Specialist's Degree in Oral Implantology and Rehabilitation
- Degree in Dentistry, International University of Catalonia
- Postgraduate Course in Advanced Orthodontics and Occlusion by Ladent Formacion
- Master's Degree in Implantology and Oral Rehabilitation, University of Barcelona
- Postgraduate degree in Prosthetics and Oral Rehabilitation by the Catalan Society of Ondontostomatology (CSO)





tech 18 | Structure and Content

Module 1. Fixed prosthesis

- 1.1. Various Tooth Preparations for Fixed Restorations
 - 1.1.1. Total Crown Preparation: Technique and Requirements for its Use
 - 1.1.2. Partial Crown Preparation: Indications and Advantages
 - 1.1.3. Preparation of Dental Veneers: Techniques and Materials Used
- 1.2. Preliminary Restorations for Each of the Preparations and their Indications
 - 1.2.1. Inlays and Onlays: Indications and Differences between the Two Types of Restorations
 - 1.2.2. Dental Bridges: Types and Materials Used in their Fabrication
 - 1.2.3. Dental Crowns: Materials and Fabrication Techniques
- 1.3. Inlays in Fixed Prosthesis: Concept and Types
 - 1.3.1. Ceramic Inlays: Advantages and Disadvantages
 - 1.3.2. Metal Inlays: Materials Used and Processing Techniques
 - 1.3.3. Composite Inlays: Indications and Contraindications
- 1.4. Restoration of the Endodontic Tooth with Fixed Prosthesis
 - 1.4.1. Preparation and Design of Restorations for Endodontic Teeth
 - 1.4.2. Use of Intraradicular Posts in the Restoration of Endodontic Teeth
 - .4.3. Techniques for the Selection of Restorative Materials in Endodontic Teeth
- 1.5. Physical Principles that should Govern these Preparations and their Corresponding Restorations
 - 1.5.1. Dental Adhesion: Techniques and Materials Used
 - 1.5.2. Dental Aesthetics: Factors to be Taken into Account in Aesthetic Restorations
 - 1.5.3. Dental Occlusion: Importance of Occlusion in Dental Preparation and Restoration
- 1.6. Indications and Contraindications for Each Type of Preparation
 - 1.6.1. Indications and Contraindications of Dental Crowns
 - 1.6.2. Indications and Contraindications of Dental Veneers
 - 1.6.3. Indications and Contraindications for Bridges on Teeth





Structure and Content | 19 tech

- 1.7. Temporary Crown Design and Preparation According to the Case
 - 1.7.1. Importance of the Temporary Crown in Dental Preparation and Restoration
 - 1.7.2. Design and Materials Used in the Preparation of Temporary Crowns
 - 1.7.3. Techniques for the Preparation of the Temporary Crown
- 1.8. Gingival Retraction, Principles that Govern It, Indications and Contraindications Procedures for its Realization
 - 1.8.1. Importance of Gingival Retraction in Dental Preparation and Restoration
 - 1.8.2. Techniques for Gingival Retraction: Chemical and Mechanical
 - .8.3. Indications and Contraindications of Gingival Retraction
- 1.9. Cementation of Fixed and Temporary Restoration
 - 1.9.1. Types of Cements Used in Fixed and Temporary Restoration
 - 1.9.2. Techniques for the Cementation of Fixed and Temporary Restoration
 - 1.9.3. Important Considerations for the Cementation of Fixed and Temporary Restoration
- 1.10. Carving for BOPT Technique
 - 1.10.1. Concept of BOPT Technique in Dental Preparation and Restoration
 - 1.10.2. Techniques for Dental Carving in the BOPT Technique
 - 1.10.3. Advantages and Disadvantages of the BOPT Technique in Dental Preparation and Restoration



Be the best specialist in the implantation of Fixed Dental Prostheses and guarantee your patients a quality treatment"



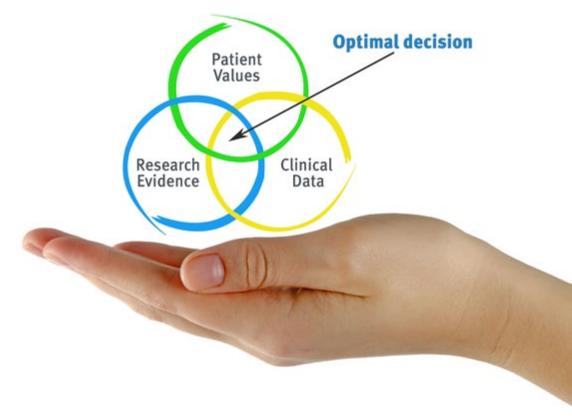


tech 22 | Methodology

At TECH we use the Case Method

In a given situation, what should a professional do? Throughout the program, students will face multiple simulated clinical cases, based on real patients, in which they will have to do research, establish hypotheses, and ultimately resolve the situation. There is an abundance of scientific evidence on the effectiveness of the method. Specialists learn better, faster, and more sustainably over time.

With TECH you will experience a way of learning that is shaking the foundations of traditional universities around the world.



According to Dr. Gérvas, the clinical case is the annotated presentation of a patient, or group of patients, which becomes a "case", an example or model that illustrates some peculiar clinical component, either because of its teaching power or because of its uniqueness or rarity. It is essential that the case is based on current professional life, trying to recreate the real conditions in the dentist's professional practice.



Did you know that this method was developed in 1912, at Harvard, for law students? The case method consisted of presenting students with real-life, complex situations for them to make decisions and justify their decisions on how to solve them. In 1924, Harvard adopted it as a standard teaching method"

The effectiveness of the method is justified by four fundamental achievements:

- Dentists who follow this method not only grasp concepts, but also develop their mental capacity by means of exercises to evaluate real situations and apply their knowledge.
- 2. Learning is solidly translated into practical skills that allow the student to better integrate into the real world.
- 3. Ideas and concepts are understood more efficiently, given that the example situations are based on real-life.
- **4.** Students like to feel that the effort they put into their studies is worthwhile. This then translates into a greater interest in learning and more time dedicated to working on the course.



tech 24 | Methodology

Relearning Methodology

At TECH we enhance the case method with the best 100% online teaching methodology available: Relearning.

This university is the first in the world to combine the study of clinical cases with a 100% online learning system based on repetition, combining a minimum of 8 different elements in each lesson, a real revolution with respect to the mere study and analysis of cases.

The student will learn through real cases and by solving complex situations in simulated learning environments.

These simulations are developed using state-of-the-art software to facilitate immersive learning.



Methodology | 25 tech

At the forefront of world teaching, the Relearning method has managed to improve the overall satisfaction levels of professionals who complete their studies, with respect to the quality indicators of the best online university (Columbia University).

With this methodology we have trained more than 115,000 dentists with unprecedented success, in all specialties regardless of the workload. Our pedagogical methodology is developed in a highly competitive environment, with a university student body with a strong socioeconomic profile and an average age of 43.5 years old.

Relearning will allow you to learn with less effort and better performance, involving you more in your training, developing a critical mindset, defending arguments, and contrasting opinions: a direct equation for success.

In our program, learning is not a linear process, but rather a spiral (learn, unlearn, forget, and re-learn). Therefore, we combine each of these elements concentrically.

The overall score obtained by TECH's learning system is 8.01, according to the highest international standards.

This program offers the best educational material, prepared with professionals in mind:



Study Material

All teaching material is produced by the specialists who teach the course, specifically for the course, so that the teaching content is highly specific and precise.

These contents are then applied to the audiovisual format, to create the TECH online working method. All this, with the latest techniques that offer high quality pieces in each and every one of the materials that are made available to the student.



Educational Techniques and Procedures on Video

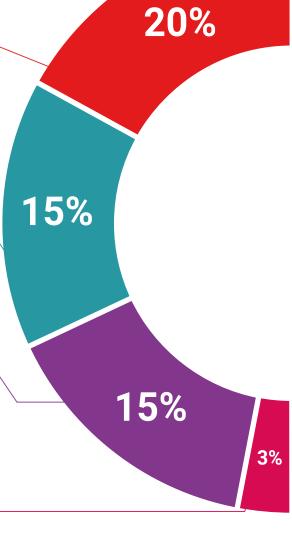
TECH introduces students to the latest techniques, the latest educational advances, and to the forefront of medical techniques. All of this in direct contact with students and explained in detail so as to aid their assimilation and understanding. And best of all, you can watch the videos as many times as you like.



Interactive Summaries

The TECH team presents the contents attractively and dynamically in multimedia lessons that include audio, videos, images, diagrams, and concept maps in order to reinforce knowledge.

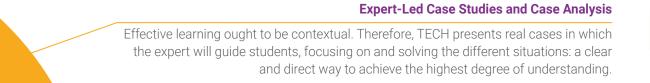
This exclusive educational system for presenting multimedia content was awarded by Microsoft as a "European Success Story".





Additional Reading

Recent articles, consensus documents and international guidelines, among others. In TECH's virtual library, students will have access to everything they need to complete their course.



$\langle \rangle$

Testing & Retesting

We periodically evaluate and re-evaluate students' knowledge throughout the program, through assessment and self-assessment activities and exercises, so that they can see how they are achieving their goals.



Classes

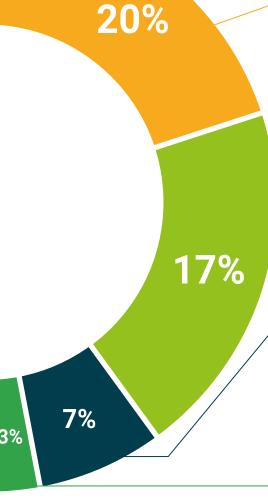
There is scientific evidence suggesting that observing third-party experts can be useful.

Learning from an Expert strengthens knowledge and memory, and generates confidence in future difficult decisions.



Quick Action Guides

TECH offers the most relevant contents of the course in the form of worksheets or quick action guides. A synthetic, practical, and effective way to help students progress in their learning.







tech 30 | Certificate

This program will allow you to obtain your **Postgraduate Certificate in Fixed Dental Prosthesis** endorsed by **TECH Global University**, the world's largest online university.

TECH Global University is an official European University publicly recognized by the Government of Andorra (*official bulletin*). Andorra is part of the European Higher Education Area (EHEA) since 2003. The EHEA is an initiative promoted by the European Union that aims to organize the international training framework and harmonize the higher education systems of the member countries of this space. The project promotes common values, the implementation of collaborative tools and strengthening its quality assurance mechanisms to enhance collaboration and mobility among students, researchers and academics.

This **TECH Global University** title is a European program of continuing education and professional updating that guarantees the acquisition of competencies in its area of knowledge, providing a high curricular value to the student who completes the program.

Title: Postgraduate Certificate in Fixed Dental Prosthesis

Modality: online

Duration: 6 weeks

Accreditation: 6 ECTS



Mr./Ms. _____, with identification document _____ has successfully passed and obtained the title of:

Postgraduate Certificate in Fixed Dental Prosthesis

This is a program of 180 hours of duration equivalent to 6 ECTS, with a start date of dd/mm/yyyy and an end date of dd/mm/yyyy.

TECH Global University is a university officially recognized by the Government of Andorra on the 31st of January of 2024, which belongs to the European Higher Education Area (EHEA).

In Andorra la Vella, on the 28th of February of 2024



^{*}Apostille Convention. In the event that the student wishes to have their paper diploma issued with an apostille, TECH Global University will make the necessary arrangements to obtain it, at an additional cost.



Postgraduate Certificate

Fixed Dental Prosthesis

- » Modality: online
- » Duration: 6 weeks
- » Certificate: TECH Global University
- » Credits: 6 ECTS
- » Schedule: at your own pace
- » Exams: online

