



### Postgraduate Certificate

Dental Trauma in Endodontics

» Modality: online

» Duration: 6 weeks

» Certificate: TECH Global University

» Credits: 4 ECTS

» Schedule: at your own pace

» Exams: online

Website: www.techtitute.com/us/dentistry/postgraduate-certificate/dental-trauma-endodontics

## Index

> 06 Certificate

> > p. 30





### tech 06 | Introduction

The training of professionals who are increasingly committed to the society in which they carry out their work requires a deepening of the knowledge and subjects that comprise the educational background of their degrees.

This Postgraduate Certificate program aims to respond to the needs not only of its students, but also of society, anticipating the future demands of the environment. Change, the result of globalization and the imperatives of a new knowledge-based economy, requires ambitious modernization programs in the field of online training.

This Postgraduate Certificate aims to cover the comprehensive training of dentists in Dental Trauma in Endodontics by providing the necessary skills to prepare them as highly qualified professionals in the field of Endodontics.

This **Postgraduate Certificate in Dental Trauma in Endodontics** contains the most complete and up-to-date scientific program on the market. The most important features of the program include:

- Clinical cases presented by experts in endodontics. The graphic, schematic, and eminently practical contents with which they are created, provide scientific and practical information on the disciplines that are essential for professional practice
- The latest diagnostic and therapeutic information on how to approach Dental Trauma in Endodontics
- An algorithm-based interactive learning system for decision-making in the clinical situations presented throughout the course
- Special emphasis on test-based medicine and research methodologies in Dental Trauma in Endodontics
- All this will be complemented by theoretical lessons, questions to the expert, debate forums on controversial topics, and individual reflection assignments
- Content that is accessible from any fixed or portable device with an Internet connection



Each company must decide where and with whom it is playing, what resources it has and what it intends to gain from it"



This Postgraduate Certificate may be the best investment you can make when choosing a refresher program for two reasons: in addition to updating your knowledge in Dental Trauma in Endodontics, you will obtain a Postgraduate Certificate from TECH Global University"

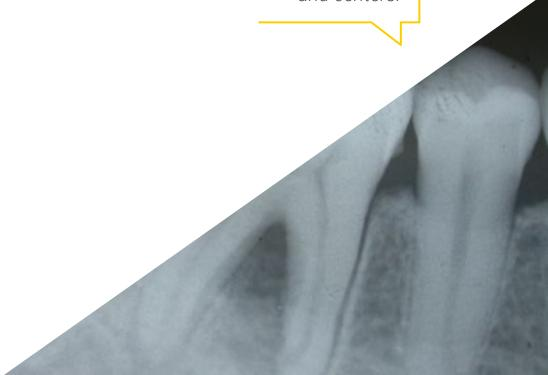
Forming part of the teaching staff is a group of professionals in the world of Dentistry, who bring to this course their work experience, as well as a group of renowned specialists, recognised by esteemed scientific communities.

The multimedia content developed with the latest educational technology will provide the professional with situated and contextual learning, i.e., a simulated environment that will provide immersive training program to train in real situations.

The design of this program is based on problem-based learning, by means of which the dentist must try to solve the different professional practice situations that arise throughout the Postgraduate Certificate. For this reason, you will be assisted by an innovative, interactive video system created by renowned and experienced experts in the field of radiology with extensive teaching experience.

The Postgraduate Certificate provides training in simulated environments, which provides immersive learning designed to train professionals for real situations.

We give you the opportunity to take control of your future and develop your full potential within dental clinics and centers.







### tech 10 | Objectives




### **General objectives**

- Update the theoretical and practical knowledge of the dentist in the different areas of Endodontics and Apical Microsurgery, through evidence-based dentistry
- Promote work strategies based on a multidisciplinary approach to the patient who is a candidate for endodontic treatment or apical surgery
- Encourage the acquisition of technical skills and abilities, through a powerful audiovisual system, and the possibility of development through online simulation workshops and/or specific training
- Train the professional to reach levels of excellence based on the attentive observation of
  the patient and their circumstances, extraction of the appropriate clinical and exploratory
  data, elaboration of a diagnostic process and therapeutic plan that will lead them to offer
  the patient the best possible option in that situation. To this end, it will be essential to
  immerse yourself in the continuous study of the bibliography, acquiring solid foundations
  and a habit of periodically reviewing the evolution of your knowledge with a critical
  attitude and ability to discriminate









### **Specific objectives**

- Describe the biological principles of Endodontics
- Perform a correct clinical history in endodontics, taking into account the risk diseases as well as the various radiological techniques available to us to make a correct diagnosis
- Know how to differentiate the different treatment options for open apex tooth
- Perform the procedure for insulation by means of a rubber dam
- Explain the anatomy and location of root canals
- Solve possible operative accidents in Endodontics
- Define the different types of root resorptions
- Describe dental trauma in emergency situations
- Explain the indications for endodontic surgery
- Correctly prepare the surgical field in apical surgery as well as master the sterilization



Make the most of the opportunity and take the step to get up-to-date on the latest developments in Dental Trauma in Endodontics"





#### **International Guest Director**

Dr. Federico Foschi is an outstanding authority in the field of Endodontics and Oral Surgery. His doctorate, in collaboration with the prestigious Forsyth Institute of Boston in the United States, earned him the IADR Pulp Biology award for his contributions in the field of Endodontic Microbiology.

For more than two decades he has developed his practice in the United Kingdom. In that country he completed an exhaustive five-year training in Restorative Dentistry at Guy's Hospital in London. He has also maintained a constant practice based on Endodontic referral, root canal management, primary and secondary treatments and Apical Surgery.

Dr. Foschi has also collaborated as a consultant in different clinics where he continuously demonstrates his extensive knowledge of all aspects of oral health. He has also been associated as a research fellow with the Faculty of Dentistry, Oral and Craniofacial Sciences at King's College London and has served as director of academic programs on behalf of Health Education England. He has also been appointed Professor at the University of Plymouth.

This expert, who graduated from the University of Bologna with honors, has published 50 peer-reviewed articles, two book chapters and a volume of his own. Among other contributions, he has extensively investigated the source of "toothache" and participated in the development of a new method for the detection of bacteria during root canal treatment. A project thanks to which the failure of some treatments and the need for follow-ups could be reduced.

At the same time, Dr. Foschi is a member of the Higher Education Academy of the United Kingdom, as well as of the British Endodontic Society. He has also shared his therapeutic innovations at numerous congresses, making him a reference for dentists all over the world.



### Dr. Foschi, Federico

- Consultant and academic collaborator at King's College London
- Consultant and academic collaborator at the University of Plymouth
- Director of the Endodontic Training Program at Health Education England
- PhD in Endodontic Microbiology at the Forsyth Institute, Boston, USA
- Degree in Dentistry from the University of Bologna
- Member of:
  - Higher Education Academy of the United Kingdom
  - Royal College of Surgeons of England
  - British Endodontic Society



Thanks to TECH, you will be able to learn with the best professionals in the world"

### Management




### Dr. Fabra Campos, Hipólito

- Degree in Medicine and Surgery
- Degree in Stomatology from the School of Stomatology at the Complutense University of Madrid
- PhD in Medicine from the Complutense University of Madrid
- Honorary Member of the Iltre Official College of Dentists and Stomatologists of La Rioja
- Rodriguez Carvajal Award for the best case published in the journal of the Spanish Association of Endodontics 1992
- Winner of the II Certamen de Actividades Científicas Odonto-Estomatológicas Ciudad de Córdoba 1997
- Pedro Ruíz de Temiño Malo Award for the best original article published in the Revista Española de Endodoncia 1998
- Award for the best communication in video format XXVI National Congress of AEDE 2005
- Founding member of the Spanish Society of Endodontics
- Active member of the American and European Society of Endodontics, the Academy of Dental Materials and full Specialist member of the Spanish Society of Periodontology
- Active Member of the Spanish Section of the Pierre Fauchard Academy
- More than 150 lectures and courses on Endodontics and Dental Surgery given in Spain, Portugal, Argentina, Ecuador and Brazil
- Co-author of the New Etymological Medical Dictionary of Dentistry 2008
- More than 75 scientific articles published in several Spanish journals, as well as in The Journal of Endodontics, The International Endodontic Journal, The Endodontics & Dental Traumatology, The Quintessence International and The Endodontic Practice



### Dr. García Rielo, Manuel Miguel

- Degree in Dentistry from the University of Santiago de Compostela
- International Master of Advanced Endodontics
- Master's Degree in Implantology, Periodontology and Oral Surgery
- Advanced Studies diploma
- Clinical Tutor Professor of the USC in the Teaching Unit of Dental Pathology and Therapeutics
- Collaborating professor of the International Master of Advanced Endodontics at the USC School of Dentistry
- Author of various articles in national and international magazines
- Lecturer and author of two books in exam preparation courses
- National research awards granted by the Spanish Society of Conservative Dentistry (SEOC)
- Member of different scientific societies: SEPES, SEPA, SEOC, SEGER and SEMO



### Dr. Baroni Cañizares, Luís

- Degree in Dentistry from the European University of Madrid
- Official Master's Degree in Advanced Endodontics
- Full Member of the Spanish Association of Endodontics (AEDE)
- Master's Degree teacher in Endodontics at the University of Zaragoza, Spain
- Exclusive dedication in Endodontics at Dr. Ruiz de Gopegui Clinic
- Lecturer in different courses and congresses in the area of Endodontics





### tech 20 | Structure and Content

### Module 1. Dental Trauma Diagnosis, Treatment and Prevention

- 1.1. Trauma Patient
  - 1.1.1. Epidemiology, Etiology, and Prevention
  - 1.1.2. Injury-Related Questionnaire
  - 1.1.3. Clinical Examination
  - 1.1.4. Radiographical Examination
  - 1.1.5. Photographic Record
- 1.2. Permanent Tooth Trauma
  - 1.2.1. Concussion
  - 1.2.2. Subluxation
  - 1.2.3. Intrusion
  - 1.2.4. Lateral Luxation
  - 1.2.5. Extrusion
  - 1.2.6. Avulsion
  - 1.2.7. Alveolar Fracture
- 1.3. Permanent Tooth Injury Trauma of the Tooth Structure
  - 1.3.1. Crown Fracture
  - 1.3.2. Root-Crown Fracture
  - 1.3.3. Root Fracture
- 1.4. Trauma of the Permanent Tooth Gum Injury
  - 1.4.1. Laceration
  - 1.4.2. Contusion
  - 1.4.3. Abrasion





### Structure and Content | 21 tech

- 1.5. Primary Tooth Trauma
  - 1.5.1. General Considerations in DT in Primary Teeth
  - 1.5.2. Clinical Evaluation and Treatment of Tooth Structure in Primary Teeth
    - 1.5.2.1. Crown Fractures Without Pulp Exposure
    - 1.5.2.2. Crown Fractures with Pulp Exposure
    - 1.5.2.3. Root-Crown Fracture
    - 1.5.2.4. Root Fracture
  - 1.5.3. Clinical Evaluation and Treatment of the Supporting Structure in Primary Dentition
    - 1.5.3.1. Concussion and Subluxation
    - 1.5.3.2. Intrusion
    - 1.5.3.3. Lateral Luxation
    - 1.5.3.4. Extrusion
    - 1.5.3.5. Avulsion
    - 1.5.3.6. Alveolar Fracture





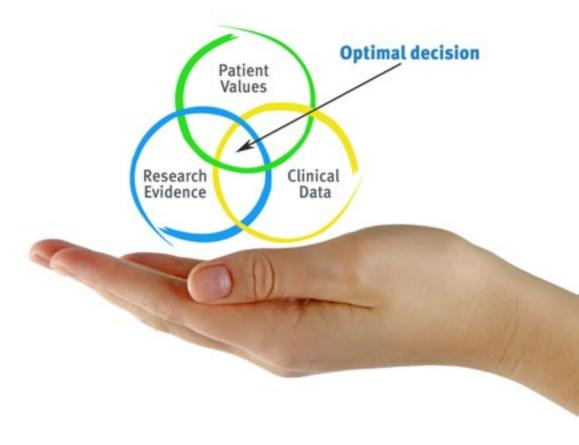


### tech 24 | Methodology

#### At TECH we use the Case Method

In a given situation, what should a professional do? Throughout the program students will be presented with multiple clinical symptoms simulated cases based on real patients in which they will have to investigate, establish hypotheses and, finally, resolve the situation. There is abundant scientific evidence on the effectiveness of the method. Specialists learn better, faster, and more sustainably over time.

With TECH you will experience a way of learning that is shaking the foundations of traditional universities around the world.



According to Dr. Gérvas, the clinical case is the annotated presentation of a patient, or group of patients, which becomes a "case", an example or model that illustrates some peculiar clinical component, either because of its teaching power or because of its uniqueness or rarity. It is essential that the case is based on current professional life, trying to recreate the real conditions in the dentist's professional practice.



Did you know that this method was developed in 1912 at Harvard for law students? The case method consisted of presenting students with real-life, complex situations for them to make decisions and justify their decisions on how to solve them. In 1924, Harvard adopted it as a standard teaching method"

#### The effectiveness of the method is justified by four fundamental achievements:

- Dentists who follow this method not only grasp concepts, but also develop their mental capacity by means of exercises to evaluate real situations and apply their knowledge.
- 2. Learning is solidly translated into practical skills that allow the student to better integrate into the real world.
- 3. Ideas and concepts are understood more efficiently, given that the example situations are based on real-life.
- **4.** Students like to feel that the effort they put into their studies is worthwhile. This then translates into a greater interest in learning and more time dedicated to working on the course.



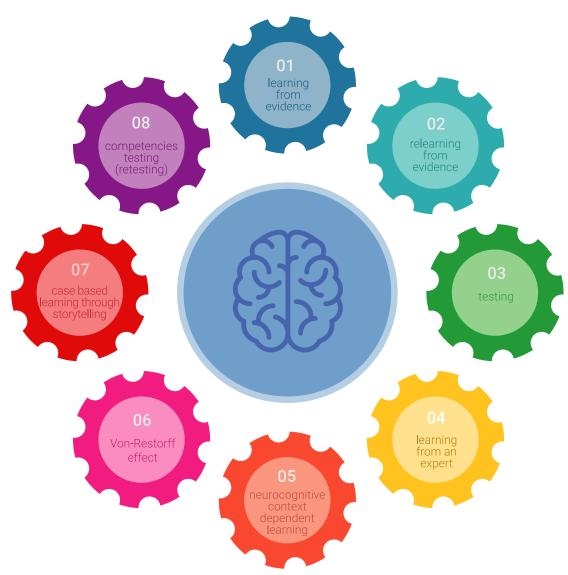
### tech 26 | Methodology

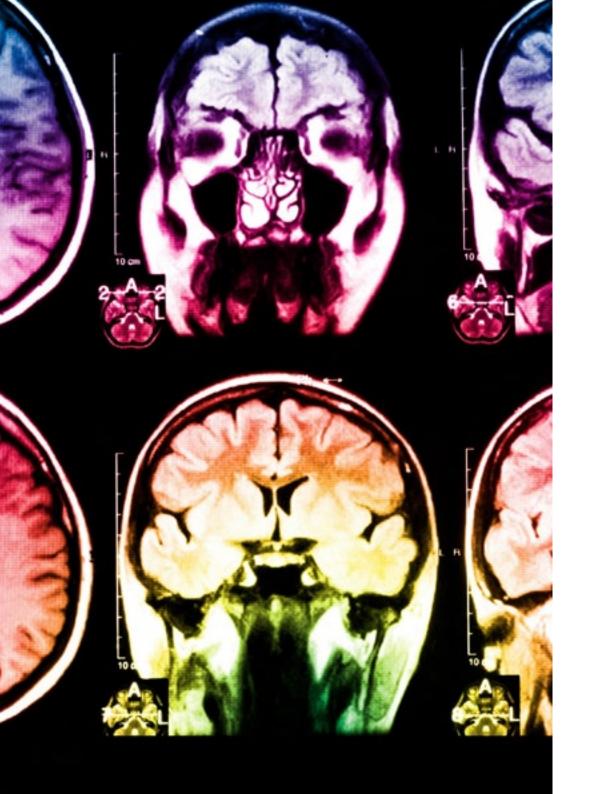
### Re-Learning Methodology

At TECH we enhance the Harvard case method with the best 120% online teaching methodology available: Re-learning.

This university is the first in the world to combine the study of clinical cases with a 120% online learning system based on repetition, combining a minimum of 8 different elements in each lesson, a real revolution with respect to the mere study and analysis of cases.

The student will learn through real cases and by solving complex situations in simulated learning environments. These simulations are developed using state-of-the-art software to facilitate immersive learning.





### Methodology | 27 tech

At the forefront of world teaching, the Re-learning method has managed to improve the overall satisfaction levels of professionals who complete their studies, with respect to the quality indicators of the best Spanish-speaking online university (Columbia University).

With this methodology we have trained more than 115,000 dentists with unprecedented success, in all specialties regardless of the workload. Our pedagogical methodology is developed in a highly competitive environment, with a university student body with a high socioeconomic profile and an average age of 43.5 years old.

Re-learning will allow you to learn with less effort and better performance, involving you more in your specialization, developing a critical mindset, defending arguments, and contrasting opinions: a direct equation to success.

In our program, learning is not a linear process, but rather a spiral (learn, unlearn, forget, and re-learn). Therefore, we combine each of these elements concentrically.

The overall score obtained by TECH's learning system is 8.01, according to the highest international standards.

### tech 28 | Methodology

This program offers the best educational material, prepared with professionals in mind:



#### **Study Material**

All teaching material is produced specifically for the course by the specialists who teach the course, so that the teaching content is highly specific and precise.

These contents are then applied to the audiovisual format, to create the TECH online working method. All this, with the latest techniques that offer high quality pieces in each and every one of the materials that are made available to the student.



#### **Educational Techniques and Procedures on Video**

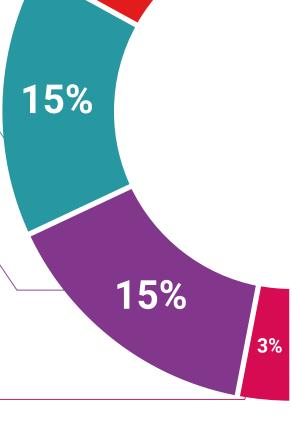
TECH introduces students to the latest techniques, the latest educational advances, and to the forefront of medical techniques. All of this in direct contact with students and explained in detail so as to aid their assimilation and understanding. And best of all, you can watch the videos as many times as you like.



#### **Interactive Summaries**

The TECH team presents the contents attractively and dynamically in multimedia lessons that include audio, videos, images, diagrams, and concept maps in order to reinforce knowledge.

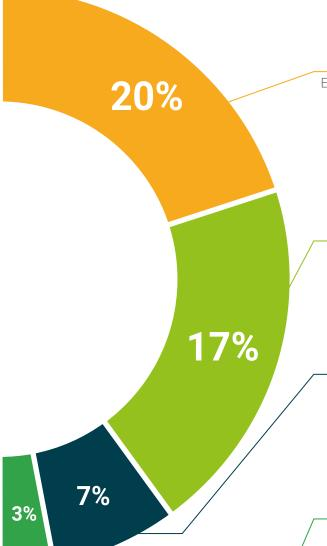
This unique multimedia content presentation training system was awarded by Microsoft as a "European Success Story".





#### **Additional Reading**

Recent articles, consensus documents and international guidelines, among others. In TECH's virtual library, students will have access to everything they need to complete their course.



#### **Expert-Led Case Studies and Case Analysis**

Effective learning ought to be contextual. Therefore, TECH presents real cases in which the expert will guide students, focusing on and solving the different situations: a clear and direct way to achieve the highest degree of understanding.



#### **Testing & Re-Testing**

We periodically evaluate and re-evaluate students' knowledge throughout the program, through assessment and self-assessment activities and exercises: so that they can see how they are achieving your goals.



#### Classes

There is scientific evidence suggesting that observing third-party experts can be useful.





#### **Quick Action Guides**

TECH offers the most relevant contents of the course in the form of worksheets or quick action guides. A synthetic, practical, and effective way to help students progress in their learning.







### tech 32 | Certificate

This program will allow you to obtain your **Postgraduate Certificate in Dental Trauma in Endodontics** endorsed by **TECH Global University**, the world's largest online university.

**TECH Global University** is an official European University publicly recognized by the Government of Andorra (*official bulletin*). Andorra is part of the European Higher Education Area (EHEA) since 2003. The EHEA is an initiative promoted by the European Union that aims to organize the international training framework and harmonize the higher education systems of the member countries of this space. The project promotes common values, the implementation of collaborative tools and strengthening its quality assurance mechanisms to enhance collaboration and mobility among students, researchers and academics.

This **TECH Global University** title is a European program of continuing education and professional updating that guarantees the acquisition of competencies in its area of knowledge, providing a high curricular value to the student who completes the program.

Title: Postgraduate Certificate in Dental Trauma in Endodontics

Modality: online

Duration: 6 weeks

Accreditation: 4 ECTS



Mr./Ms. \_\_\_\_\_, with identification document \_\_\_\_\_ has successfully passed and obtained the title of:

#### Postgraduate Certificate in Dental Trauma in Endodontics

This is a program of 120 hours of duration equivalent to 4 ECTS, with a start date of dd/mm/yyyy and an end date of dd/mm/yyyy.

TECH Global University is a university officially recognized by the Government of Andorra on the 31st of January of 2024, which belongs to the European Higher Education Area (EHEA).

In Andorra la Vella, on the 28th of February of 2024



<sup>\*</sup>Apostille Convention. In the event that the student wishes to have their paper diploma issued with an apostille, TECH Global University will make the necessary arrangements to obtain it, at an additional cost.

tech global university

# Postgraduate Certificate

Dental Trauma in Endodontics

- » Modality: online
- » Duration: 6 weeks
- » Certificate: TECH Global University
- » Credits: 4 ECTS
- » Schedule: at your own pace
- » Exams: online

