



Postgraduate Diploma Application of Artificial Intelligence Technologies in Clinical Research

» Modality: online

» Duration: 6 monthst

» Certificate: TECH Global University

» Credits: 18 ECTS

» Schedule: at your own pace

» Exams: online

Website: www.techtitute.com/us/artificial-intelligence/postgraduate-diploma/postgraduate-diploma-application-artificial-intelligence-technologies-clinical-research

Index

 $\begin{array}{c|c} 01 & 02 \\ \hline & & \text{Objectives} \\ \hline & & & \\ \hline & & \\ \hline & & & \\ \hline & &$

06 Certificate

p. 30





tech 06 | Introduction

Al is driving the development of vaccines and treatments to ensure the well-being of the population. Its tools streamline these processes by analyzing large datasets quickly and efficiently. This is especially relevant in emergency situations (such as epidemics or pandemics), where speed in providing solutions is key. Algorithms are also useful for designing new molecules and chemical compounds for the management of conditions. In this way, the identification of drug candidates can be significantly accelerated and the costs associated with compound synthesis can be reduced

In this context, TECH implements a Postgraduate Diploma that will focus on Al tools to simulate vaccine and drug responses. Therefore, the academic pathway will delve into the development of models aimed at understanding immunological mechanisms and designing personalized therapies. In addition, the agenda will analyze various procedures to improve precision in diagnostic imaging, using instruments such as magnetic resonance or augmented reality. The program will also consider the ethical and legal aspects of Machine Learning in Clinical Research. In this sense, the program will delve into the regulations in the development and application of Al technologies in the biomedical field.

All this, following an excellent methodology 100% online, which allows the student to update without the need to make uncomfortable daily commutes to a study center. In the same way, you will enjoy a series of first level didactic contents, which have been elaborated by specialists in Machine Learning who work actively in Clinical Research. Therefore, the knowledge assimilated during the program will be fully in tune with the latest advances in the health sector.

This Postgraduate Diploma in Application of Artificial Intelligence Technologies in Clinical Research contains the most complete and up-to-date program on the market. The most important features include:

- Development of practical cases presented by experts in Application of Al Technologies in the Clinical Practice
- The graphic, schematic, and practical contents with which they are created, provide scientific and practical information on the disciplines that are essential for professional practice
- Practical exercises where self-assessment can be used to improve learning
- Its special emphasis on innovative methodologies
- Theoretical lessons, questions to the expert, debate forums on controversial topics, and individual reflection assignments
- Content that is accessible from any fixed or portable device with an Internet connection



You will develop a highly ethical awareness, which will allow you to stand out for your values during your clinical procedures"



From biomedical image analysis, to the integration of Artificial Intelligence in precision medicine, you will address a wide range of topics essential to modern medical care"

The program's teaching staff includes professionals from the sector who contribute their work experience to this program, as well as renowned specialists from leading societies and prestigious universities.

The multimedia content, developed with the latest educational technology, will provide the professional with situated and contextual learning, i.e., a simulated environment that will provide immersive education programmed to learn in real situations.

This program is designed around Problem-Based Learning, whereby the professional must try to solve the different professional practice situations that arise during the academic year For this purpose, the students will be assisted by an innovative interactive video system created by renowned and experienced experts.

You will delve into the use of neural networks in biomedical research, offering an updated view on the integration of AI in healthcare.

Take advantage of all the benefits of the Relearning methodology, which will allow you to organize your time and pace of study, adapting to your schedule.





tech 10 | Objectives



General Objectives

- Gain a comprehensive view of the transformation of Clinical Research through Artificial Intelligence, from its historical foundations to current applications
- Acquire practical skills in the use of Artificial Intelligence tools, platforms and techniques, from data analysis to the application of neural networks and predictive modeling
- Learn effective methods for integrating heterogeneous data into Clinical Research, including natural language processing and advanced data visualization
- Understand and apply genomic sequencing technologies, data analysis with AI and use of AI in biomedical imaging
- Acquire expertise in key areas such as personalization of therapies, precision medicine, Al-assisted diagnostics and clinical trial management
- Develop skills to address contemporary challenges in the biomedical field, including the efficient management of clinical trials and the application of AI in immunology
- Delve into ethical dilemmas, review legal considerations, explore the socioeconomic and future impact of AI in healthcare, and promote innovation and entrepreneurship in the field of clinical AI





Module 1. Al Methods and Tools for Clinical Research

- Gain a comprehensive view of the AI is transforming Clinical Research, from its historical foundations to current applications
- Implement advanced statistical methods and algorithms in clinical studies to optimize data analysis
- Design experiments with innovative approaches and perform comprehensive analysis of results in Clinical Research
- Apply natural language processing to improve scientific and clinical documentation in the Research context
- Effectively integrate heterogeneous data using state-of-the-art techniques to enhance interdisciplinary clinical research

Module 2. Practical Application of AI in Clinical Research

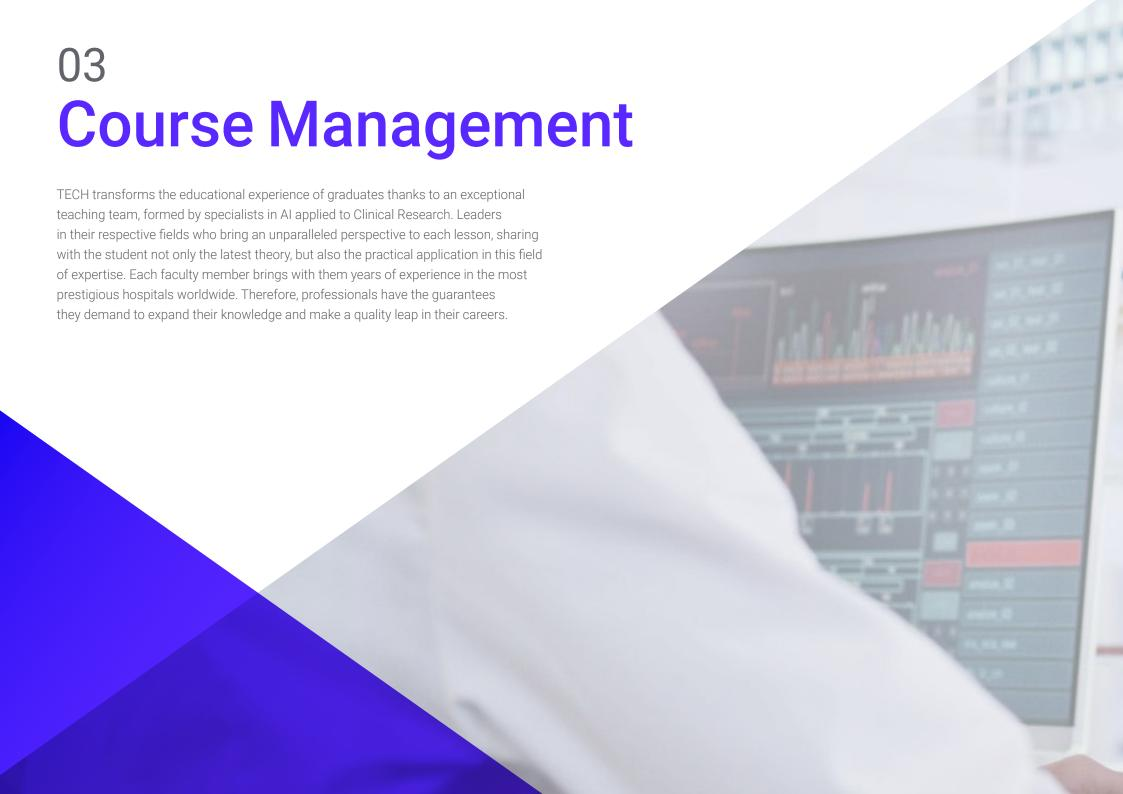
- Acquire expertise in key areas such as personalization of therapies, precision medicine, Al-assisted diagnostics, clinical trial management and vaccine development
- Incorporate robotics and automation in clinical laboratories to optimize processes and improve the quality of results
- Explore the impact of AI in microbiome, microbiology, wearables and remote monitoring in clinical studies
- Address contemporary challenges in the biomedical field, such as efficient management of clinical trials, development of Al-assisted treatments, and application of Al in immunology and immune response studies
- Innovate in Al-assisted diagnostics to improve early detection and diagnostic accuracy in clinical and biomedical research settings

Module 3. Ethical, Legal and Future Aspects of AI in Clinical Research

- Understand the ethical dilemmas that arise when applying AI in clinical research and review the relevant legal and regulatory considerations in the biomedical field
- Address specific challenges in the management of informed consent in AI studies
- Investigate how AI can influence equity and access to health care
- Analyze future perspectives on how AI will shape Clinical Research, exploring its role in the sustainability of biomedical research practices and identifying opportunities for innovation and entrepreneurship
- Comprehensively address the ethical, legal and socioeconomic aspects of Al-driven Clinical Research



You will be able to provide more accurate, efficient and tailored medical care to the particular needs of each patient"






tech 14 | Course Management

Management



Dr. Peralta Martín-Palomino, Arturo

- CEO and CTO at Prometeus Global Solutions
- CTO at Korporate Technologies
- CTO at AI Shephers GmbH
- Consultant and Strategic Business Advisor at Alliance Medical
- Director of Design and Development at DocPath
- PhD. in Psychology from the University of Castilla La Mancha
- PhD in Economics, Business and Finance from the Camilo José Cela University
- PhD in Psychology from University of Castilla La Mancha
- Máster in Executive MBA por la Universidad Isabel I
- Master's Degree in Sales and Marketing Management, Isabel I University
- Expert Master's Degree in Big Data by Hadoop Training
- Master's Degree in Advanced Information Technologies from the University of Castilla la Mancha
- Member of: SMILE Research Group



Mr. Popescu Radu, Daniel Vasile

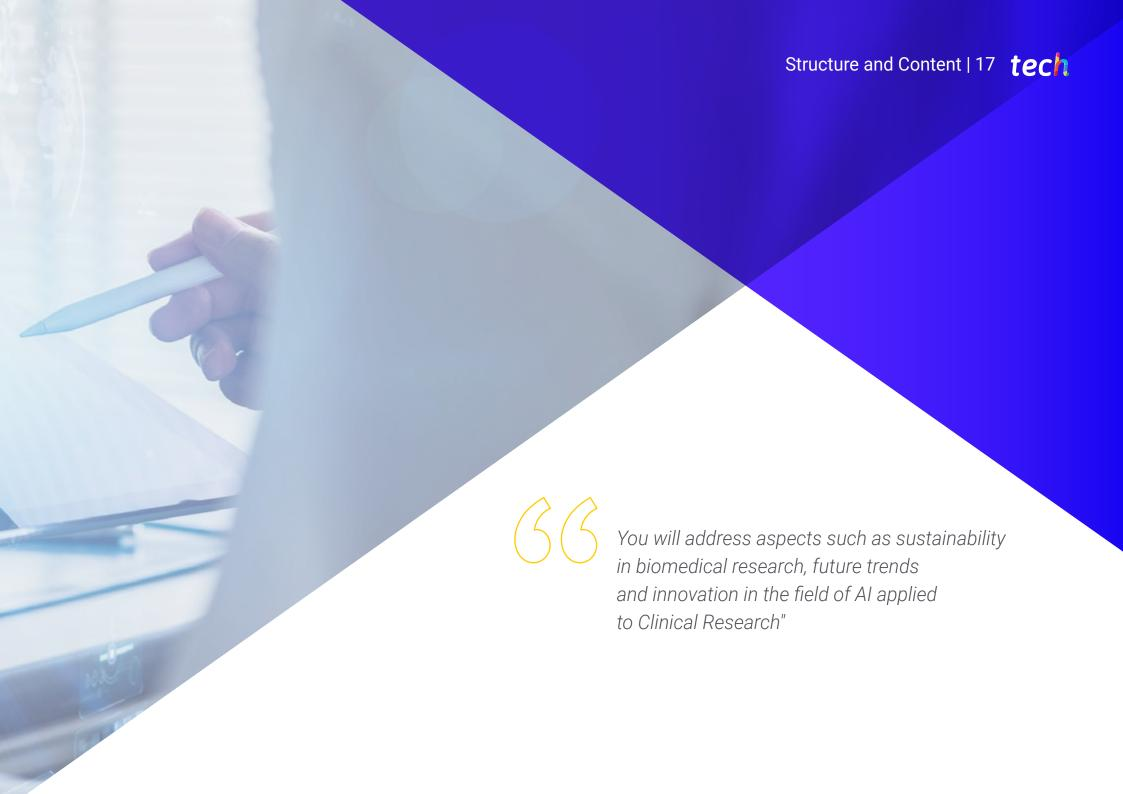
- Pharmacology, Nutrition and Diet Specialist
- Freelance Producer of Didactic and Scientific Contents
- Nutritionist and Community Dietitian
- Community Pharmacist
- Researcher
- Master's Degree in Nutrition and Health at the Universidad Oberta de Catalunya
- Master's Degree in Psychopharmacology, University of Valencia
- Pharmacist by the Complutense University of Madrid
- Nutritionist-Dietician by the European University Miguel de Cervantes

Professors

Dr. Carrasco González, Ramón Alberto

- Computer Science and Artificial Intelligence Specialist
- Researcher
- Head of Business Intelligence (Marketing) at Caja General de Ahorros de Granada and Banco Mare Nostrum
- Head of Information Systems (Data Warehousing and Business
- Intelligence) at Caja General de Ahorros de Granada and Banco Mare Nostrum
- PhD in Artificial Intelligence, University of Granada
- Computer Engineer from the University of Granada





tech 18 | Structure and Content

Module 1. Al Methods and Tools for Clinical Research

- 1.1. Al Technologies and Tools in Clinical Research
 - 1.1.1. Use of Machine Learning to Identify Patterns in Clinical Data
 - 1.1.2. Development of Predictive Algorithms for Clinical Trials
 - 1.1.3. Implementation of AI Systems for Improved Patient Recruitment
 - 1.1.4. Implementation of AI Systems for the Real-Time Analysis of groups Data
- 1.2. Statistical Methods and Algorithms in Clinical Trials
 - 1.2.1. Application of Advanced Statistical Techniques for the Analysis of Clinical Data
 - 1.2.2. Use of Algorithms for the Validation and Verification of Trial Results
 - 1.2.3. Implementation of Regression and Classification Models in Clinical Studies
 - 1.2.4. Analysis of Large Data Sets Using Computational Statistical Methods
- 1.3. Design of Experiments and Analysis of Results
 - 1.3.1. Strategies for Efficient Clinical Trial Design Using Al
 - 1.3.2. Al Techniques for Analysis and Interpretation of Experimental Data
 - 1.3.3. Optimization of Research Protocols Using Al Simulations
 - 1.3.4. Evaluation of the Efficacy and Safety of Treatments Using Al Models
- 1.4. Interpretation of Medical Images Using AI in Research
 - 1.4.1. Development of AI systems for the Automatic Detection of Pathologies in Images
 - 1.4.2. Use of Deep Learning for Classification and Segmentation in Medical Imaging
 - 1.4.3. Al Tools for Improving Accuracy in Diagnostic Image
 - 1.4.4. Analysis of Radiological and Magnetic Resonance Imaging using Al
- 1.5. Clinical Analysis and Biomedical Data Analysis
 - 1.5.1. Al in Genomic and Proteomic Data Processing and Analysis
 - 1.5.2. Tools for the Integrated Analysis of Clinical and Biomedical Data
 - 1.5.3. Use of AI for Identifying Biomarkers in Clinical Research
 - 1.5.4. Predictive Analytics of Clinical Outcomes Based on Biomedical Data
- 1.6. Advanced Data Visualization in Clinical Research
 - 1.6.1. Development of Interactive Visualization Tools for Clinical Data
 - 1.6.2. Use of AI in the Creation of Graphical Representations of Complex Data
 - 1.6.3. Visualization Techniques for the Easy Interpretation of Research Results
 - 1.6.4. Augmented and Virtual Reality Tools for the Visualization of Biomedical Data

- 1.7. Natural Language Processing in Scientific and Clinical Documentation
 - 1.7.1. Application of NLP for the Analysis of Scientific Literature and Clinical Records
 - 1.7.2. Al Tools for the Extraction of Relevant Information from Medical Texts
 - 1.7.3. Al Systems for Summarizing and Categorizing Scientific Publications
 - 1.7.4. Use of NLP in Identifying Trends and Patterns in Clinical Documentation
- 1.8. Heterogeneous Data Processing in Clinical Research
 - 1.8.1. Al Techniques for Integrating and Analyzing Data from Diverse Clinical Sources
 - 1.8.2. Tools for the Management of Unstructured Clinical Data
 - 1.8.3. Al Systems for Clinical and Demographic Data Correlation
 - 1.8.4. Analysis of Multidimensional Data to Obtain Clinical *Insights*
- 1.9. Applications of Neural Networks in Biomedical Research
 - 1.9.1. Use of Neural Networks for Disease Modeling and Treatment Prediction
 - 1.9.2. Implementation of Neural Networks in the Classification of Genetic Diseases
 - 1.9.3. Development of Diagnostic Systems Based on Neural Networks
 - 1.9.4. Application of Neural Networks in the Personalization of Medical Treatments
- 1.10. Predictive Modeling and its Impact on Clinical Research
 - 1.10.1. Development of Predictive Models for the Anticipation of Clinical Outcomes
 - 1.10.2. Use of AI in the Prediction of Side Effects and Adverse Reactions
 - 1.10.3. Implementation of Predictive Models in Clinical Trial Optimization
 - 1.10.4. Risk Analysis of Medical Treatments Using Predictive Modeling

Module 2. Practical Application of AI in Clinical Research

- 2.1. Genomic Sequencing Technologies and Data Analysis with Al
 - 2.1.1. Use of Al for Rapid and Accurate Analysis of Genetic Sequences
 - 2.1.2. Implementation of Automatic Learning Algorithms in the Interpretation of Genomic Data
 - 2.1.3. Al Tools to Identify Genetic Variants and Mutations
 - 2.1.4. Application of Al in Genomic Correlation with Diseases and Traits

Structure and Content | 19 tech

- 2.2. Al in Biomedical Image Analysis
 - 2.2.1. Development of Al Systems for the Detection of Anomalies in Medical Imaging
 - 2.2.2. Use of Deep Learning in the interpretation of X-rays, MRI and CT scans
 - 2.2.3. Al Tools for Improving Accuracy in Diagnostic Imaging
 - 2.2.4. Implementation of AI in the Classification and Segmentation of Biomedical Images
- 2.3. Robotics and Automation in Clinical Laboratories
 - 2.3.1. Use of Robots for the Automation of Tests and Processes in Laboratories
 - 2.3.2. Implementation of Automated Systems for the Management of Biological Samples
 - 2.3.3. Development of Robotic Technologies to Improve Efficiency and Accuracy in Clinical Analyses
 - 2.3.4. Application of AI in the Optimization of Laboratory Workflows
- 2.4. Al in the Personalization of Therapies and Precision Medicine
 - 2.4.1. Development of Al Models for the Personalization of Medical Treatments
 - 2.4.2. Use of Predictive Algorithms in the Selection of Therapies Based on Genetic Profiles
 - 2.4.3. Al Tools in Dose Adaptation and Drug Combinations
 - 2.4.4. Application of Al in the Identification of Effective Treatments for Specific Groups
- 2.5. Innovations in Al-assisted Diagnosis
 - 2.5.1. Implementation of AI Systems for Rapid and Accurate Diagnostics
 - 2.5.2. Use of AI in Early Disease Identification through Data Analysis
 - 2.5.3. Development of Al Tools for Clinical Test Interpretation
 - 2.5.4. Application of Al in Combining Clinical and Biomedical Data for Comprehensive Diagnostics
- 2.6. Applications of AI in Microbiome and Microbiology Studies
 - 2.6.1. Use of AI in the Analysis and Mapping of the Human Microbiome
 - 2.6.2. Implementation of Algorithms to Study the Relationship Between the Microbiome and Disease
 - 2.6.3. Al Tools in the Identification of Patterns in Microbiological Studies
 - 2.6.4. Application of Al in Microbiome-based Therapeutics Research

- 2.7. Wearables and Remote Monitoring in Clinical Studies
 - 2.7.1. Development of Wearable Devices with AI for Continuous Health Monitoring
 - 2.7.2. Use of Al in the Interpretation of Data Collected by Wearable Devices
 - 2.7.3. Implementation of Remote Monitoring Systems in Clinical Trials
 - 2.7.4. Application of AI in the Prediction of Clinical Events through Wearable Data
- 2.8. Al in Clinical Trial Management
 - 2.8.1. Use of Al Systems to Optimize Clinical Trials Management
 - 2.8.2. Implementation of AI in Participant Selection and Follow-Up
 - 2.8.3. Al Tools for the Analysis of Clinical Trial Data and Results
 - 2.8.4. Application of AI in Improving Trial Efficiency and Reducing Trial Costs
- 2.9. Al-assisted Development of Vaccines and Treatments
 - 2.9.1. Use of AI in Accelerating Vaccine Development
 - 2.9.2. Implementation of Predictive Models in the Identification of Potential Treatments
 - 2.9.3. Al Tools for Simulating Vaccine and Drug Responses
 - 2.9.4. Application of AI in the Personalization of Vaccines and Therapies
- 2.10. Al Applications in Immunology and Immune Response Studies
 - 2.10.1. Development of Al Models for Understanding Immunological Mechanisms
 - 2.10.2. Use of AI in the Identification of Patterns in Immune Responses
 - 2.10.3. Implementation of AI in the Investigation of Autoimmune Disorders
 - 2.10.4. Application of Al in the Design of Personalized Immunotherapies

Module 3. Ethical, Legal and Future Aspects of Al in Clinical Research

- 3.1. Ethics in the Application of AI in Clinical Research
 - 3.1.1. Ethical Analysis of Al-assisted Decision Making in Clinical Research Settings
 - 3.1.2. Ethics in the Use of Al Algorithms for Participant Selection in Clinical Studies
 - 3.1.3. Ethical Considerations in the Interpretation of Results Generated by Al Systems in Clinical Research

tech 20 | Structure and Content

- 3.2. Legal and Regulatory Considerations in Biomedical Al
 - 3.2.1. Analysis of Legal Regulations in the Development and Application of Al Technologies in the Biomedical Field
 - 3.2.2. Assessment of Compliance with Specific Regulations to Ensure the Safety and Efficacy of Al-based Solutions
 - 3.2.3. Addressing Emerging Regulatory Challenges Associated with the Use of Al in Biomedical Research
- 3.3. Informed Consent and Ethical Aspects in the Use of Clinical Data
 - 3.3.1. Developing Strategies to Ensure Effective Informed Consent in Projects Involving AI
 - 3.3.2. Ethics in the Collection and Use of Sensitive Clinical Data in the Context of Al-driven Research
 - 3.3.3. Addressing Ethical Issues Related to Ownership of and Access to Clinical Data in Research Projects
- 3.4. Al and Accountability in Clinical Research
 - 3.4.1. Assessing Ethical and Legal Liability in the Implementation of AI Systems in Clinical Research Protocols
 - 3.4.2. Development of Strategies to Address Potential Adverse Consequences of Al Implementation in Biomedical Research
 - 3.4.3. Ethical Considerations in the Active Involvement of AI in Clinical Research Decision Making
- 3.5. Impact of AI on Equity and Access to Health Care
 - 3.5.1. Evaluation of the Impact of Al Solutions on Equity in Clinical Trial Participation
 - 3.5.2. Developing Strategies to Improve Access to Al Technologies in Diverse Clinical Settings
 - 3.5.3. Ethics in the Distribution of Benefits and Risks Associated with the Application of Al in Health Care
- 3.6. Privacy and Data Protection in Research Projects
 - 3.6.1. Assurance of Privacy of Participants in Research Projects Involving the Use of Al
 - 3.6.2. Development of Policies and Practices for Data Protection in Biomedical Research
 - 3.6.3. Addressing Specific Privacy and Security Challenges in the Handling of Sensitive Data in the Clinical Environment



- 3.7. Al and Sustainability in Biomedical Research
 - 3.7.1. Assessing the Environmental Impact and Resources Associated with the Implementation of AI in Biomedical Research
 - 3.7.2. Development of Sustainable Practices in the Integration of Al Technologies in Clinical Research Projects
 - 3.7.3. Ethics in Resource Management and Sustainability in the Adoption of Al in Biomedical Research
- 3.8. Auditing and Explainability of Al Models in the Clinical Setting
 - 3.8.1. Development of Audit Protocols for Assessing the Reliability and Accuracy of Al Models in Clinical Research
 - 3.8.2. Ethics in the Explainability of Algorithms to Ensure Understanding of Decisions Made by Al Systems in Clinical Contexts
 - 3.8.3. Addressing Ethical Challenges in Interpreting Results of Al Models in Biomedical Research
- 3.9. Innovation and Entrepreneurship in the field of Clinical Al
 - 3.9.1. Ethics in Responsible Innovation When Developing Al Solutions for Clinical Applications
 - 3.9.2. Development of Ethical Business Strategies in the Field of Clinical Al
 - 3.9.3. Ethical Considerations in the Commercialization and Adoption of Al Solutions in the Clinical Sector
- 3.10. Ethical Considerations in International Clinical Research Collaboration
 - 3.10.1. Development of Ethical and Legal Agreements for International Collaboration in Al-driven Research Projects
 - 3.10.2. Ethics in Multi-Institution and Multi-Country Involvement in Clinical Research with AI Technologies
 - 3.10.3. Addressing Emerging Ethical Challenges Associated with Global Biomedical Research Collaborations



Enjoy 24-hour access to the most innovative educational material offered by this Postgraduate Diploma"





tech 24 | Methodology

Case Study to contextualize all content


Our program offers a revolutionary approach to developing skills and knowledge. Our goal is to strengthen skills in a changing, competitive, and highly demanding environment.



At TECH, you will experience a learning methodology that is shaking the foundations of traditional universities around the world"



You will have access to a learning system based on repetition, with natural and progressive teaching throughout the entire syllabus.



The student will learn to solve complex situations in real business environments through collaborative activities and real cases.

A learning method that is different and innovative

This TECH program is an intensive educational program, created from scratch, which presents the most demanding challenges and decisions in this field, both nationally and internationally. This methodology promotes personal and professional growth, representing a significant step towards success. The case method, a technique that lays the foundation for this content, ensures that the most current economic, social and professional reality is taken into account.



Our program prepares you to face new challenges in uncertain environments and achieve success in your career"

The case method has been the most widely used learning system among the world's leading Information Technology schools for as long as they have existed. The case method was developed in 1912 so that law students would not only learn the law based on theoretical content. It consisted of presenting students with real-life, complex situations for them to make informed decisions and value judgments on how to resolve them. In 1924, Harvard adopted it as a standard teaching method.

What should a professional do in a given situation? This is the question that you are presented with in the case method, an action-oriented learning method. Throughout the course, students will be presented with multiple real cases. They will have to combine all their knowledge and research, and argue and defend their ideas and decisions.



Relearning Methodology

TECH effectively combines the Case Study methodology with a 100% online learning system based on repetition, which combines different teaching elements in each lesson.

We enhance the Case Study with the best 100% online teaching method: Relearning.

In 2019, we obtained the best learning results of all online universities in the world.

At TECH you will learn using a cutting-edge methodology designed to train the executives of the future. This method, at the forefront of international teaching, is called Relearning.

Our university is the only one in the world authorized to employ this successful method. In 2019, we managed to improve our students' overall satisfaction levels (teaching quality, quality of materials, course structure, objectives...) based on the best online university indicators.



Methodology | 27 tech

In our program, learning is not a linear process, but rather a spiral (learn, unlearn, forget, and re-learn). Therefore, we combine each of these elements concentrically.

This methodology has trained more than 650,000 university graduates with unprecedented success in fields as diverse as biochemistry, genetics, surgery, international law, management skills, sports science, philosophy, law, engineering, journalism, history, and financial markets and instruments. All this in a highly demanding environment, where the students have a strong socio-economic profile and an average age of 43.5 years.

Relearning will allow you to learn with less effort and better performance, involving you more in your training, developing a critical mindset, defending arguments, and contrasting opinions: a direct equation for success.

From the latest scientific evidence in the field of neuroscience, not only do we know how to organize information, ideas, images and memories, but we know that the place and context where we have learned something is fundamental for us to be able to remember it and store it in the hippocampus, to retain it in our long-term memory.

In this way, and in what is called neurocognitive context-dependent e-learning, the different elements in our program are connected to the context where the individual carries out their professional activity.

This program offers the best educational material, prepared with professionals in mind:



Study Material

All teaching material is produced by the specialists who teach the course, specifically for the course, so that the teaching content is highly specific and precise.

These contents are then applied to the audiovisual format, to create the TECH online working method. All this, with the latest techniques that offer high quality pieces in each and every one of the materials that are made available to the student.



Classes

There is scientific evidence suggesting that observing third-party experts can be useful.

Learning from an Expert strengthens knowledge and memory, and generates confidence in future difficult decisions.



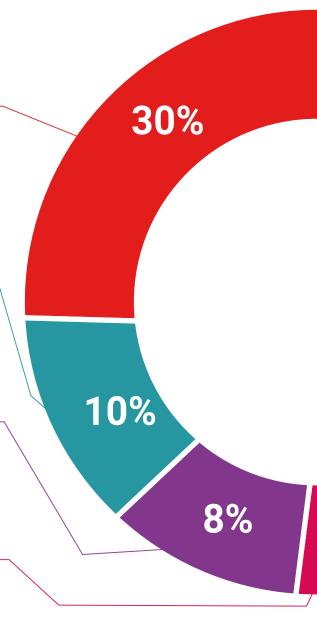
Practising Skills and Abilities

They will carry out activities to develop specific skills and abilities in each subject area. Exercises and activities to acquire and develop the skills and abilities that a specialist needs to develop in the context of the globalization that we are experiencing.



Additional Reading

Recent articles, consensus documents and international guidelines, among others. In TECH's virtual library, students will have access to everything they need to complete their course.





Students will complete a selection of the best case studies chosen specifically for this program. Cases that are presented, analyzed, and supervised by the best specialists in the world.



Interactive Summaries

The TECH team presents the contents attractively and dynamically in multimedia lessons that include audio, videos, images, diagrams, and concept maps in order to reinforce knowledge.

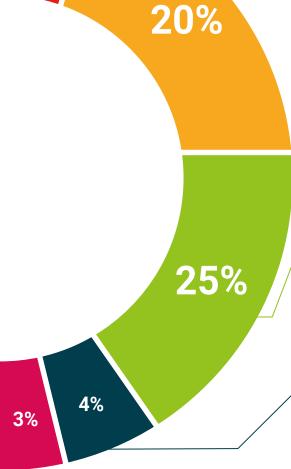


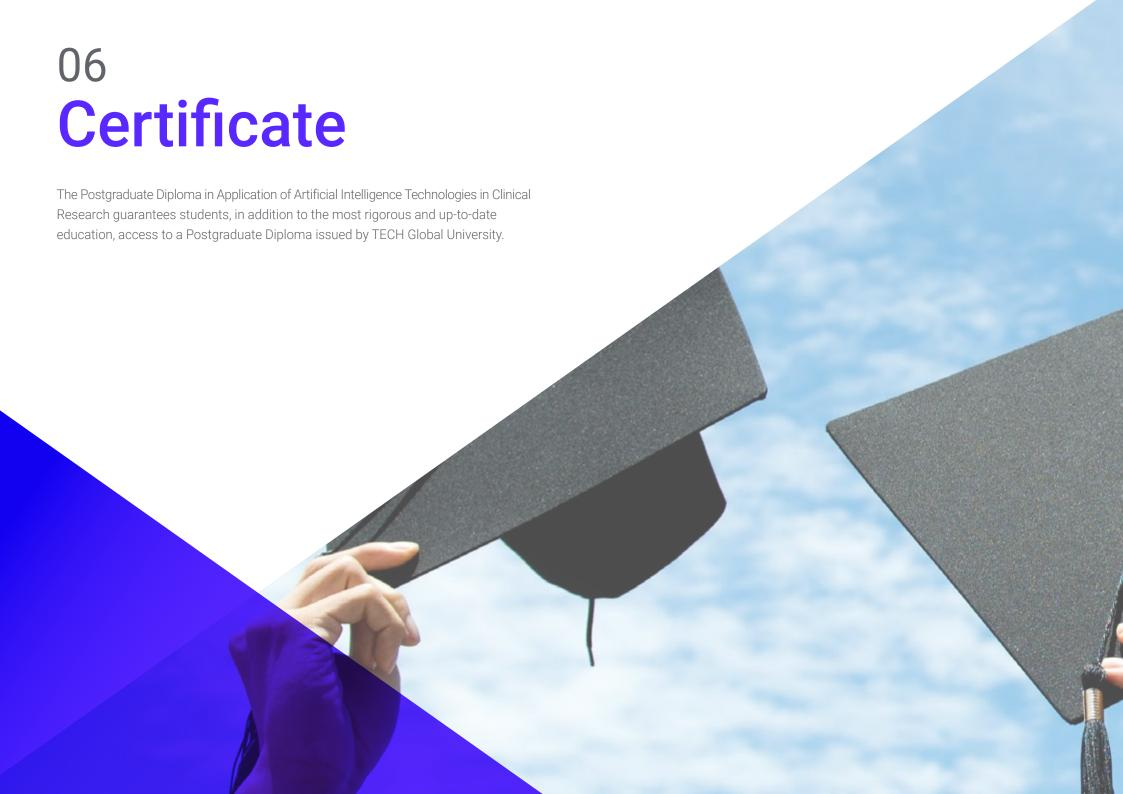
This exclusive educational system for presenting multimedia content was awarded by Microsoft as a "European Success Story".

Testing & Retesting

We periodically evaluate and re-evaluate students' knowledge throughout the program, through assessment and self-assessment activities and exercises, so that they can see how they are achieving their goals.









tech 32 | Certificate

This program will allow you to obtain your **Postgraduate Diploma in Application of Artificial Intelligence Technologies in Clinical Research** endorsed by **TECH Global University**, the world's largest online university.

TECH Global University is an official European University publicly recognized by the Government of Andorra (*official bulletin*). Andorra is part of the European Higher Education Area (EHEA) since 2003. The EHEA is an initiative promoted by the European Union that aims to organize the international training framework and harmonize the higher education systems of the member countries of this space. The project promotes common values, the implementation of collaborative tools and strengthening its quality assurance mechanisms to enhance collaboration and mobility among students, researchers and academics.

This **TECH Global University** title is a European program of continuing education and professional updating that guarantees the acquisition of competencies in its area of knowledge, providing a high curricular value to the student who completes the program.

Title: Postgraduate Diploma in Application of Artificial Intelligence Technologies in Clinical Research

Modality: online

Duration: 6 months

Accreditation: 18 ECTS



Postgraduate Diploma in Application of Artificial Intelligence Technologies in Clinical Research

This is a program of 450 hours of duration equivalent to 18 ECTS, with a start date of dd/mm/yyyy and an end date of dd/mm/yyyy.

TECH Global University is a university officially recognized by the Government of Andorra on the 31st of January of 2024, which belongs to the European Higher Education Area (EHEA).

In Andorra la Vella, on the 28th of February of 2024



hedin dence people
education intermediation fluitors
guarantee acateditation feature
institutions feature tech global
university

Postgraduate Diploma
Application of Artificial
Intelligence Technologies
in Clinical Research

- » Modality: online
- » Duration: 6 monthst
- » Certificate: TECH Global University
- » Credits: 18 ECTS
- » Schedule: at your own pace
- » Exams: online

